

## **Depressive Disorders**

#### Effective Date: February 13, 2020

## CONTRIBUTORS

Editor-in-Chief: Kurt T. Hegmann, MD, MPH, FACOEM, FACP

**Evidence-based Practice Workplace Mental Health Panel Co-Chairs:** 

Daniel Bruns, PsyD, FAPA Pam Warren, PhD

**Evidence-based Practice Workplace Mental Health Panel Members:** 

Tony Alleman, MD, MS, MPH Molly M. Brady, PsyD Garson M. Caruso, MD, MPH, FACOEM, FIAIME Gregory P. Couser, MD, MPH Brad K. Grunert, Ph.D. Harold E. Hoffman, MD, CCFP, FCRP, FRCPC Mark H. Hyman, MD, FACP, FIAIME Les Kertay, PhD, ABPP Steven Mandel, MD, FACOEM, FAAN, FAADEP Yusef Sayeed, MD, MPH, Meng, CPH, CMRO, CME, COHC, EIT, DABPM Joel S. Steinberg, MD

These panel members represent expertise in occupational medicine, addiction medicine, psychiatry, forensic psychiatry, psychology, clinical psychology, educational psychology, internal medicine, neurology, preventive medicine, family medicine, interventional pain, pain medicine, and undersea and hyperbaric medicine. As required for quality guidelines (Institute of Medicine's (IOM) Standards for Developing Trustworthy Clinical Practice Guidelines and Appraisal of Guidelines for Research and Evaluation (AGREE)), a detailed application process captured conflicts of interest. The above panel has none to declare relevant to this guideline.

#### Panel Consultant:

Donald C. Sinclair II, JD

#### **Methodology Committee Consultant:**

Nelson S. Haas, MD, MPH, MA, FACOEM

#### **Research Conducted By:**

Kurt T. Hegmann, MD, MPH, FACOEM, FACP Kristine Hegmann, MSPH, CIC Matthew S. Thiese, PhD, MSPH Emilee Eden, BS, MPH Jenna L. Praggastis, BS Harkomal Kaur, BS Michael L. Northrup, BS Skyler D. Walker, BS Chapman B. Cox Jenny Dang Melissa Gonzalez Weijun Yu, BM, BA, MS Vivian Nguyen Matthew Houston, BS Helena Tremblay

## **Table of Contents**

Summary of Recommendations	4
Introduction	6
Algorithms	13
Symptoms and Signs	15
History and Psychological/Psychiatric Examination	18
Diagnostic Criteria	19
Screening and Testing Recommendations	23
Treatment Recommendations	35
Education	35
Activity Modification and Exercise	37
Behavioral and Psychological Interventions	46
Medications	66
Alternative Therapies	91
Neuromodulation Therapies	97
Injection Therapies	104
Allied Health Interventions	105
Insomnia Treatment Related to Depressive Disorders	111
Appendix: PICO Questions	114
References	120

#### **Summary of Recommendations**

The following summary table contains recommendations for evaluating and managing Depressive Disorders from the Evidence-based Workplace Mental Health Panel. These recommendations are based on critically appraised higher quality research evidence or, when such evidence was unavailable or inconsistent, on expert consensus as required in <u>ACOEM's</u> <u>Methodology</u>.<sup>1</sup> Recommendations are made under the following categories:

- Strongly Recommended, "A" Level
- Moderately Recommended, "B" Level
- Recommended, "C" Level
- Insufficient Recommended (Consensus-based), "I" Level
- Insufficient No Recommendation (Consensus-based), "I" Level
- Insufficient Not Recommended (Consensus-based), "I" Level
- Not Recommended, "C" Level
- Moderately Not Recommended, "B" Level
- Strongly Not Recommended, "A" Level

Depressive Disorders Screening Tools	Strongly Recommended, Evidence (A)
Psychometric Testing	Moderately Recommended, Evidence (B)
Pharmacogenomics Testing	Recommended, Evidence (C)
Education	Recommended, Evidence (C)
Exercise	Recommended, Evidence (C)
Yoga	Recommended, Insufficient Evidence (I)
Tai Chi	Recommended, Insufficient Evidence (I)
Qi Gong	No Recommendation, Insufficient Evidence (I)
Weight Loss	Moderately Recommended, Evidence (B)
Dieting	No Recommendation, Insufficient Evidence (I)
Cognitive Behavioral Therapy	Moderately Recommended, Evidence (B)
Computer-Assisted Cognitive Therapy	Moderately Recommended, Evidence (B)
Acceptance and Commitment Therapy or Interpersonal Therapy	Moderately Recommended, Evidence (B)
Combined Use of CBT and an Antidepressant	Moderately Recommended, Evidence (B)
Bibliotherapy/Cognitive Bibliotherapy	Recommended, Insufficient Evidence (I)
Short-Term Psychosocial Psychotherapy	Moderately Recommended, Evidence (B)
Problem-Solving Therapy	No Recommendation, Insufficient Evidence (I)
Peer Support	No Recommendation, Insufficient Evidence (I)

<sup>&</sup>lt;sup>1</sup> Guidance was developed with sufficient detail to facilitate assessment of compliance (Institute of Medicine [IOM]) and auditing/monitoring (Appraisal of Guidelines for Research and Evaluation [AGREE]) (1, 2). Alternative options to manage conditions are provided when comparative trials are available. (3-11) All AGREE (12), IOM (13), AMSTAR (14) and GRADE (2) criteria were adhered to (see <u>ACOEM's Methodology</u>). In accordance with the IOM's Trustworthy Guidelines, this guideline underwent external peer review and detailed records of the peer review processes are kept, including responses to external peer reviewers (2).

Psychosocial Adjunctive Methods	No Recommendation, Insufficient Evidence (I)
Suicide Prevention	Recommended, Insufficient Evidence (I)
Mind-Body Interventions	No Recommendation, Insufficient Evidence (I)
Mindfulness Therapy	Recommended, Insufficient Evidence (I)
Disease Management Programs	No Recommendation, Insufficient Evidence (I)
Emotional Freedom Therapy	No Recommendation, Insufficient Evidence (I)
Anti-Depressants	Moderately Recommended, Evidence (B)
Antipsychotics	Recommended, Evidence (C)
Symbyax (Olanzapine/Fluoxetine Combination)	Recommended, Evidence (C)
Nitrous Oxide	No Recommendation, Insufficient Evidence (I)
Ketamine	No Recommendation, Insufficient Evidence (I)
Esketamine	No Recommendation, Insufficient Evidence (I)
Anti-inflammatory Agents	Not Recommended, Insufficient Evidence (I)
Tumor Necrosis Factor Inhibitors	No Recommendation, Insufficient Evidence (I)
Cumin	No Recommendation, Insufficient Evidence (I)
St. John's Wort (Hypericum Perforatum)	No Recommendation, Insufficient Evidence (I)
Omega-3 Fatty Acids	No Recommendation, Insufficient Evidence (I)
Vitamin D	Not Recommended, Evidence (C)
B Vitamins	No Recommendation, Insufficient Evidence (I)
Cyanocobalamin (Vitamin B-12) Injections	No Recommendation, Insufficient Evidence (I)
Marijuana, Cannabis, Cannabinoids, and Cannabidiol	Not Recommended, Insufficient Evidence (I)
Transcranial Magnetic Stimulation and Repetitive Transcranial Magnetic Stimulation (rTMS)	Recommended, Evidence (C)
Deep Brain Stimulation	No Recommendation, Insufficient Evidence (I)
Vagal Nerve Stimulation	No Recommendation, Insufficient Evidence (I)
Electroconvulsive Therapy	Moderately Recommended, Evidence (B)
Low-Field Magnetic Stimulation	Moderately Recommended, Evidence (B)
Botulinum Toxin Injections	No Recommendation, Insufficient Evidence (I)
Acupuncture	No Recommendation, Insufficient Evidence (I)
Massage	No Recommendation, Insufficient Evidence (I)
Aromatherapy	No Recommendation, Insufficient Evidence (I)
Light Therapy	Recommended, Evidence (C)
Music Therapy	No Recommendation, Insufficient Evidence (I)
Acupuncture for Insomnia Treatment Related to Depressive Disorders	No Recommendation, Insufficient Evidence (I)
Cognitive Behavioral Therapy for Insomnia Treatment Related to Depressive Disorders	Moderately Recommended, Evidence (B)
Medications (other than benzodiazepines) for Insomnia Treatment Related to Depressive Disorders	Recommended, Evidence (C)

#### **Related Terms**

The language used in reporting studies related to the generic topic of "depression" can be vague, inconsistent, and confusing. The term *depression* is often used interchangeably with what would more precisely be termed *depressive disorder(s)*, *depressive symptoms*, or *depressed mood*. *Depression* is also used as a substitute for *major depressive disorder* or one of the other unipolar mood disorders with specific diagnostic criteria. Complicating matters further, there are terminology and criteria differences between the DSM, ICD-10, and ICD-11 nomenclatures. Frequently, studies are unclear about the definitions used, and the study selection criteria. In review articles, studies that define "depression" as a PHQ-9 score above a cutoff are sometimes combined with studies that use more specific criteria, such as a formal diagnostic interview and formal criteria.

- Depression
- Major Depressive Disorder
- Clinical Depression
- Depressive episode
- Dysthymia
- Psychotic Depression
- Seasonal Affective Disorder
- Situational Depression
- Adjustment Disorder
- Adjustment Disorder with Depression
- Depressed Mood
- Persistent Depressive Disorder
- Recurrent Depressive Disorder
- Depressive Episode

#### Introduction

Major depressive disorder (MDD) is the most common form of mental illness in developed countries. MDD affects approximately 11 million Americans per year [15]. The cumulative prevalence of major depressive disorder has been estimated at 16.6%, with a lifetime cumulative risk of 23.2% [17]. The median age of onset is reportedly 32 years for major depressive disorder [17]. The lifetime cumulative prevalence of persistent depressive disorder (formerly dysthymic disorder; dysthymia) has been estimated at 3.4% [17]. In 2010, the estimated prevalence of major depression among US workers was 7.6% [18]. The prevalence of depression varies somewhat between industries, with a 16.2% prevalence estimated among public transportation workers, 14.6% among social workers, and 13.3% among administration workers [19].

Depression has been associated with a 25% increased risk of occupational injury [20] and other injuries [21], and may be due to such factors as inattention and sleep deprivation. Work injuries have been associated with a subsequent risk of depression [22]. Depression and depressive

symptoms have also been shown to be risk factors for low back pain [23-29], neck pain [30-37], ischemic heart disease [38, 39], stroke [40], hip fracture [41], Alzheimer disease [42, 43], Parkinson disease [44], excessive daytime sleepiness [45], and carpal tunnel syndrome [46]. (See the <u>Introduction to the Workplace Mental Health guideline</u>.) Depression has also been weakly associated with chemical dependency [47-49]. Depression and low occupational grade are synergistic risks for cardiac events among French workers [50]. High depressive symptoms reportedly increase the risk of pre-diabetic patients becoming diabetic [51]. Depression and depressive symptoms reportedly increase risk of mortality [39, 52-54], including among those with cardiac disease [55], stroke [56], and chronic obstructive pulmonary disease [57].

Numerous prospective cohort studies have found that depression and depressive symptoms develop among those with varying chronic diseases, including rheumatoid arthritis [58], multiple sclerosis [59], lung cancer [60], uterine cancer [61], sleep apnea [62], myocardial infarction [63], and insomnia [64]. Evidence also suggests low physical activity is associated with later risk of poor mental health, including depression [65, 66]. Perceptions of adverse workplace psychosocial factors [67] and social relationships [68] have been consistently found to predict an increased risk of depression.

Few occupational prospective cohort studies have analyzed the subsequent risk of depressive disorders and MDD. There are no studies with objective measures of exposure (e.g., numbers of coworkers, shift length). Other methodological challenges are common. One study reported 2.19-fold risk of MDD with repeated job strain, but did not assess MDD at baseline; the authors also reported a 1.61-fold risk of MDD with low work social support [69]. There are many retrospective studies with reported associated factors, including job strain or stress [16, 70-73]. Yet, some studies also show no increased risk from either job control or job strain [74]. There are numerous factors that have been associated with depressive disorders, MDD, and/or depressive symptoms, including: age [75], female sex [16, 75-77], short and/or long durations of sleep [64, 75, 77], alcohol [70, 75], passive and current smoking [78, 79], rheumatoid arthritis [58], hypertension [80], chronic disease [79], backaches, headaches, eye strain, respiratory difficulties, cardiovascular disease [81], poor health [82], number of offspring [83], low birth weight [84], professional work [75], unemployment or part-time work status [75, 81], technicalrelated careers [75], over 8 hours of work per day compared to working less than 8 hours [75], working 68 hours per week compared to the traditional 40 hours per week [85], sexual harassment [81], white collar jobs [81], blue collar jobs [82], perfectionism [86], low selfefficacy [86, 87], low job status [88], physically uncomfortable or dangerous occupations [88], low social support at work [81], dissatisfaction at work [71], and overtime [89]. Several of the above purported associated factors conflict.

The relationship between MDD, depressive symptoms and medical conditions is extraordinarily complex, as there are numerous studies showing depressive symptoms and depression causes diseases, injuries and disorders. Still, there are many other studies showing reverse relationships, sometimes for the same disorder.

Job strain has been reported to be a risk for subsequent depression in a meta-analysis with a combined risk estimate of 27% increased risk [90]. However, after excluding those with depressive symptoms at baseline, there was no statistically significant increased risk of depression among these 84,090 individuals. There was a lack of association between job strain and depression among those with low socioeconomic status, but elevated in those with moderate or high status.

Prospective cohort data conflict regarding whether effort-reward imbalance is a risk for depression as evidence includes an inability to predict antidepressant treatment [91], while other studies report this as a risk for depression [92-94]. Involuntary exit from work is a reported risk for depression [95]. Low satisfaction with work climate was a statistically negative risk for depressive disorders among Danish public service employees [96]. Economic and job instability was a risk for depressive symptoms in some studies [94, 97]. However, there was no increased risk of depression from business mergers and acquisitions [70] and depressive symptoms were reportedly related to mental disorders rather than work conditions in another study [98].

Multiple personality factors are reported risk for depressive symptoms in a meta-analysis [99], including low extraversion, high neuroticism, and low conscientiousness. Low self-efficacy is a risk for subsequent development of depression in Japanese workers [87]. The relationship between workplace social capital and subsequent risk of depression is U-shaped among a cohort of Japanese workers [100]. A study of Danish workers found elevated subsequent risks of depression from low procedural or relational justice [93].

Depression is associated with a 25% increased risk of occupational injury [20, 21]. Work injury has been associated with subsequent risk of depression [22]. Depression has been associated with disability [101-103] but not in another large cohort study [104].

Working over 60 hours per week was a risk for depressive disorder in a group of Japanese workers [89], working 11+ hours a day was a risk in another British cohort [105], and females working more than 55 hours a week was a risk in another [106].

#### The Nature of Depression

Although depression is among the most common of all mental health disorders, the nature of depression remains controversial and difficult to define. Depression is thought to occur in a number of subtypes, which includes major depressive disorder, persistent depressive disorder, adjustment disorder with depression, bipolar depression, seasonal affective disorder, premenstrual dysphoric disorder, bereavement, grieving, etc. Further complicating our understanding of depression is that studies related to the topic of "depression" may not define the manner in which this term is being used. The term *depression* is often used interchangeably with what would more precisely be termed *depressive disorder(s), depressive symptoms, or depressed mood. Depression* is also used as a substitute for *major depressive disorder* or one of the other unipolar mood disorders with specific diagnostic criteria. Complicating matters further, there are terminology and criteria differences between the DSM-IV [107], DSM 5

[108], ICD-10, and ICD-11 nomenclatures. In review articles, studies that define "depression" as a PHQ-9 score above a cutoff are sometimes combined with studies that use more specific criteria, such as a formal diagnostic interview and formal criteria.

While the clinical presentations of these depressive subtypes are similar, their etiologies may differ. Similarly, the treatments for depression are highly divergent, and yet a number of these diverse treatments have been shown to be effective. Consequently, numerous subtypes of depression have been defined [108-110], and the etiology of depression has been attributed to a number of underlying mechanisms [111-119].

#### The Monoamine Hypothesis: Depression as Disease

Psychiatric/pharmaceutical treatment of depression, including major depressive disorder, is conceptually founded on the monoamine hypothesis (sometimes referred to as the "chemical imbalance" theory). The monoamine hypothesis states that depression is a disease state that is theorized to be caused by a deficiency of monoamine neurotransmitters (i.e., serotonin, norepinephrine and dopamine) in the synaptic clefts. The concentration of monoamine neurotransmitters in the synapse is theorized to regulate the transmission of signals [120-123]. A deficiency of these neurotransmitters is theorized to disrupt CNS functioning and cause depression.

The monoamine hypothesis has been quite productive with regard to the development of medications for depression, as most pharmaceutical treatments for depression are based on this hypothesis [124-128]. In order to correct these imbalances in neurotransmitter concentrations, most of these pharmaceuticals are theorized to block the reabsorption of neurotransmitters in the synapse, thus causing an increase in the synaptic concentration(s), which stimulates neurotransmission.

The major classes of antidepressants include selective serotonin reuptake inhibitors (SSRIs), serotonin-norepinephrine reuptake inhibitors (SNRI), tricyclic antidepressants (TCAs), and monoamine oxidase inhibitors (MAOIs). SSRIs and SNRIs block the synaptic reuptake of serotonin, norepinephrine, and other neurotransmitters [129-136]. TCAs and MAOIs are older antidepressants, but they are effective and continue to be prescribed. TCAs also block the reuptake of serotonin, as well as epinephrine [129, 131, 137, 138]. MAOIs block the metabolic activities of the monoamine oxidase enzyme that metabolizes serotonin, resulting in higher levels of serotonin, as well as epinephrine and dopamine [131, 139-141]. MAOIs have somewhat limited use due to adverse effects and the requirements for dietary restrictions to prevent high blood pressure and hypertensive crises.

Although the monoamine hypothesis has been successful in the development of effective treatments for depression, it also has considerable demonstrable inconsistencies. That is, while antidepressant medications rapidly increase the levels of neurotransmitters in the synaptic cleft, the therapeutic benefits of these medications typically take 2-4 weeks to appear. As this delay contradicts a central prediction of the theory, the mechanism of action of these medications remains unknown [142]. More recent versions of the monoamine theory have

hypothesized that depression is not due to synaptic concentrations of monoamines, but rather due to dysfunction of glial cells, which produce monoamines [143, 144].

Beyond monoamine theories, several alternative disease mechanisms have been hypothesized for major depression. These include theories that depression may also be caused by a brain injury or disease that results in atrophy of specific brain structures (e.g., dementia) or by toxicological syndromes [145]. There also is a growing body of research suggesting a genetic linkage to depression [146, 147], as well as nascent evidence associating inflammation with depression [148]. Several classes of anti-inflammatory medications have been trialed for the treatment of depression [149]. These medications include non-steroidal anti-inflammatory medications, omega-3 polyunsaturated fatty acids, N-acetylcycsteine, pioglitazone, and tumor necrosis factor alpha inhibitors, such as infliximab [149, 150]. Overall, depression as a disease state may involve dysregulation of neurotransmitters, the sympathetic nervous system, inflammatory processes, genetic factors, and environmental stress [151].

#### **Cognitive Theory: Depression and Dysfunctional Thinking**

A second influential theory of depression is cognitive theory. Cognitive theory holds that emotional and behavioral problems are due to incorrect or maladaptive ways of thinking and distorted perceptions of oneself, others, and environmental circumstances [152]. In marked contrast to the monoamine hypothesis, which describes the origins of depression in biological terms, cognitive theory holds that depression has its origins in thought. Despite its differences from the monoamine hypothesis, cognitive theory has also been quite successful in generating effective treatments for depression.

Cognitive theory hypothesizes that behavior is guided by cognition, and that many cognitive processes, once learned, become habitual or "automatic." In some cases, these cognitions are accurate and enable the individual to accurately perceive and effectively cope with the environment. In other cases, however, an individual's cognitive processes may involve biased information processing, produce distorted perceptions, and lead to dysfunctional behavior and depression [112]. Studies have associated depression with helpless and pessimistic cognitions [153-155]. For example, one study found that patients who are prone to helpless thinking were far more likely to become depressed following a surgical intervention [156].

As cognitions often occur as in a rapid and automatic manner, the individual may not be explicitly aware of cognitions or the distorted perceptions created by these thoughts. Cognitive behavioral therapy (CBT) is the process of examining these cognitions and replacing those that are distorted or dysfunctional (e.g., catastrophizing [157-161] or kinesiophobia [162-164]) with cognitions that are accurate and more functional [111, 165]. Cognitive behavioral therapy could thus be said to involve something akin to the scientific method. In essence, the patient is taught to identify automatic cognitions, test the accuracy with which these hypothesized beliefs portray reality, and determine the degree to which they enable effective coping. The objective of cognitive therapy is to identify any faulty cognitions and replace them with more adaptive ones. A weakness of CBT is that, because it typically involves a process of journaling about thoughts and feelings, it is in essence "thinking about how you think." Many such protocols require at least an average level of literacy. Recently, however, low-literacy versions of CBT have been developed [166].

Theories of CBT have attempted to reconcile it with biological models. The diathesis-stress model has been applied to depression, and it has been hypothesized that adverse childhood experiences may create a vulnerability to depression in adulthood. Later in life, if a vulnerable individual copes with environmental stressors using dysfunctional beliefs and maladaptive coping strategies, depression may result [167, 168]. Consistent with this hypothesis, studies have suggested that the effectiveness of cognitive therapy for depression could be associated with reduced activation of the amygdala and hippocampal regions of the brain [167], and that CBT treatment for depression may promote positive changes in brain functioning in the anterior cingulate cortex, the posterior cingulate, and the prefrontal cortex [169].

An emerging cognitive theory of depression is based on the effect of a specific cognitive deficit called "theory of mind" [170]. Theory of mind refers to a uniquely human ability to reason from someone else's perspective (e.g., when John says, "I know what Mary is thinking," he is theorizing about her mental processes). Theory of mind research originated in the study of persons with autism and schizophrenia, who appear to lack the capacity to reason from another person's perspective. More recently, a meta-analysis examined theory of mind ability in nonautistic subjects who were either suffering from depression or were healthy controls. This study concluded that theory of mind impairment was significantly related to severity of depressive symptoms [171]. It is believed that this deficit profoundly degrades a person's ability to function in the social environment. Some studies have found that cognitive therapies addressing theory of mind impairment may be effective for treating depression [172], and some studies have found that theory of mind impairment appeared reduced by transcranial magnetic stimulation [173-175].

#### **Evolutionary Models of Depression**

A weakness of research on psychological/psychiatric science is that there are no definitive biological tests for mental health disorders [176]. Instead, these conditions are defined by behavioral taxonomies in the DSM/ICD; from one version to the next, definitions of these disorders may be created, changed, or disappear altogether. It has been stated that in order for psychology/psychiatry to achieve the status of a "hard science," it must establish a foundation in which the definitions of conditions originate in biology, genomics, and brain circuits, and which are then reconciled with behavior and self-reports [177]. A hard science approach may require embracing the standard theory of biology, which is evolutionary theory.

From the evolutionary perspective, all traits or characteristics of a species exist because they have promoted survival [178-185]. In general, emotion can be defined as "a complex reaction pattern, involving experiential, behavioral, and physiological elements, by which the individual attempts to deal with a personally significant matter or event" [152]. Emotions are believed to be superordinate mechanisms that regulate mental and bodily functions in a manner that helps the individual adapt to environmental stressors [180, 186]. For example, the emotions of anxiety and fear play an important role in the threat assessment system [187]; along with anger, they comprise the fight-or-flight response long known to play a crucial role in self-preservation [188]. Similarly, trauma may precipitate PTSD, a condition that is also believed to

have survival value [189]. In contrast to fear, anxiety, and anger, the value of depression is less certain from an evolutionary perspective.

Depression (also known as major depressive disorder, clinical depression, dysthymia, etc.) is traditionally thought of as a pathological state. From the evolutionary psychology perspective, depression may facilitate an individual's ability to relinquish an unreachable goal or promote feelings of helplessness to inhibit aggression against more powerful people [113]. One study observed that high mood predicted subsequent increased fertility rates, whereas low mood (suggestive of bad circumstances) predicted subsequent suppressed fertility [190]. Depression also has a noteworthy relationship to the immune system [115]. As vegetative symptoms of depression resemble symptoms of inflammation and illness [191], it has been theorized that inflammation plays a role in depression [192-198], while depression may improve an individual's ability to fend off pathogens [150, 199, 200].

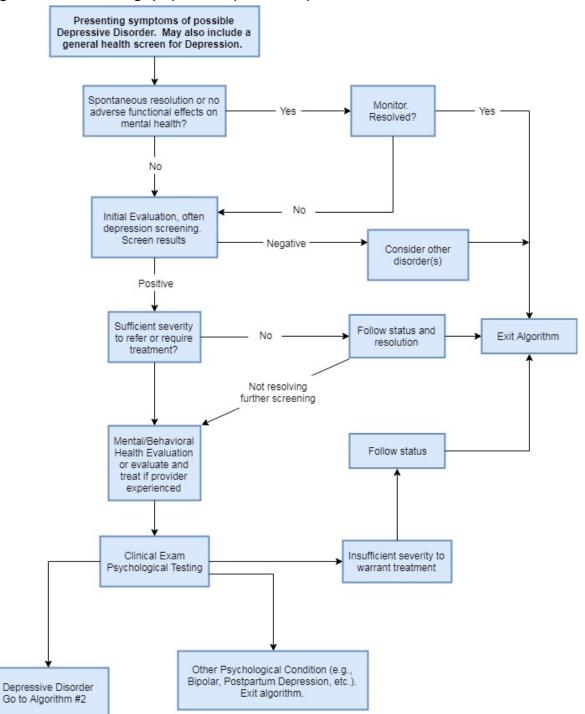
Evolutionary psychology has been called the "second wave" of cognitive theory [201, 202]. Although traditional cognitive theory focused on perception, categorization, reasoning, learning, and memory, evolutionary psychology views cognitive and emotional processes as being engineered by natural selection to adaptively regulate physiology and behavior [179, 180, 182, 200, 201]. One evolutionary theory hypothesizes that depression has similarities with pain related to noxious physical stimuli [178, 181, 183, 184]. Thus, just as noxious physical stimuli motivate the user to withdraw from actions that involve bodily felt pain, the noxious emotional experience of depression may motivate an individual to withdraw from circumstances that are emotionally harmful. Consider a person whose job involves performing heavy labor, but who sustains a serious back injury. While returning to work at the person's former job is the desired goal, it now may represent an objective threat to health, and the mental pain of depression may help motivate the individual to give up this desired but now harmful goal. This theory is consistent with the fact that physical pain and emotional pain share many of the same neural circuits in the brain. Although both may serve a self-protective function, excessive forms of both types of pain may give rise to dysfunction [200, 203-205].

For example, the emotion of depression tends to be associated with a loss of the ability to experience the pleasure associated with formerly enjoyable activities, a preoccupation with the loss, a perception of being powerless to change one's circumstances, a reduction of motivation, and disengagement from an activity, relationship, or goal. This process may be adaptive to the extent that it facilitates the individual's ability to "let go" of a goal that cannot be achieved or an activity or relationship that cannot be sustained. In some cases, the negative thoughts in depression are accurate appraisals of difficult life circumstances [206]. Preoccupation with these life challenges may promote the individual's ability to develop more realistic goals [206, 207]. Similarly, the emotion of fear tends to be associated with hypervigilance about environmental threat, enhanced memory of past threats, as well as motivation to engage in self-protective behavior such as categorizing objects in the environment as "friend or foe", initiating communications of danger to others and seeking their help, fearful mood, heightened level of arousal and energy, and exaggerated startle. To the extent that environmental threats are present, anxiety is adaptive [208, 209]. Thus, from the evolutionary standpoint, emotions

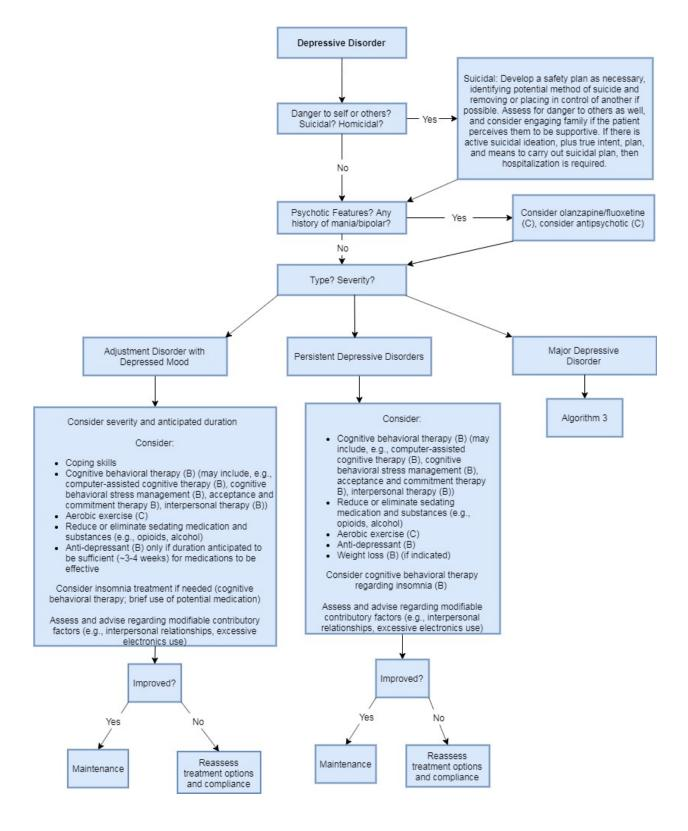
like depression are part of life; as such, the goal may not be to always relieve the emotion by treatment. Thus far, however, evolutionary theory has not produced a body of human research of a quality comparable to the monoamine or cognitive models of treatment.

### Algorithms

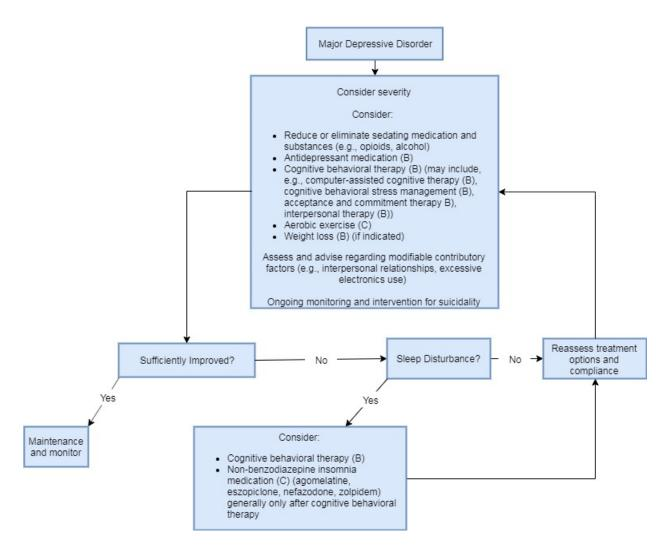
Algorithm 1. Presenting symptoms of possible depressive disorder



#### Algorithm 2. Management of depressive disorder by type



#### Algorithm 3. Management of major depressive disorder



#### **Symptoms and Signs**

There are many symptoms of depressive disorders, including the following:

- Persistent sadness, "blue"
- Depressed mood
- Hopelessness
- Pessimism
- Worthlessness
- Listlessness
- Irritability
- Difficulty remembering
- Recurrent crying
- Sleep disturbance(s), including falling asleep, awakening and being unable to regain sleep, early awakening and/or oversleeping

- Lack of energy
- Fatigue
- Weight gain or weight loss
- Lack of concentration
- Anhedonia (lack of pleasure in normally pleasurable activities)
- Withdrawal from interactions with family and/or friends

Depression may manifest or accompany systemic symptoms, including the following:

- Headaches
- Muscle aches
- Back pain
- Shoulder pain
- Cramps
- Digestive problems, which may include Irritable bowel syndrome

When depression is generally more severe, it may involve additional symptoms, including the following:

- Suicidal thoughts
- Delusions
- Hallucinations

Depressive Disorders is a symptom category of low mood disorders in the DSM-5. Within this category is Major Depressive Disorder (MDD): "The common feature of these disorders in the presence of sad, empty, or irritable mood, accompanied by somatic and cognitive changes that significantly affect the individual's capacity to function" [212]. It has some overlap with the DSM5 diagnosis of persistent depressive disorder which is characterized by chronic sadness, isolation, or despair.

Depression is not a psychiatric diagnosis but rather a symptom; it may become a disorder when symptoms become chronic and interfere with daily living and functions. Included in this group of psychiatric conditions are:

- Major Depressive Disorder,
- Persistent Depressive Disorder (Dysthymic Disorder), and
- Adjustment disorder with depression
- Bipolar disorder

#### Major Depressive Disorder:

Major depressive disorder (MDD) is a psychiatric condition classified as a depressive disorder in the DSM-5, and as a type of mood disorder in the ICD10/DSM-IV. "The diagnostic code for major depressive disorder is based on whether this is a single or recurrent episode, current severity, presence of psychotic features, and remission status" [212]. "The essential feature of a major depressive episode is a period of at least 2 weeks during which there is either depressed mood or the loss of interest or pleasure in nearly all activities..." [212]. This is the most researched type of depression.

Additional criteria may include:

- changes in appetite,
- changes in sleep patterns,
- guilt, or
- suicidal ideation, among others.

Major depressive disorder involves multiple symptoms of depression that persist and significantly interfere with normal social and/or occupational functioning. Examples of symptoms include depressed mood, reduced interests or pleasure, weight changes, sleep disruption, fatigue, and reduced ability to think. Suicidal thoughts or attempts may occur. However, suicidal ideation tends to only occur with severe MDD and not with mild or moderate MDD.

"Major depressive disorder represents the classic condition in this group of disorders. It is characterized by discrete episodes of at least 2 weeks' duration (although most episodes last considerably longer) involving clear-cut changes in affect, cognition, and neurovegetative functions and inter-episode remissions. A diagnosis based on a single episode is possible, although the disorder is generally recurrent. Careful consideration is given to the delineation of normal sadness and grief from a major depressive episode."<sup>2</sup>

Major depressive disorder is a condition that often recurs. However, newer empirical research suggests that the sooner that MDD is treated, the less likely it is that relapses may occur. Because future episodes of depression may be precipitated over the years by discrete major events such as death in a family or divorce, treating the current episode of depression may have a prophylactic effect against future episodes.

The DSM5 definition of MDD differs from previous DSMs and ICDs in that it may be diagnosed when precipitated by a major loss, such as loss of a loved one, loss of health due to a serious medical condition, losses from a natural disaster, or financial ruin. In prior diagnostic formulations, a reaction to profound loss such as bereavement was not diagnosed as major depression. This was because the DSMs regard major depression as a disease state; thus, it was thought to be wrong to label an understandable reaction to loss as being a "disease".

<sup>&</sup>lt;sup>2</sup> Bereavement may induce great suffering, but it does not typically induce an episode of major depressive disorder. When they do occur together, the depressive symptoms and functional impairment tend to be more severe and the prognosis is worse compared with bereavement that is not accompanied by major depressive disorder. Bereavementrelated depression tends to occur in persons with other vulnerabilities to depressive disorders, and recovery may be facilitated by antidepressant treatment" [212].

MDD can appear cyclically. If these depressive episodes are seasonal, they may be called seasonal affective disorder. MMD should be distinguished from the following conditions:

**Bipolar Disorder, Depressive Episode:** A major depressive episode that occurs within the context of mood swings that cycle between depressed, normal, hypomanic, and manic states. Note that this is provided for definitional purposes, is treated differently, and is not in the scope of this guideline.

**Adjustment Disorder with Depression:** A depressive reaction to environmental stress or one that is out of proportion to the intensity of the stressor and resulted in a significant impairment of functioning. This can involve low mood, tearfulness, or hopelessness.

**Persistent Depressive Disorder (Dysthymia):** This condition is characterized by chronically depressed mood for at least two years. This is associated with weight change, appetite disturbance, sleep disturbance, low energy, low self-esteem, poor concentration, and feelings of hopelessness.

**Disruptive Mood Dysregulation Disorder:** A condition associated with severe and recurring outbursts of temper manifested either verbally or behaviorally that is grossly out of proportion to any provocation. These occur three or more times a week accompanied by persistently irritable mood. Note that this is provided for definitional purposes, is not considered a depressive disorder, is treated differently, and is not in the scope of this guideline.

**Substance/Medication-induced Depression:** This is a depressive condition that appears in reaction to use of a medication or substance. Substances known to precipitate depression include alcohol, inhalants, opioids, sedatives, amphetamines, and cocaine. Note that this is provided for definitional purposes, is treated differently, and is not in the scope of this guideline.

**Depressive Disorder Due to Another Medical Condition:** A persistent depressed mood that appears to be attributable to the direct pathophysiological effect of another medical condition.

History and Psychological/Psychiatric Examination See the Introduction to the Workplace Mental Health guideline.

#### **Medical History Questionnaire** See the <u>Introduction to the Workplace Mental Health guideline</u>.

#### **Diagnostic Criteria**

There are specific categories of depressive disorders that are widely recognized. Definitions of some of the more common types of depressive disorders follow.

DSM-5 depressive disorders categories include the following: Disruptive Mood Dysregulation Disorder, Major Depressive Disorder (single or recurrent episodes), Persistent Depressive Disorder (dysthymia), Premenstrual Dysphoric Disorder, Substance/Medication-induced Depressive Disorder, Depressive Disorder due to another medical condition, Other Specified Depressive Disorder, and Unspecified Depressive Disorder.

The standard ICD-10 (without localized modifications) depressive disorders categories include: Depressive Episode (including mild, moderate, severe without psychotic symptoms, severe with psychotic symptoms), Other Depressive Episodes, Unspecified Depressive Episode, Recurrent Depressive Disorder (including with current mild or moderate episode or with severe episode without and with psychotic symptoms), Recurrent Depressive Disorder currently in remission, other Recurrent Depressive Disorders, Unspecified Recurrent Depressive, Persistent Mood disorders, Cyclothymia, Dysthymia, Other Persistent Mood/Affective Disorders, Unspecified Persistent Mood/Affective disorders.

The 2019 American ICD-10-CM depressive disorders categories include: Major depressive disorder (including mild, moderate, severe without psychotic symptoms, severe with psychotic symptoms, single episode, recurrent, in remission), persistent mood disorder, cyclothymic disorder, dysthymic disorder, monopolar depression NOS, disruptive mood dysregulation disorder, affective psychosis, other recurrent depressive disorder.

A complete listing of the diagnostic categories and criteria in use in the DSM-5 is available [108]. The ICD-10 criteria are also available and more commonly utilized outside of the US [213]. Succinct descriptions of some of the common DSM-5 depressive disorders are then followed by ICD-10 descriptions.

#### **Major Depressive Disorder**

#### DSM-5 criteria:

"A. Five (or more) of the following symptoms have been present during the same 2-week period and represent a change from previous functioning: at least one of the symptoms is either (1) depressed mood or (2) loss of interest or pleasure.

Note: Do not include symptoms that are clearly attributable to another medical condition. 1. Depressed mood most of the day, nearly every day, as indicated by either subjective report (e.g., feels sad, empty, hopeless) or observation made by others (e.g., appears tearful). (Note: In children and adolescents, can be irritable mood.) Markedly diminished interest or pleasure in all, or almost all, activities most of the day, nearly every day (as indicated by either subjective account or observation).
 Significant weight loss when not dieting or weight gain (e.g., a change of more than 5% of body weight in a month) or decrease or increase in appetite nearly every day. (Note: In children, consider failure to make expected weight gain.)

4. Insomnia or hypersomnia nearly every day.

5. Psychomotor agitation or retardation nearly every day (observable by others, not merely subjective feelings of restlessness or being slowed down).

6. Fatigue or loss of energy nearly every day.

 7. Feelings of worthlessness or excessive or inappropriate guilt (which may be delusional) nearly every day (not merely self-reproach or guilt about being sick).
 8. Diminished ability to think or concentrate, or indecisiveness, nearly every day (either by subjective account or as observed by others).

9. Recurrent thoughts of death (not just fear of dying), recurrent suicidal ideation without a specific plan, or a suicide attempt or a specific plan for committing suicide.

B. The symptoms cause clinically significant distress or impairment in social, occupational, or other important areas of functioning.

C. The episode is not attributable to the physiological effects of a substance or to another medical condition.

Note: Criteria A-C represent a major depressive episode.

Note: Responses to a significant loss (e.g., bereavement, financial ruin, losses from a natural disaster, a serious medical illness or disability) may include the feelings of intense sadness, rumination about the loss, insomnia, poor appetite, and weight loss noted in Criterion A, which may resemble a depressive episode. Although such symptoms may be understandable or considered appropriate to the loss, the presence of a major depressive episode in addition to the normal response to a significant loss should also be carefully considered. This decision inevitably requires the exercise of clinical judgment based on the individual's history and the cultural norms for the expression of distress in the context of loss.

D. The occurrence of the major depressive episode is not better explained by schizoaffective disorder, schizophrenia, schizophreniform disorder, delusional disorder, or other specified and unspecified schizophrenia spectrum and other psychotic disorders.

E. There has never been a manic episode or a hypomanic episode.

Note: This exclusion does not apply if all of the manic-like or hypomanic-like episodes are substance-induced or are attributable to the physiological effects of another medical condition" [108].

Major Depressive Disorder may have the further additional specifications with: anxious distress, mixed features, melancholic features, atypical features, mood-congruent psychotic features, mood-incongruent psychotic features, catatonia, peripartum onset and seasonal pattern.

#### Persistent Depressive Disorder (aka Dysthymia)

DSM-5 Criteria:

"This disorder represents a consolidation of DSM-IV-defined chronic major depressive disorder and dysthymic disorder.

A. Depressed mood for most of the day, for more days than not, as indicated by either subjective account or observation by others, for at least 2 years.

Note: In children and adolescents, mood can be irritable and duration must be at least 1 year.

B. Presence, while depressed, of two (or more) of the following:

- 1. Poor appetite or overeating.
- 2. Insomnia or hypersomnia.
- 3. Low energy or fatigue.
- 4. Low self-esteem.
- 5. Poor concentration or difficulty making decisions.
- 6. Feelings of hopelessness.

C. During the 2-year period (1 year for children or adolescents) of the disturbance, the individual has never been without the symptoms in Criteria A and B for more than 2 months at a time.

D. Criteria for a major depressive disorder may be continuously present for 2 years.

E. There has never been a manic episode or a hypomanic episode, and criteria have never been met for cyclothymic disorder.

F. The disturbance is not better explained by a persistent schizoaffective disorder, schizophrenia, delusional disorder, or other specified or unspecified schizophrenia spectrum and other psychotic disorder.

G. The symptoms are not attributable to the physiological effects of a substance (e.g., a drug of abuse, a medication) or another medical condition (e.g. hypothyroidism).

H. The symptoms cause clinically significant distress or impairment in social, occupational, or other important areas of functioning.

Note: Because the criteria for a major depressive episode include four symptoms that are absent from the symptom list for persistent depressive disorder (dysthymia), a very limited number of individuals will have depressive symptoms that have persisted longer than 2 years but will not meet criteria for persistent depressive disorder. If full criteria for a major depressive episode have been met at some point during the current episode of illness, they should be given a diagnosis of major depressive disorder. Otherwise, a diagnosis of other specified depressive disorder is warranted" [108].

Persistent Depressive Disorder may have further additional specifications with: anxious distress, mixed features, melancholic features, atypical features, mood-congruent psychotic features, mood-incongruent psychotic features, and peripartum onset.

#### Substance/Medication-induced Depressive Disorder

DMS-5 Criteria:

"A. A prominent and persistent disturbance in mood that predominates in the clinical picture and is characterized by depressed mood or markedly diminished interest or pleasure in all, or almost all, activities.

B. There is evidence from the history, physical examination, or laboratory findings of both (1) and (2):

1. The symptoms in Criterion A developed during or soon after substance intoxication or withdrawal or after exposure to a medication.

2. The involved substance/medication is capable of producing the symptoms in Criterion A.

C. The disturbance is not better explained by a depressive disorder that is not substance/medication-induced. Such evidence of an independent depressive disorder could include the following: The symptoms preceded the onset of the substance/medication use; the symptoms persist for a substantial period of time (e.g., about 1 month) after the cessation of acute withdrawal or severe intoxication; or there is other evidence suggesting the existence of an independent non-substance/medication-induced depressive disorder (e.g., a history of recurrent non-substance/medication-related episodes).

D. The disturbance does not occur exclusively during the course of a delirium.

E. The disturbance causes clinically significant distress or impairment in social, occupational, or other important areas of functioning." [108]

Trials of treatment therapies often use non-standard definitions of depression compared with current diagnostic criteria. Whether these have material impacts on the treatment of depression is unknown. Regardless, where reported, the tables of evidence in this guideline

capture those details. Whether there are differences in treatments based on the types of depressive disorder is generally unclear in the quality evidence-based literature.

Diagnostic criteria per ICD-10 include:

#### **Depressive Episode**

Criteria include symptoms of at least 2 weeks duration with at least two of (depressed mood, loss of interest and enjoyment, and/or increased fatigability) and other symptoms with the numbers of symptoms conveying severity (e.g., reduced concentration and attention; reduced self-esteem and self-confidence; ideas of guilt and unworthiness; bleak and pessimistic views of the future; ideas or acts of self-harm or suicide; disturbed sleep; and/or diminished appetite). This may be further categorized as mild, moderate, and severe, with and without psychotic symptoms.

#### **Recurrent Depressive Disorder**

Recurrent Depressive Disorder involves repeated episodes of depression, but without meeting criteria for mania and without mood elevation unless there is brief mood elevation immediately after the depressive episode. This may be further categorized as mild, moderate, and severe, with and without psychotic symptoms.

#### **Persistent Mood Disorders**

This includes cyclothymia, dysthymia, and other persistent mood disorders. Generally, cyclothymia is a chronic and persistent instability of mood, while dysthymia is a chronic depression of mood that does not meet criteria for recurrent depressive disorder.

#### **Recurrent Brief Depressive Disorder**

A brief episode of depression that meets severity but not duration criteria for Depressive Episode.

#### Classification

The classification of Depressive Disorders generally follows the categories previously defined.

#### **Treatment Overview**

When analyzing the treatment of depressive disorders, it is important to note that there is variation.

#### Prevention

Data for primary prevention of depression are sparse. Considering that evidence suggests maintaining normal weight (or losing weight) and aerobic exercise are effective treatments for depressive disorders, it may be reasonable to infer that those same interventions would have a role in primary and secondary prevention.

#### **Psychological Management**

Evidence consistently supports cognitive behavioral therapy (CBT) for the treatment of depressive disorders. There are several types of CBT with evidence of efficacy, including computer-assisted cognitive therapy, acceptance and commitment therapy, and interpersonal

therapy. There is evidence suggesting a combined approach of CBT with anti-depressants is effective. In addition, there is evidence that CBT is effective in reducing future relapses. Modifiable contributory factors (e.g., excessive electronics usage, dysfunctional or inadequate interpersonal relationships, coping skills) should also be addressed. This will be discussed further in a later section within this module.

Assessment and treatment of suicidality is of utmost importance in the treatment of individuals with depressive disorders. Assessment of suicide risk can be done during management of depression or independently. Those with high suicide risk may need different or additional treatments directed towards suicide prevention. Suicidality management can involve both the patient and the provider(s) working together towards creating patient-specific treatments [210, 211]. Other exposures that can influence suicidality include modifying environmental risks, such as the removal of firearms or weapons, or hospitalizing a patient, either voluntarily or involuntarily.

#### **Pharmacological Management**

The management of depression should include a review of sedating medications, which may be contributing, such as opioids and cannabinoids. Pharmaceutical treatment of depression with multiple classes of anti-depressants has consistent evidence of efficacy. Selection of a particular anti-depressant is often based on a desire to treat accompanying symptoms, such as insomnia, and/or to avoid particular adverse effects. Because there is evidence of differing efficacy based on pharmacogenetic issues, a family history and information regarding what relatives have found most useful in the treatment of depression may assist. Treatment of psychotic features with olanzapine/fluoxetine has evidence of efficacy. If treatment of insomnia beyond CBT and anti-depressants is needed, selection of a non-benzodiazepine medication is advisable (e.g., agomelatine, eszopiclone, nefazodone, zolpidem). Severe and/or treatment-resistant major depressive disorder is treated with electroconvulsive therapy, which continues to be considered the gold standard.

#### **Screening and Testing Recommendations**

There are numerous screening and psychometric tests. Screening tests generally include few items, emphasize high sensitivity, and require less education to administer. In the case of depression, routine screening in the course of annual examinations of the general public is widely performed due to the combination of prevalence and severity of outcomes. Psychometric tests generally have secure item pools, specific administration protocols that must be followed, have greater specificity, and require professionally trained mental health professionals to administer. While these instruments may suggest a diagnosis, neither screening nor psychometric tests are capable of making a diagnosis. The diagnosis should only be concluded after careful analysis of all available data, including from a thorough history and/or clinical interview.

## **Depressive Disorders Screening Tools**

There are many depressive disorders screening tools. These include:

- PRIME-MD Patient Health Questionnaire (PHQ) [145, 214-231],
- Beck Depression Inventory (BDI) [225, 226, 232-266],
- Brief Symptom Inventory (BSI) [267-269],
- Quick Inventory of Depressive Symptomatology-Self-Report (QIDS; QIDS-SR) [270-280],
- Brief Battery for Health Improvement 2<sup>nd</sup> Edition (BBHI 2) [281-284],
- Center for Epidemiological Studies Depression Scale (CESDS) [145, 235, 239, 240, 242, 285-332],
- Hamilton Depression Inventory (HDI) [224, 226, 237, 244, 271, 272, 275, 277, 279, 333-348],
- Zung Depression Scale [232, 243, 247, 335, 336, 349-357],
- Clinically Useful Depression Outcome Scale (CUDOS) [270, 358-360],
- Geriatric Depression Scale (GDS) [361-387],
- WHO-5 Wellbeing Index,
- Depression Anxiety Stress Scale (DASS) [388, 389] and
- PROMIS [390-398] and NIH Toolbox [399]

# Depressive Disorders Screening Tools Strongly Recommended.

### The use of depressive disorders screening tools is strongly recommended. Strength of Evidence – Strongly Recommended, Evidence (A)

Level of Confidence – High	
Indications:	Patients at risk of depressive disorders. Evaluation should include focus on depressive disorders, anxiety disorder(s), bipolar, substance use disorder(s) and risk of suicide. There also is a general public health initiative to screen the entire population annually for depression regardless of symptoms or exposures.
Benefits:	Earlier identification of potential depressive disorders, assists with directing the patient to appropriate mental health services that include diagnostic confirmation. Suicide prevention.
Harms:	Negligible. Potential for false negative assurance of test results given, e.g., sensitivities range ~80-95% and specificities ~50-75%. False conclusions if a positive screen is inadvertently relied upon for diagnosis without additional testing/confirmation.
Frequency/Dose/Duration:	Generally only one administration for some occupational purposes, although annual screenings are performed for the general public and may also be appropriate among workers. Shorter version instruments (e.g., 2-question) are considered superior to longer instruments for purposes of screening primarily due to compliance and incrementally less gain with longer instruments [239, 337]; one trial with a 2-item tool reported sensitivity 96% and specificity 57% [239]. Data suggest electronic administrations also produce acceptable results [228, 275].
Indications for Discontinuation:	N/A
Rationale:	There are multiple high- and moderate-quality studies evaluating the efficacy and validity of screening tests for depressive disorders, most of which evaluated screening of MDD [273, 285, 347]. Two of the high-

quality studies assessed the tools against a structured clinical interview, one providing a comparison with the Hamilton Depression Rating Scale (HAMD) [347], while the other assessed the Quick Inventory of Depressive Symptomology (QIDS-SR) [273]; many other moderate-quality trials evaluated the clinical interview against other tools. There are no quality comparative trials identified that simultaneously assessed numerous screening tools to provide highquality evidence of comparable utility. However, there are many sizable studies (e.g., [300]) and the largest study of highest-quality assessing the most tools compared B-PhQ, and WHO-5 [400]. One study reported consistencies among four tools of 0.83-0.88 [271]. Depressive Disorders screening tools are efficient, without adverse effects, are low cost and are strongly recommended. A comprehensive literature search was conducted using PubMed, Scopus, CINAHL, Cochrane Library, and Google Scholar without date limits using the following terms: Brief symptom inventory, BSI; depression, depressive disorder, major depressive disorder, MDD; psychological test, psychological inventory, psychological screening, psychology test, psychology inventory, psychology screening; not pediatric, not review, not adolescents, and not protocol. We found and reviewed 223 articles in PubMed using the most recent sorting function. We conducted a secondary review in PubMed using the best match sorting function and found and reviewed 223 articles. We also found and reviewed 187 in Scopus, 260 in CINAHL, 141 in Cochrane Library, 13000 in Google Scholar, and 0 from other sources<sup>†</sup>. We considered for inclusion 6 from PubMed, 0 from Scopus, 0 from CINAHL, 0 from Cochrane Library, 1 from Google Scholar, and 0 from other sources. Of the 7 articles considered for inclusion, 2 diagnostic studies and 0 systematic reviews met the inclusion criteria.

A comprehensive literature search was conducted using PubMed, Scopus, CINAHL, Cochrane Library, and Google Scholar without date limits using the following terms: BBHI 2, Brief Battery for Health Improvement; depression, depressive disorder, major depressive disorder, MDD; psychological test, psychological inventory, psychological screening, psychology test, psychology inventory, psychology screening; not pediatric, not review, not adolescents, and not protocol. We found and reviewed 2 articles in PubMed using the most recent sorting function. We conducted a secondary review in PubMed using the best match sorting function and found and reviewed 1 article. We also found and reviewed 0 in Scopus, 252 in CINAHL, 1 in Cochrane Library, 8,240 in Google Scholar, and 0 from other sources<sup>†</sup>. We considered for inclusion 0 from PubMed, 0 from Scopus, 0 from CINAHL, 0 from Cochrane Library, 0 from Google Scholar, and 0 from other sources. Zero articles met the inclusion criteria.

A comprehensive literature search was conducted using PubMed, Scopus, CINAHL, Cochrane Library, and Google Scholar without date limits using the following terms: Beck depression inventory-2nd edition, BDI II; depression, depressive disorder, major depressive disorder, MDD; psychological test, psychological inventory, psychological screening, psychology test, psychology inventory,

Evidence:

psychology screening; not pediatric, not review, not adolescents, and not protocol. We found and reviewed 2274 articles in PubMed using the most recent sorting function. We conducted a secondary review in PubMed using the best match sorting function and found and reviewed 2407 articles. We also found and reviewed 969 in Scopus, 9 in CINAHL, 107 in Cochrane Library, 11000 in Google Scholar, and 8 from other sources<sup>†</sup>. We considered for inclusion 31 from PubMed, 0 from Scopus, 0 from CINAHL, 0 from Cochrane Library, 9 from Google Scholar, and 8 from other sources. Of the 48 articles considered for inclusion, 37 diagnostic studies and 0 systematic reviews met the inclusion criteria.

A comprehensive literature search was conducted using PubMed, Scopus, CINAHL, Cochrane Library, and Google Scholar without date limits using the following terms: Center of Epidemiological Studies Depression Scale, CES-D; depression, depressive disorder, major depressive disorder, MDD; psychological test, psychological inventory, psychological screening, psychology test, psychology inventory, psychology screening; not pediatric, not review, not adolescents, and not protocol. We found and reviewed 2168 articles in PubMed using the most recent sorting function. We conducted a secondary review in PubMed using the best match sorting function and found and reviewed 2392 articles. We also found and reviewed 3272 in Scopus, 4061 in CINAHL, 53 in Cochrane Library, 13600 in Google Scholar, and 6 from other sources<sup>†</sup>. We considered for inclusion 66 from PubMed, 13 from Scopus, 4 from CINAHL, 0 from Cochrane Library, 1 from Google Scholar, and 6 from other sources. Of the 90 articles considered for inclusion, 45 diagnostic studies and 0 systematic reviews met the inclusion criteria.

A comprehensive literature search was conducted using PubMed, Scopus, CINAHL, Cochrane Library, and Google Scholar without date limits using the following terms: Clinically Useful Depression Outcome Scale, CUDOS; depression, depressive disorder, major depressive disorder, MDD; psychological test, psychological inventory, psychological screening, psychology test, psychology inventory, psychology screening; not pediatric, not review, not adolescents, and not protocol. We found and reviewed 23 articles in PubMed using the most recent sorting function. We conducted a secondary review in PubMed using the best match sorting function and found and reviewed 29 articles. We also found and reviewed 133 in Scopus, 15 in CINAHL, 4 in Cochrane Library, 13300 in Google Scholar, and 1 from other sources<sup>†</sup>. We considered for inclusion 2 from PubMed, 0 from Scopus, 2 from CINAHL, 0 from Cochrane Library, 1 from Google Scholar, and 1 from other sources. Of the 6 articles considered for inclusion, 2 diagnostic studies and 0 systematic reviews met the inclusion criteria.

A comprehensive literature search was conducted using PubMed, Scopus, CINAHL, Cochrane Library, and Google Scholar without date limits using the following terms: Hamilton depression inventory, HAM-D, Hamilton depression rating scale; depression, depressive disorder, major depressive disorder, MDD; psychological test, psychological inventory, psychological screening, psychology test, psychology inventory, psychology screening; not pediatric, not review, not adolescents, and not protocol. We found and reviewed 1,292 articles in PubMed using the most recent sorting function. We conducted a secondary review in PubMed using the best match sorting function and found and reviewed 1,303 articles. We also found and reviewed 221 in Scopus, 889 in CINAHL, 27 in Cochrane Library, 1,320 in Google Scholar, and 14 from other sources<sup>†</sup>. We considered for inclusion 11 from PubMed, 1 from Scopus, 0 from CINAHL, 0 from Cochrane Library, 1 from Google Scholar, and 14 from other sources. Of the 27 articles considered for inclusion, 24 diagnostic studies and 0 systematic reviews met the inclusion criteria.

A comprehensive literature search was conducted using PubMed, Scopus, CINAHL, Cochrane Library, and Google Scholar without date limits using the following terms: Patient Health Questionnaire, PHQ, PHQ-9; depression, depressive disorder, major depressive disorder, MDD; psychological test, psychological inventory, psychological screening, psychology test, psychology inventory, psychology screening; not pediatric, not review, not adolescents, and not protocol. We found and reviewed 438 articles in PubMed using the most recent sorting function. We conducted a secondary review in PubMed using the best match sorting function and found and reviewed 2988 articles. We also found and reviewed 699 in Scopus, 1787 in CINAHL, 38 in Cochrane Library, 1500 in Google Scholar, and 3 from other sources<sup>†</sup>. We considered for inclusion 18 from PubMed, 0 from Scopus, 0 from CINAHL, 0 from Cochrane Library, 4 from Google Scholar, and 3 from other sources. Of the 25 articles considered for inclusion, 12 diagnostic studies and 0 systematic reviews met the inclusion criteria.

A comprehensive literature search was conducted using PubMed, Scopus, CINAHL, Cochrane Library, and Google Scholar without date limits using the following terms: Psychological evaluation, psychological interview; depression, depressive disorder, major depressive disorder, MDD; psychological test, psychological inventory, psychological screening, psychology test, psychology inventory, psychology screening; not pediatric, not review, not adolescents, and not protocol. We found and reviewed 1979 articles in PubMed using the most recent sorting function. We conducted a secondary review in PubMed using the best match sorting function and found and reviewed 2066 articles. We also found and reviewed 20913 in Scopus, 16489 in CINAHL, 1456 in Cochrane Library, 88100 in Google Scholar, and 17 from other sources<sup>+</sup>. We considered for inclusion 24 from PubMed, 6 from Scopus, 0 from CINAHL, 0 from Cochrane Library, 1 from Google Scholar, and 17 from other sources. Of the 48 articles considered for inclusion, 37 diagnostic studies and 0 systematic reviews met the inclusion criteria.

A comprehensive literature search was conducted using PubMed, Scopus, CINAHL, Cochrane Library, and Google Scholar without date limits using the following terms: Quick inventory of depressive symptomatology-self report, QIDS, QIDS-SR; depression, depressive disorder, major depressive disorder, MDD; psychological test, psychological inventory, psychological screening, psychology test, psychology inventory, psychology screening; not pediatric, not review, not adolescents, and not protocol. We found and reviewed 34 articles in PubMed using the most recent sorting function. We conducted a secondary review in PubMed using the best match sorting function and found and reviewed 53 articles. We also found and reviewed 38 in Scopus, 244 in CINAHL, 1209 in Cochrane Library, 46 in Google Scholar, and 2 from other sources<sup>†</sup>. We considered for inclusion 7 from PubMed, 1 from Scopus, 2 from CINAHL, 0 from Cochrane Library, 0 from Google Scholar, and 2 from other sources. Of the 12 articles considered for inclusion, 12 diagnostic studies and 0 systematic reviews met the inclusion criteria.

A comprehensive literature search was conducted using PubMed, Scopus, CINAHL, Cochrane Library, and Google Scholar without date limits using the following terms: Zung depression scale, depression, depressive disorder, major depressive disorder, MDD; psychological test, psychological inventory, psychological screening, psychology test, psychology inventory, psychology screening; not pediatric, not review, not adolescents, and not protocol. We found and reviewed 907 articles in PubMed using the most recent sorting function. We conducted a secondary review in PubMed using the best match sorting function and found and reviewed 1052 articles. We also found and reviewed 59 in Scopus, 77 in CINAHL, 5 in Cochrane Library, 3250 in Google Scholar, and 1 from other sources<sup>†</sup>. We considered for inclusion 17 from PubMed, 0 from Scopus, 0 from CINAHL, 0 from Cochrane Library, 4 from Google Scholar, and 1 from other sources. Of the 22 articles considered for inclusion, 9 diagnostic studies and 0 systematic reviews met the inclusion criteria.

<sup>+</sup> The results for databases are sorted by relevancy based on customized search term algorithms. Algorithms for each database determine relevancy. The first 100 articles are reviewed in each search, and if relevant literature appears in the first 100 articles, we review an additional 100 articles. If relevant articles appear in these additional 100 articles, we then review another 100. We continue this pattern of review until we review a batch of 100 articles that contains no relevant literature. When this happens then the remaining articles are not reviewed due to a lack of relevancy.

Comments:

Per ACOEM Methodology, articles which are scored as low quality are not fully abstracted into a table as they do not result in material changes to evidence-based guidance.

## **Psychometric Testing: Depressive Disorders**

There are several psychometric tests that are commonly used for evaluation of patients with potential Depressive Disorders. Examples include the Millon Clinical Multiaxial Inventory-IV (MCMI-IV), Personality Assessment Inventory (PAI), Battery for Health Improvement – 2<sup>nd</sup> Edition and the Minnesota Multiphase Personality Inventory-2 and MMPI-2-RF [232, 298, 340, 400-449]. Psychometric testing often follows a positive result from a screen. See the Introduction to the Workplace Mental Health Guideline.

There are multiple studies evaluating the usage of psychometric testing and subscales for identifying elements of psychosis within mixed psychiatric patients including those with depressive disorders, anxiety disorders, PTSD, and/or substance abuse disorders [413, 417, 450-479]. Additional studies evaluated usage for community samples such as veterans, college students, etc. [439, 475, 480-487], fitness-for-duty evaluations [488], chronic pain patients [489, 490], injured workers and personal injury litigations [465, 491-499], within forensic evaluations or criminal settings [458, 500-507], and differentiating between true participants and simulators (malingering participants, either trained or untrained) [490, 496, 508-519].

**Psychometric Testing: Depressive Disorders** Moderately Recommended.

#### The use of psychometric testing is moderately recommended for depressive disorders.

Indications:	For individuals presenting with signs and symptoms consistent with a Depressive Disorder. May have tested positive with a prior depression screening test. Evaluation should especially include focus on various Depressive Disorders, anxiety disorder(s), bipolar, substance use disorder(s) and risk of suicide. Testing among chronic pain patients is also addressed in the <u>Chronic Pain Guideline</u> .
Benefits:	Provide psychometric evidence regarding potential for depressive disorders and especially for other mental health disorder(s).
Harms:	Negligible
Frequency/Dose/Duration:	One-time testing unless otherwise indicated (e.g., by subsequent recurrence of or significant changes in symptoms). Requires administration by a professionally trained mental health professional, usually a psychologist [520-522].
Indications for Discontinuation:	N/A
Rationale:	There are multiple moderate quality studies suggesting utility of psychometric testing for depressive disorders. The MMPI-2 has been suggested to be able to (1) distinguish depression [422], (2) differentiate between true depressives and simulators (malingering depressives) [426] and (3) differentiate MDD from dysthymia [423]. Data also suggest discriminatory ability of the Millon clinical Multiaxial Inventory II [415]. Psychometric testing has negligible adverse effects, is moderately costly and is recommended for assisting in the diagnosis of depressive disorders. Clinical correlation is required [417].

#### Strength of Evidence – Moderately Recommended, Evidence (B) Level of Confidence – High

#### Evidence:

A comprehensive literature search was conducted using PubMed, Scopus, CINAHL, Cochrane Library, and Google Scholar without date limits using the following terms: Battery for Health Improvement, BHI 2; depression, depressive disorder, major depressive disorder, MDD; diagnosis, diagnostic, sensitivity, specificity, positive predictive value, negative predictive value, predictive value of tests, efficacy, efficiency. We found and reviewed 24 articles in PubMed using the most recent sorting function. We conducted a secondary review in PubMed using the best match sorting function and found and reviewed 28 articles. We also found and reviewed 256 in Scopus, 0 in CINAHL, 1 in Cochrane Library, 6740 in Google Scholar, and 0 from other sources<sup>†</sup>. We considered for inclusion 0 from PubMed, 0 from Scopus, 0 from CINAHL, 0 from Cochrane Library, 0 from Google Scholar, and 0 from other sources. Zero articles met the inclusion criteria.

A comprehensive literature search was conducted using PubMed, Scopus, CINAHL, Cochrane Library, and Google Scholar without date limits using the following terms: personality assessment inventory, PAI; depression, depressive disorder, major depressive disorder, MDD; diagnosis, diagnostic, sensitivity, specificity, positive predictive value, negative predictive value, predictive value of tests, efficacy, efficiency; not pediatric, not review, not adolescents, and not protocol. We found and reviewed 1102 articles in PubMed using the most recent sorting function. We conducted a secondary review in PubMed using the best match sorting function and found and reviewed 1101 articles. We also found and reviewed 831 in Scopus, 170 in CINAHL, 197 in Cochrane Library, 19,500 in Google Scholar, and 0 from other sources<sup>+</sup>. We considered for inclusion 3 from PubMed, 1 from Scopus, 0 from CINAHL, 0 from Cochrane Library, 1 from Google Scholar, and 0 from other sources. Of the 5 articles considered for inclusion, 5 diagnostic studies and 0 systematic reviews met the inclusion criteria.

A comprehensive literature search was conducted using PubMed, Scopus, CINAHL, Cochrane Library, and Google Scholar without date limits using the following terms: Minnesota Multiphasic Personality Inventory, MMPI; depression, depressive disorder, major depressive disorder, MDD; diagnosis, diagnostic, sensitivity, specificity, positive predictive value, negative predictive value, predictive value of tests, efficacy, efficiency; not pediatric, not review, not adolescents, and not protocol. We found and reviewed 438 articles in PubMed using the most recent sorting function. We conducted a secondary review in PubMed using the best match sorting function and found and reviewed 435 articles. We also found and reviewed 412 in Scopus, 846 in CINAHL, 36 in Cochrane Library, 4,520 in Google Scholar, and 7 from other sources<sup>+</sup>. We considered for inclusion 6 from PubMed, 0 from Scopus, 5 from CINAHL, 0 from Cochrane Library, 0 from Google Scholar, and 7 from other sources. Of the 18 articles considered for inclusion, 18 diagnostic studies and 0 systematic reviews met the inclusion criteria.

A comprehensive literature search was conducted using PubMed, Scopus, CINAHL, Cochrane Library, and Google Scholar without date limits using the following terms: Millon Clinical Multiaxial Inventory; depression, depressive disorder, major depressive disorder, MDD; diagnosis, diagnostic, sensitivity, specificity, positive predictive value, negative predictive value, predictive value of tests, efficacy, efficiency; not pediatric, not review, not adolescents, and not protocol. We found and reviewed 40 articles in PubMed using the most recent sorting function. We conducted a secondary review in PubMed using the best match sorting function and found and reviewed 41 articles. We also found and reviewed 60 in Scopus, 124 in CINAHL, 2 in Cochrane Library, 713 in Google Scholar, and 2 from other sources<sup>+</sup>. We considered for inclusion 0 from PubMed, 3 from Scopus, 0 from CINAHL, 0 from Cochrane Library, 1 from Google Scholar, and 2 from other sources. Of the 6 articles considered for inclusion, 5 diagnostic studies and 0 systematic reviews met the inclusion criteria.

<sup>+</sup> The results for databases are sorted by relevancy based on customized search term algorithms. Algorithms for each database determine relevancy. The first 100 articles are reviewed in each search, and if relevant literature appears in the first 100 articles, we review an additional 100 articles. If relevant articles appear in these additional 100 articles, we then review another 100. We continue this pattern of review until we review a batch of 100 articles that contains no relevant literature. When this happens then the remaining articles are not reviewed due to a lack of relevancy.
Per ACOEM Methodology, articles which are scored as low quality are not fully abstracted into a table as they do not result in material changes to evidence-based guidance.

Comments:

## **Pharmacogenomics Testing**

Pharmacogenomics testing has been used to guide psychiatric treatment based on the person's pharmacogenomics genotype to determine how they will respond to antidepressants and guide psychiatric treatment [523-525]. These tests are being used to attempt to aid in determining whether a person will have an adverse response to a medication, how well a medication will work particularly in treatment resistant patients and the likelihood of symptom relapse [526-530].

# Pharmacogenomics Testing Recommended.

#### The use of pharmacogenomics testing is recommended for depressive disorders.

Strength of Evidence – Recommended, Evidence (C)

Level of Confidence – <b>Low</b>	
Indications:	Select patients with moderate or severe MDD initiating treatment with anti-depressants who have had a prior treatment failure and/or patients needing to change treatments due to initial depression treatment failure [531].
Benefits:	Reduced adverse effects and potentially improved responses [530].
Harms:	Moderate cost, although declining.
Frequency/Dose/Duration:	One assessment, especially to assess CYP2D6 and CYP2C19.
Rationale:	There are multiple moderate quality studies [524, 527, 532, 533] and many low-quality studies [524-528, 532-538], which suggest benefits of pharmacogenomics testing for purposes of targeting anti-depressant treatment. However, there are methodological weaknesses [529, 530] and thus the magnitude of benefit is unclear. Pharmacogenomics
	testing is minimally invasive, has low adverse effects, but is high cost
	and thus is selectively indicated for those with moderate or severe depression and treatment failure. Another option is to query the family history and information regarding what relatives have found most useful in the treatment of depression.
Evidence:	A comprehensive literature search was conducted using PubMed,
	Scopus, CINAHL, Cochrane Library, and Google Scholar without date limits using the following terms: Pharmacogenomic testing, pharmacokinetic testing; depression, depressive disorder, major depressive disorder, MDD; diagnosis, diagnostic, sensitivity, specificity, positive predictive value, negative predictive value, predictive value of tests, efficacy, efficiency. We found and reviewed 21 articles in PubMed using the most recent sorting function. We conducted a
	secondary review in PubMed using the best match sorting function
	and found and reviewed 20 articles. We also found and reviewed 434
	in Scopus, 8 in CINAHL, 36 in Cochrane Library, 16600 in Google
	Scholar, and 0 from other sources <sup>†</sup> . We considered for inclusion 6
	from PubMed, 1 from Scopus, 2 from CINAHL, 3 from Cochrane
	Library, 0 from Google Scholar, and 5 from other sources. Of the 17

articles considered for inclusion, 1 diagnostic study, 12 randomized trials and 2 systematic reviews met the inclusion criteria.

<sup>+</sup> The results for databases are sorted by relevancy based on customized search term algorithms. Algorithms for each database determine relevancy. The first 100 articles are reviewed in each search, and if relevant literature appears in the first 100 articles, we review an additional 100 articles. If relevant articles appear in these additional 100 articles, we then review another 100. We continue this pattern of review until we review a batch of 100 articles that contains no relevant literature. When this happens then the remaining articles are not reviewed due to a lack of relevancy.

Comments: Per ACOEM Methodology, articles which are scored as low quality are not fully abstracted into a table as they do not result in material changes to evidence-based guidance.

#### **Treatment Recommendations**

#### **Education**

Education training for depressive disorders typically involves teaching information and specific skills to assist in coping with depressive symptoms. Educational programs use various methods including online training, targeted training, to conduct motivational interviewing, teaching goal setting, and behavioral task assignments. It is often used in conjunction with treatments, such as CBT, antidepressants, or exercise [539-564].

#### Education Recommended.

#### Education is recommended for the treatment of patients with depressive disorders.

Indications:	Individuals with depression or depressive symptoms
Benefits:	Improved understanding and/or resolution and/or improvement of
	depressive symptoms
Harms:	Negligible
Frequency/Dose/Duration:	Typically at least one formal teaching session, often in conjunction
	with the initiation of treatment, with subsequent education based on
	response to treatment, severity, patient's knowledge, and retention.
Indications for Discontinuation:	Sufficient understanding of depression, resolution of symptoms, non-
	compliance.
Rationale:	There are many trials which have included an education component,
	however, most have co-interventions which preclude assessment of
	the efficacy of education. One trial of a psychoeducation program was
	ineffective compared with standard care. An education program has
	been used as the control group for CBT, and was inferior both times
	trialed the quality studies [542, 547]. However, one trial suggested
	prolonged remission [541] and another suggested higher recovery in
	patients with mild depression provided education [540]. One study
	suggests that education increased adherence to antidepressant
	medication for long-term success and prevention of relapse [552].
	Education may be helpful for patient understanding; some evidence
	suggests the potential to improve recovery and prolong remission and
	thus education is recommended.
Evidence:	A comprehensive literature search was conducted using PubMed,
Evidence.	Scopus, CINAHL, Cochrane Library, and Google Scholar without date
	limits using the following terms: Education, Health Education,
	Education Program, Outcomes of Education, Patient Education;
	depression, depressive disorder, major depressive disorder, MDD;
	controlled clinical trial, controlled trials, randomized controlled trial,
	randomized controlled trials, random allocation, random*,
	randomized, randomization, randomly; systematic, systematic review,
	retrospective, prospective studies; not pediatric, not review, not
	adolescents, and not protocol. We found and reviewed 271 articles in
	PubMed, 8,208 in Scopus, 397 in CINAHL, 28 in Cochrane Library,

Strength of Evidence – Recommended, Evidence (C) Level of Confidence – Moderate 19,000 in Google Scholar, and 2 from other sources<sup>†</sup>. We considered for inclusion 19 from PubMed, 1 from Scopus, 5 from CINAHL, 1 from Cochrane Library, 0 from Google Scholar, and 2 from other sources. Of the 28 articles considered for inclusion, 26 randomized trials and 0 systematic reviews met the inclusion criteria.

<sup>+</sup> The results for databases are sorted by relevancy based on customized search term algorithms. Algorithms for each database determine relevancy. The first 100 articles are reviewed in each search, and if relevant literature appears in the first 100 articles, we review an additional 100 articles. If relevant articles appear in these additional 100 articles, we then review another 100. We continue this pattern of review until we review a batch of 100 articles that contains no relevant literature. When this happens then the remaining articles are not reviewed due to a lack of relevancy.
Per ACOEM Methodology, articles which are scored as low quality are not fully abstracted into a table as they do not result in material changes to evidence-based guidance.

Comments:

## **Activity Modification and Exercise**

Exercise has been used to treat depressive symptoms [565-638].

### Exercise

**Recommended.** 

### Exercise is recommended for the treatment of patients with depressive disorders.

Strength of Evidence – <b>Recommended, Evidence (C)</b> Level of Confidence – <b>Low</b>		
Indications:	Depressive symptoms sufficient to warrant treatment. Chronic pain patients with depressive symptoms (see the <u>Chronic Pain guideline</u> ). Other first line treatments include CBT, anti-depressants.	
Benefits:	Improvement in depressive symptoms, increased physical function and overall well-being. One trial reported reduced work lost time with aerobic exercise [631].	
Harms:	Negligible, muscle soreness	
Frequency/Dose/Duration:	At least three supervised exercise sessions per week for 16 weeks at 70%-85% heart rate maximum with a 10 min warm up, 30 minutes at proper intensity and 5 min cool down [575, 604]. While a self-directed aerobic exercise program may be attempted or even preferable, some evidence suggests lack of efficacy with that approach [604, 629]. Quality data suggest superiority of aerobic over strengthening exercise [571]. There are no quality data suggesting efficacy of flexibility or range of motion [615].	
Indications for Discontinuation:	Resolution of depressive symptoms, non-compliance, or unanticipated adverse event.	
Rationale:	There are many moderate quality studies with nearly all of the higher quality studies suggesting efficacy of aerobic exercise and some reporting efficacy of resistance training for treatment of depression including MDD [567-569, 571, 576-579, 627]. Lack of efficacy of aerobic exercise was shown in a trial that also had poor attendance with only 34-38% attendance rates [615], and in another with no supervised exercise [629]. Efficacy appears better in sustained exercise of higher frequency and intensity and shows improvement in mood, cognition and relapse rates [571-573, 575]. One trial suggested utility of exercise as an adjunct to medication [570]. One trial suggested superiority of exercise to medication [575], while another suggested equivalency to sertraline [574]. There is one moderate quality study suggesting lack of efficacy but it also reported low compliance yet superiority of aerobic exercise for reducing lost work time [631]. Exercise has been associated with improved symptoms of depression over education [567]. Exercise has low adverse effects, is of low to moderate cost depending upon whether self-directed, group sessions	
Evidence:	or via a personal trainer, nearly consistently shows efficacy and thus is recommended for treatment of depressive disorders. A comprehensive literature search was conducted using PubMed, Scopus, CINAHL, Cochrane Library, and Google Scholar without date limits using the following terms: Exercise; depression, depressive disorder, major depressive disorder, MDD; controlled clinical trial,	

controlled trials, randomized controlled trial, randomized controlled trials, random allocation, random\*, randomized, randomization, randomly; systematic, systematic review, retrospective, prospective studies; not pediatric, not review, not adolescents, and not protocol. We found and reviewed 625 articles in PubMed, 6924 in Scopus, 1869 in CINAHL, 329 in Cochrane Library, 17300 in Google Scholar, and 11 from other sources<sup>†</sup>. We considered for inclusion 58 from PubMed, 12 from Scopus, 16 from CINAHL, 0 from Cochrane Library, 2 from Google Scholar, and 11 from other sources. Of the 99 articles considered for inclusion, 51 randomized trials and 27 systematic reviews met the inclusion criteria.

<sup>+</sup> The results for databases are sorted by relevancy based on customized search term algorithms. Algorithms for each database determine relevancy. The first 100 articles are reviewed in each search, and if relevant literature appears in the first 100 articles, we review an additional 100 articles. If relevant articles appear in these additional 100 articles, we then review another 100. We continue this pattern of review until we review a batch of 100 articles that contains no relevant literature. When this happens then the remaining articles are not reviewed due to a lack of relevancy.

#### Comments:

Per ACOEM Methodology, articles which are scored as low quality are not fully abstracted into a table as they do not result in material changes to evidence-based guidance.

## Yoga Recommended.

## Yoga is recommended for the treatment of patients with depressive disorders.

## Strength of Evidence – Recommended, Insufficient Evidence (I) Level of Confidence – Low

Indications:	Depressive symptoms sufficient to require therapy. Generally should have tried and adhered to aerobic exercise program first, as evidence of efficacy is stronger for aerobic and then for strengthening exercise.
Benefits:	Improvements in depression symptoms. Increased flexibility, posture, and overall well-being.
Harms:	Negligible, muscle soreness
Frequency/Dose/Duration:	Four one hour sessions of yoga for at least 6 weeks [640]
Indications for Discontinuation:	Lack of depressive symptom improvement or sufficient improvement to not warrant further sessions; non-compliance; intolerance.
Rationale:	There are some moderate quality studies, however the body of evidence has significant weaknesses and lack of clear evidence of efficacy. One trial suggested no differences between a high- and low- intensity yoga regimen [639]. Two studies suggest yoga improves depression scores and perceived stress [640, 642]. Some other studies show a lack of efficacy or equivalence to other treatment such as mindfulness [637, 641]. Yoga has negligible adverse effects, is low to moderate cost (depending on whether self-directed or supervised), is of questionable efficacy, and therefore there is a limited recommendation for use among those who trialed and adhered to aerobic exercise and/or had insufficient benefits and/or have
	particular motivation to comply with yoga.
Evidence:	A comprehensive literature search was conducted using PubMed, Scopus, CINAHL, Cochrane Library, and Google Scholar without date limits using the following terms: Yoga; depression, depressive disorder, major depressive disorder, MDD; controlled clinical trial, controlled trials, randomized controlled trial, randomized controlled trials, random allocation, random*, randomized, randomization, randomly; systematic, systematic review, retrospective, prospective studies; not pediatric, not review, not adolescents, and not protocol. We found and reviewed 101 articles in PubMed, 78 in Scopus, 96 in CINAHL, 4 in Cochrane Library, 1,600 in Google Scholar, and 4 from other sources <sup>†</sup> . We considered for inclusion 15 from PubMed, 0 from Scopus, 3 from CINAHL, 0 from Cochrane Library, 3 from Google Scholar, and 4 from other sources. Of the 25 articles considered for inclusion, 13 randomized trials and 3 systematic reviews met the inclusion criteria.
	<sup>+</sup> The results for databases are sorted by relevancy based on customized search term algorithms. Algorithms for each database determine relevancy. The first 100 articles are reviewed in each search, and if relevant literature appears in the first 100 articles, we review an additional 100 articles. If relevant articles appear in these additional 100 articles, we then review

another 100. We continue this pattern of review until we review a batch of 100 articles that contains no relevant literature. When this happens then the

remaining articles are not reviewed due to a lack of relevancy.

#### Comments:

Per ACOEM Methodology, articles which are scored as low quality are not fully abstracted into a table as they do not result in material changes to evidence-based guidance.

## Tai Chi Recommended.

## Tai Chi is recommended for the treatment of patients with depressive disorders.

## Strength of Evidence – Recommended, Insufficient Evidence (I) Level of Confidence – Low

Indications:	Depressive symptoms sufficient to require therapy. Generally should have tried and adhered to aerobic exercise program first, as evidence of efficacy is stronger for aerobic and then for strengthening exercise.
Benefits:	Improvements in depression symptoms. Increased flexibility, posture, and overall well-being.
Harms:	Negligible, muscle soreness
Frequency/Dose/Duration:	Two hours per week for 10 weeks [651].
Indications for Discontinuation:	Lack of depression symptom improvement or sufficient improvement to not warrant further sessions; non-compliance; intolerance.
Rationale:	There are few moderate quality studies and no clear evidence of an independent effect of Tai Chi for treatment of depression. Most studies were conducted in an older population, had wait-listed control biases, usual care biases, and In many of these studies there is either a small sample size, differences in contact time or Tai Chi was used in conjunction with another intervention such as a medication [564, 651- 653]. Tai Chi has negligible adverse effects, is low to moderate cost (depending on whether self-directed or supervised), is of questionable efficacy, and therefore there is a limited recommendation for use among those who trialed and adhered to aerobic exercise and/or had insufficient benefits and/or have particular motivation to comply with
Evidence:	Tai Chi. A comprehensive literature search was conducted using PubMed,
	Scopus, CINAHL, Cochrane Library, and Google Scholar without date limits using the following terms: tai chi, tai ji, tai chi chih, tai chi chuan; depression, depressive disorder, major depressive disorder, MDD; controlled clinical trial, controlled trials, randomized controlled trial, randomized controlled trials, random allocation, random*, randomized, randomization, randomly; systematic, systematic review, retrospective, prospective studies; not pediatric, not review, not adolescents, and not protocol. We found and reviewed 43 articles in PubMed, 691 in Scopus, 38 in CINAHL, 2 in Cochrane Library, 946 in Google Scholar, and 1 from other sources <sup>†</sup> . We considered for inclusion 5 from PubMed, 5 from Scopus, 0 from CINAHL, 0 from Cochrane Library, 0 from Google Scholar, and 1 from other sources. Of the 11 articles considered for inclusion, 5 randomized trials and 4 systematic reviews met the inclusion criteria. <sup>†</sup> The results for databases are sorted by relevancy based on customized search term algorithms. Algorithms for each database determine relevancy. The first 100 articles are reviewed in each search, and if relevant literature appears in the first 100 articles, we review an additional 100 articles. If relevant articles appear in these additional 100 articles, we then review another 100. We continue this pattern of review until we review a batch of 100 articles that contains no relevant literature. When this happens then the remaining articles are not reviewed due to a lack of relevancy.

## Qi Gong No Recommendation.

# There is no recommendation for or against the use of Qi Gong in the treatment of patients with depressive disorders.

### Strength of Evidence – No Recommendation, Insufficient Evidence (I) Level of Confidence – Low

Rationale:	There are no quality studies of Qi Gong for treatment of depressive symptoms. Qi Gong has few adverse effects, is of low to moderate cost and has no quality evidence of efficacy, thus, there is no recommendation for use of Qi Gong in the treatment of depression.
Evidence:	A comprehensive literature search was conducted using PubMed, Scopus, CINAHL, Cochrane Library, and Google Scholar without date limits using the following terms: Qi Gong, Qigong; depression, depressive disorder, major depressive disorder, MDD; controlled clinical trial, controlled trials, randomized controlled trial, randomized controlled trials, random allocation, random*, randomized, randomization, randomly; systematic, systematic review, retrospective, prospective studies; not pediatric, not review, not adolescents, and not protocol. We found and reviewed 3 articles in PubMed, 174 in Scopus, 16 in CINAHL, 0 in Cochrane Library, 393 in Google Scholar, and 5 from other sources <sup>†</sup> . We considered for inclusion 2 from PubMed, 2 from Scopus, 3 from CINAHL, 0 from Cochrane Library, 0 from Google Scholar, and 5 from other sources. Of the 12 articles considered for inclusion, 2 randomized trials and 2 systematic reviews met the inclusion criteria.
Comments:	<sup>†</sup> The results for databases are sorted by relevancy based on customized search term algorithms. Algorithms for each database determine relevancy. The first 100 articles are reviewed in each search, and if relevant literature appears in the first 100 articles, we review an additional 100 articles. If relevant articles appear in these additional 100 articles, we then review another 100. We continue this pattern of review until we review a batch of 100 articles that contains no relevant literature. When this happens then the remaining articles are not reviewed due to a lack of relevancy. Per ACOEM Methodology, articles which are scored as low quality are not fully abstracted into a table as they do not result in material changes to evidence- based guidance.

:

## Weight Loss Recommended.

## Weight loss is moderately recommended for the treatment of patients with depressive disorders who are overweight/obese.

Strength of Evidence – Moderately Recommended, Evidence (B)

Indications:	Depressive symptoms sufficient to warrant treatment while also either overweight or obese. Other first line treatments include CBT, and SSRIs.
Benefits:	Improvement in depressive symptoms and overall wellbeing as well as improved physical function
Harms:	Negligible
Frequency/Dose/Duration:	10 weekly individual sessions focused on behavioral depression treatment including behavioral weight loss sessions and counseling [663]. Best outcomes are if combined with exercise [630]. Program may be internet-based [668].
Indications for Discontinuation:	Lack of depression symptom improvement or sufficient improvement to not warrant further sessions; non-compliance; intolerance.
Rationale:	A bi-directional relationship between obesity and depression has been observed; depression predicts development of obesity and obesity increases risk of depression [661]. There are multiple moderate quality studies showing efficacy for weight loss and improved depressive symptoms that correlate with weight loss [630, 663-665]. In [630], efficacy was achieved with a combination of exercise and weight loss. In one study, there was efficacy with an internet delivered approach to weight loss [668]. Weight loss that is not invasive has few adverse effects, is of low to moderate cost depending upon individual program and has quality evidence of efficacy, thus weight loss is recommended for the treatment of depression generally as an adjunctive treatment.
Evidence:	A comprehensive literature search was conducted using PubMed, Scopus, CINAHL, Cochrane Library, and Google Scholar without date limits using the following terms: Weight Loss Programs, Weight Reduction Programs, Weight reduction, weight loss; depression, depressive disorder, major depressive disorder, MDD; controlled clinical trial, controlled trials, randomized controlled trial, randomized controlled trials, random allocation, random*, randomized, randomization, randomly; systematic, systematic review, retrospective, prospective studies; not pediatric, not review, not adolescents, and not protocol. We found and reviewed 16 articles in PubMed, 2379 in Scopus, 344 in CINAHL, 14 in Cochrane Library, 14 in Google Scholar, and 2 from other sources <sup>†</sup> . We considered for inclusion 6 from PubMed, 7 from Scopus, 5 from CINAHL, 0 from Cochrane Library, 1 from Google Scholar, and 2 from other sources. Of the 21 articles considered for inclusion, 10 randomized trials and 7 systematic reviews met the inclusion criteria.
	<sup>†</sup> The results for databases are sorted by relevancy based on customized

<sup>†</sup> The results for databases are sorted by relevancy based on customized search term algorithms. Algorithms for each database determine relevancy. The first 100 articles are reviewed in each search, and if

	relevant literature appears in the first 100 articles, we review an additional 100 articles. If relevant articles appear in these additional 100 articles, we then review another 100. We continue this pattern of review until we review a batch of 100 articles that contains no relevant literature. When this happens then the remaining articles are not reviewed due to a lack of relevancy.
Comments:	Per ACOEM Methodology, articles which are scored as low quality are not fully abstracted into a table as they do not result in material changes to evidence- based guidance.

Copyright ©2020 Reed Group, Ltd.

## Dieting No Recommendation.

## There is no recommendation for or against the use of dieting in the treatment of patients with depressive disorders.

#### Strength of Evidence – No Recommendation, Insufficient Evidence (I) Level of Confidence – Low Rationale: There are no quality studies regarding dieting to treat depression. Dieting has few adverse effects, is typically low cost unless a commercial program is implemented, has no quality evidence of efficacy and thus there is no recommendation. Please see Weight Loss for discussion of that recommendation. Evidence: A comprehensive literature search was conducted using PubMed, Scopus, CINAHL, Cochrane Library, and Google Scholar without date limits using the following terms: Diet, dieting, dietary program, nutrition, nutrition therapy, nutritional programs, food; depression, depressive disorder, major depressive disorder, MDD; controlled clinical trial, controlled trials, randomized controlled trial, randomized controlled trials, random allocation, random\*, randomized, randomization, randomly; systematic, systematic review, retrospective, prospective studies; not pediatric, not review, not adolescents, and not protocol. We found and reviewed 828 articles in PubMed, 45,768 in Scopus, 164 in CINAHL, 489 in Cochrane Library, 8690 in Google Scholar, and 63 from other sources<sup>†</sup>. We considered for inclusion 6 from PubMed, 0 from Scopus, 0 from CINAHL, 0 from Cochrane Library, 0 from Google Scholar, and 2 from other sources. Of the 8 articles considered for inclusion, 4 randomized trials and 4 systematic reviews met the inclusion criteria.

<sup>†</sup>The results for databases are sorted by relevancy based on customized search term algorithms. Algorithms for each database determine relevancy. The first 100 articles are reviewed in each search, and if relevant literature appears in the first 100 articles, we review an additional 100 articles. If relevant articles appear in these additional 100 articles, we then review another 100. We continue this pattern of review until we review a batch of 100 articles that contains no relevant literature. When this happens then the remaining articles are not reviewed due to a lack of relevancy.

Comments: Per ACOEM Methodology, articles which are scored as low quality are not fully abstracted into a table as they do not result in material changes to evidence-based guidance.

:

## **Behavioral and Psychological Interventions**

Cognitive behavioral therapy (CBT) has been used extensively to treat depression [542, 544, 559, 561, 576, 679-745]. It includes a variety of component therapies, including cognitive therapy, relaxation therapy, and various types of exposure therapy. However, exposure to CBT for depressive disorders that impact the workplace allows for a gradual return to work. In other words, the individual gradually increases the hours spent in the workplace until the individual is working full-time. It is not the same as exposure treatment, which occurs with either PTSD or OCD. A gradual return-to-work (RTW) plan for individuals with psychological conditions who have been absent from the workplace was discussed in the Introduction.

CBT has been used to treat depressive disorders, to address the depressive triad of cognitive misperceptions about oneself, the world, and the future. These ruminations are called cognitive distortions, which frequently increase the severity of a current Major Depressive Disorder episode. Specific components of CBT address cognitive distortions to help the individual gain perspective and to identify strategies to address issues as they arise. As noted in the Introduction module, CBT is typically provided in a short-term manner from 6-12 weeks with weekly appointments. However, CBT is provided by many different types of professionals who may or may not have training on workplace issues or know how to set RTW goals as part of treatment. Frequently, while the depressive disorder symptoms are treated, the workplace issues are not. This lack of addressing stay at work (SAW) or RTW is problematic because the perceived workplace barriers are not addressed in treatment. This may lead to longer workplace absences.

More recently, CBT has been studied as a specific workplace intervention. There are key components for CBT that must occur in order to reduce problematic types of thinking and to identify more productive ways to respond to perceived negative people, events, and situations.

With traditional CBT, the focus of treatment is on the interaction between thoughts and emotions, and how this interaction impacts on the individual's behaviors. CBT teaches the individual to recognize problematic emotions and thoughts in order to distinguish them from unproductive, ruminative thoughts. The person learns how to distinguish between types of unproductive thinking (e.g., catastrophizing, all-or-none thinking, over-generalization) and recognize when ruminative thinking is counterproductive. More specifically, CBT teaches how to break the ruminative thought cycle and to devise more effective ways to respond to ruminative thoughts and problematic situations. Typically, cognitive restructuring involves keeping a thought record to track ruminative automatic thoughts, and to identify more adaptive alternative responses. By doing so, the individual's mood becomes more positive because the person can reduce or stop unproductive worrying.

In addition to cognitive restructuring, behavioral activation is an additional active component of CBT. Behavioral activation requires the individual to schedule activities, such as exercise and social engagements, to help the individual to decrease the social withdrawal associated with

depressive disorders. In addition, these scheduled tasks are gradually increased to increase the individual's rewarding experiences. This type of intervention is associated with a gradual improvement in mood. Over time, the individual may experience increased motivation from improved mood.

As the individual improves, the individual is taught successive approximation. In this CBT technique, the individual learns how to break difficult or perceived overwhelming tasks into smaller steps so that the person is able to master these smaller steps by utilizing the skills needed to achieve the larger task.

More recently, empirical research has examined the impact of CBT for workplace interventions. This type of CBT is called work-focused CBT (w-CBT or CBT-w). There are common barriers that individuals with Depressive disorders perceive that impede the individual's return to work. These barriers can be divided into distinct categories: *individual issues* (e.g., personality or coping issues, individual perception of the workplace, severe Major Depressive Disorder with comorbid health conditions); *work* (e.g., workplace conflict, lack of support at work, and lack of guidance or training at work); and *healthcare* (e.g., insufficient mental health care and insufficient care from occupational physician).

With w-CBT, the individual's problematic thoughts and feelings are identified. The individual is taught cognitive restructuring regarding identified, perceived negative workplace situations, such as workplace conflict, as well as the individual's perceptions of inability to continue to work. Cognitive restructuring is helpful in assisting individual's stay at work or in returning to work.

As the individual masters behavioral activation in one's personal life, the focus then switches to address the issue of the individual's negative perception of work capacity. Once again, the individual schedules activities that relate to the workplace, such as learning about workplace resources or such as keeping track of the successful completion of daily workplace tasks. These tasks are gradually increased so that the individual begins to experience positive experiences within the workplace. This change may positively impact on the individual's perception of the workplace and increases motivation at work.

Frequently, employees struggle with large workplace projects or, if the organization has experienced downsizing, increased work responsibilities. If the individual struggles with specific workplace duties, then the task is broken into smaller steps so that the person identifies what actions to take to successfully complete the task.

When a w-CBT component is added to traditional CBT treatment, it is found to be more effective in reducing workplace absences, increasing worker workplace positivity, and addressing real or perceived workplace problems to help the individual better cope and problem-solve at work. Most importantly, these changes remained at 6 months, 1 year, and 2 years of follow-up. W-CBT specifically engages the individual to identify perceived barriers to SAW or RTW. W-CBT does not increase the length that CBT treatment is provided. The

treatment timeframe of 6-12 weeks remains the same. Instead, workplace issues are identified as part of the initial evaluation. Then, those issues are addressed as treatment goals. In addition, the individual is taught effective coping and problem-solving skills to increase resiliency in the workplace so that problems are addressed as they occur. Thus, when a workfocused component is added to CBT, it has been found that the individual returns to work sooner than with other types of treatment. The individual learns to utilize workplace resources to address workplace conflict to increase workplace positivity.

w-CBT utilizes the same graduated RTW plan for individuals who have been off of work with a depressive disorder for more than 3 months. However, there are no permanent restrictions or limitations associated with w-CBT. For individuals with a depressive disorder who remain working but struggle with various aspects of work, including reduced productivity, w-CBT can be provided while the individual continues to work.

Regarding other stakeholders' perceptions of factors that impede the individual's ability to stay at work or return to work after a workplace leave due to Major Depressive Disorder, there is agreement from all stakeholders that personality and coping issues as well as severity of the Major Depressive Disorder play a role in negatively impacting on workplace functioning. However, workplace supervisors tend to emphasize the need for the employee to obtain mental health treatment, but that treating professionals must address the issues that arise in the workplace due the employee's perception of the workplace as well as improving problemsolving at work in setting RTW goals. Occupational physicians report that safety issues and the lack of support in the workplace are the most important treatment issues to address.

Consequently, it is essential for all stakeholders to understand the primary issues that relate to presenteeism as well as workplace absences. In this way, the goals of SAW and RTW are better supported.

There are identified issues that relate to the individual taking repeated workplace absences related to mental health conditions. However, many of those issues are psychosocial issues that are subjective in nature. The most common issues that either impede RTW with a Depressive disorder or are involved in subsequent workplace leave are: supervisor conflict, negative treatment outcome expectation, negative RTW expectation, and negative perception of self-efficacy regarding workplace functioning. Psychosocial issues have been discussed in the Introduction module previously. It is important to identify the presence of psychosocial issues since they are the primary factors that impact on SAW and RTW. These are the issues to address within w-CBT. While psychosocial issues are not psychological conditions, they are the concerns that are consistently found to interfere with treatment outcome and returning to work.

Some individuals who have been diagnosed with a Depressive disorder and may also have a comorbid physical condition. Comorbid Depressive disorders and physical condition can, at times, result in more frequent workplace absences, particularly if the physical condition causes significant impairment in physical functioning. When an individual with a Depressive disorder

has a serious comorbid physical condition, the individual can be taught CBT strategies to cope with working and having a serious physical condition. However, there may be instances, where significant physical impairment in functioning exists, such as when a person is receiving chemotherapy or has a terminal illness. The Depressive disorder can still be addressed, but the individual may need to take workplace leave to address the lack of physical tolerance and capacity.

Computer-assisted cognitive behavioral therapy has been studied [557, 559, 731, 735, 737, 746-796].

**Cognitive Behavioral Therapy Moderately Recommended.** 

The use of cognitive behavioral therapy is moderately recommended for the treatment of patients with depressive disorders.

Strength of Evidence – Moderately Recommended, Evidence (B) Level of Confidence – High

#### **CBT: Computer-Assisted Cognitive Therapy**

The use of computer-assisted cognitive therapy is moderately recommended for the treatment of patients with depressive disorders.

Strength of Evidence – Moderately Recommended, Evidence (B) Level of Confidence – Moderate

**CBT: Acceptance and Commitment Therapy or Interpersonal Therapy** 

The use of acceptance and commitment therapy or interpersonal therapy is moderately recommended for the treatment of patients with depressive disorders.

Strength of Evidence – Moderately Recommended, Evidence (B) Level of Confidence – Moderate

### **CBT: Combined Use with an Antidepressant**

The combined use of CBT and an anti-depressant is moderately recommended for the treatment of patients with depressive disorders.

```
Strength of Evidence – Moderately Recommended, Evidence (B)
Level of Confidence – Moderate
```

Indications:

Depressive disorder sufficient to require treatment. CBT may be first line treatment and is often used in addition to antidepressants. For severe depressive disorders, is generally used as adjunctive, rather than as a stand-alone treatment. There is moderate quality evidence supporting the efficacy of a combination of CBT and an antidepressant [696, 727].

Benefits:	Improvement in depressive symptoms, and one study suggests possible suicide prevention when combined with imipramine [687].
Harms:	Infrequent and negligible.
Frequency/Dose/Duration:	Variable regimens have been used. One 45-50 min psychotherapy session and one 1.5-hour mindfulness-skills training group every week for 16- 18 weeks [685, 708], but studies show continuation with CBT yields best results suggesting ongoing intervention is required to maintain gains [766].
Indications for Discontinuation:	Symptom resolution, non-compliance, lack of efficacy or adverse effects.
Rationale:	There are many types of CBT and many moderate quality studies suggesting efficacy of CBT for depressive disorders. However, quality evidence for any specific CBT type is variable, ranging from good to insufficient. CBT components with quality evidence allowing evidence- based guidance include Computer-Assisted Cognitive Therapy, Interpersonal Therapy & Acceptance and Commitment Therapy. Multiple moderate quality studies show efficacy of CBT compared to usual care [544, 699, 703, 708]. However, patient commitment to various CBT programs is necessary for success when treating depression and often the studies have high attrition rates. Some studies suggest that CBT reduces or prevents depressive relapse [542, 692]. There is a suggestion that individuals with high coping and self- efficacy skills respond better to CBT than others [707]. In one study, the combination of IPT and imipramine were associated with less suicidal ideation [687]. CBT has low adverse effects, is of moderate cost depending upon treatment type and duration, has evidence of efficacy for the treatment of mild to moderate depression, and thus, CBT is recommended, suggesting ongoing intervention is required to
Evidence:	maintain gains. A comprehensive literature search was conducted using PubMed, Scopus, CINAHL, Cochrane Library, and Google Scholar without date limits using the following terms: acceptance and commitment therapy; depression, depressive disorder, major depressive disorder, MDD; controlled clinical trial, controlled trials, randomized controlled trial, randomized controlled trials, random allocation, random*, randomized, randomization, randomly; systematic, systematic review, retrospective, prospective studies; not pediatric, not review, not adolescents, and not protocol. We found and reviewed 31 articles in PubMed, 210 in Scopus, 37 in CINAHL, 2 in Cochrane Library, 15,900 in Google Scholar, and 6 from other sources <sup>+</sup> . We considered for inclusion 8 from PubMed, 0 from Scopus, 0 from CINAHL, 0 from Cochrane Library, 0 from Google Scholar, and 6 from other sources. Of the 14 articles considered for inclusion, 11 randomized trials and 2 systematic reviews met the inclusion criteria. A comprehensive literature search was conducted using PubMed, Scopus, CINAHL, Cochrane Library, and Google Scholar without date limits using the following terms: Interpersonal Therapy, interpersonal psychotherapy, IPT; depression, depressive disorder, major depressive disorder, MDD; controlled clinical trial, controlled trials, randomized controlled trial, randomized controlled trials, randomized controlled trial, randomized, randomization, randomly; systematic, systematic review, netrospective, prospective studies; not pediatric, not review, not adolescents, and not protocol. We found and reviewed

688 articles in PubMed, 8577 in Scopus, 247 in CINAHL, 438 in Cochrane Library, 2770 in Google Scholar, and 82 from other sources<sup>+</sup>. We considered for inclusion 29 from PubMed, 9 from Scopus, 2 from CINAHL, 0 from Cochrane Library, 1 from Google Scholar, and 7 from other sources. Of the 48 articles considered for inclusion, 24 randomized trials and 24 systematic reviews met the inclusion criteria. A comprehensive literature search was conducted using PubMed, Scopus, CINAHL, Cochrane Library, and Google Scholar without date limits using the following terms: Cognitive Therapy, Cognitive Behavioral Therapy; depression, depressive disorder, major depressive disorder, MDD; controlled clinical trial, controlled trials, randomized controlled trial, randomized controlled trials, random allocation, random\*, randomized, randomization, randomly; systematic, systematic review, retrospective, prospective studies; not pediatric, not review, not adolescents, and not protocol. We found and reviewed 2565 articles in PubMed, 13,469 in Scopus, 933 in CINAHL, 1440 in Cochrane Library, 14,100 in Google Scholar, and 35 from other sources<sup>+</sup>. We considered for inclusion 31 from PubMed, 6 from Scopus, 6 from CINAHL, 7 from Cochrane Library, 0 from Google Scholar, and 35 from other sources. Of the 85 articles considered for inclusion, 57 randomized trials and 18 systematic reviews met the inclusion criteria.

A comprehensive literature search was conducted using PubMed, Scopus, CINAHL, Cochrane Library, and Google Scholar without date limits using the following terms: computer cognitive therapy, internet cognitive therapy, computer cognitive behavior therapy, internet cognitive behavior therapy; depression, depressive disorder, major depressive disorder, MDD; controlled clinical trial, controlled trials, randomized controlled trial, randomized controlled trials, random allocation, random\*, randomized, randomization, randomly; systematic, systematic review, retrospective, prospective studies; not pediatric, not review, not adolescents, and not protocol. We found and reviewed 267 articles in PubMed, 384 in Scopus, 325 in CINAHL, 16 in Cochrane Library, 4,270 in Google Scholar, and 10 from other sources<sup>+</sup>. We considered for inclusion 58 from PubMed, 0 from Scopus, 0 from CINAHL, 0 from Cochrane Library, 0 from Google Scholar, and 10 from other sources. Of the 68 articles considered for inclusion, 56 randomized trials and 11 systematic reviews met the inclusion criteria.

<sup>+</sup> The results for databases are sorted by relevancy based on customized search term algorithms. Algorithms for each database determine relevancy. The first 100 articles are reviewed in each search, and if relevant literature appears in the first 100 articles, we review an additional 100 articles. If relevant articles appear in these additional 100 articles, we then review another 100. We continue this pattern of review until we review a batch of 100 articles that contains no relevant literature. When this happens then the remaining articles are not reviewed due to a lack of relevancy.

Comments:

Per ACOEM Methodology, articles which are scored as low quality are not fully abstracted into a table as they do not result in material changes to evidence-based guidance.

## **Bibliotherapy/Cognitive Bibliotherapy Recommended.**

# The use of bibliotherapy/cognitive bibliotherapy is recommended for the treatment of patients with depressive disorders.

## Strength of Evidence – Recommended, Insufficient Evidence (I) Level of Confidence – Low

Indications:	Depressive disorder sufficient to require treatment. CBT may be first line treatment and is often used in addition to antidepressants. For severe depressive disorders, is generally used as adjunctive, rather than as a stand-alone treatment. There is moderate quality evidence supporting the efficacy of a combination of CBT and an anti- depressant [696, 727].
Benefits:	Improvement in depressive symptoms, and one study suggests possible suicide prevention when combined with imipramine [687].
Harms:	Infrequent and negligible.
Frequency/Dose/Duration:	Variable regimens have been used. One 45-50 min psychotherapy session and one 1.5-hour mindfulness-skills training group every week for 16-18 weeks [685, 708], but studies show continuation with CBT yields best results suggesting ongoing intervention is required to maintain gains [766].
Indications for Discontinuation:	Symptom resolution, non-compliance, lack of efficacy or adverse effects.
Rationale:	There are many types of CBT and many moderate quality studies suggesting efficacy of CBT for depressive disorders. However, quality evidence for any specific CBT type is variable, ranging from good to insufficient. CBT components with quality evidence allowing evidence- based guidance include Computer-Assisted Cognitive Therapy, Cognitive Bibliotherapy, Interpersonal Therapy, and Acceptance and Commitment Therapy. Multiple moderate quality studies show efficacy of CBT compared to usual care [544, 699, 703, 708]. However, patient commitment to various CBT programs is necessary for success when treating depression and often the studies have high attrition rates. Some studies suggest that CBT reduces or prevents depressive relapse [542, 692]. There is a suggestion that individuals with high coping and self-efficacy skills respond better to CBT than others [707]. In one study, the combination of IPT and imipramine were associated with less suicidal ideation [687]. CBT has low adverse effects, is of moderate cost depending upon treatment type and duration, has evidence of efficacy for the treatment of mild to moderate depression, and thus, CBT is recommended, suggesting ongoing intervention is required to maintain gains.
Evidence:	A comprehensive literature search was conducted using PubMed, Scopus, CINAHL, Cochrane Library, and Google Scholar without date limits using the following terms: bibliotherapy, therapeutic storytelling; depression, depressive disorder, major depressive disorder, MDD; controlled clinical trial, controlled trials, randomized controlled trial, randomized controlled trials, random allocation, random*, randomized, randomization, randomly; systematic,

systematic review, retrospective, prospective studies; not pediatric, not review, not adolescents, and not protocol. We found and reviewed 47 articles in PubMed, 508 in Scopus, 22 in CINAHL, 40 in Cochrane Library, 3,500 in Google Scholar, and 137 from other sources<sup>+</sup>. We considered for inclusion 6 from PubMed, 2 from Scopus, 4 from CINAHL, 0 from Cochrane Library, 0 from Google Scholar, and 5 from other sources. Of the 17 articles considered for inclusion, 10 randomized trials and 5 systematic reviews met the inclusion criteria.

<sup>†</sup> The results for databases are sorted by relevancy based on customized search term algorithms. Algorithms for each database determine relevancy. The first 100 articles are reviewed in each search, and if relevant literature appears in the first 100 articles, we review an additional 100 articles. If relevant articles appear in these additional 100 articles, we then review another 100. We continue this pattern of review until we review a batch of 100 articles that contains no relevant literature. When this happens then the remaining articles are not reviewed due to a lack of relevancy. Per ACOEM Methodology, articles which are scored as low quality are not fully abstracted into a table as they do not result in material changes to evidence-based guidance.

Comments:

Short-term Psychodynamic Psychotherapy Moderately Recommended.

## The use of short-term psychodynamic psychotherapy is moderately recommended for the treatment of patients with depressive disorders.

#### Indications: Depressive disorder sufficient to require treatment. Short-term psychodynamic psychotherapy may be first line treatment and is often used in addition to antidepressants. For severe depressive disorders, is generally used as adjunctive to medications [862] rather than as a stand-alone treatment. Benefits: Improvement in depressive symptoms, and one study suggested reduced depression recurrence over 4 years [860]. Harms: Negligible. Frequency/Dose/Duration: May be in-person sessions or internet based [861]. Begin at 8 sessions. May need additional prescriptions of additional blocks of 8 sessions based on incremental functional gain. Among the quality trials, there are highly variable numbers of sessions used, e.g., the highest quality trial used 20 sessions, once per week over 5-6 months (confrontation, clarification, and interpretation) as did a few other trials [846, 847]. Other quality studies also used 8 sessions [851, 854]. Yet others used 15-30 [856], 16 [852, 854], 40 [855], and the highest being 2-3/wk for up to 3 years [848]. Evidence of increase efficacy with increased numbers of appointments is poor with some evidence suggesting better efficacy with 8 appointments [854, 863], suggesting a need to treat for short term and determine whether additional treatments is warranted. Indications for Discontinuation: Symptom resolution, non-compliance, lack of efficacy or adverse effects. Rationale: There are multiple moderate quality trials suggesting efficacy that include various durations of short-term psychodynamic psychotherapy [690, 705, 846, 848, 852-856, 860-864]. Equivalency to fluoxetine has been suggested [864]. Short-term psychodynamic psychotherapy has low adverse effects, is low to moderate to high cost depending upon numbers of treatments and treatment duration, has quality evidence of efficacy, and thus is recommended. Evidence: A comprehensive literature search was conducted using PubMed, Scopus, CINAHL, Cochrane Library, and Google Scholar without date limits using the following terms: Insight Oriented Therapies, Psychodynamic Psychotherapy; depression, depressive disorder, major depressive disorder, MDD; controlled clinical trial, controlled trials, randomized controlled trial, randomized controlled trials, random allocation, random\*, randomized, randomization, randomly; systematic, systematic review, retrospective, prospective studies; not pediatric, not review, not adolescents, and not protocol. We found and reviewed 38 articles in PubMed, 478 in Scopus, 59 in CINAHL, 24 in Cochrane Library, 856 in Google Scholar, and 17 from other sources<sup>†</sup>. We considered for inclusion 10 from PubMed, 16 from Scopus, 5 from CINAHL, 0 from Cochrane Library, 0 from Google

### Strength of Evidence – Moderately Recommended, Evidence (B) Level of Confidence – Moderate

Scholar, and 17 from other sources. Of the 48 articles considered for inclusion, 33 randomized trials and 8 systematic reviews met the inclusion criteria.

<sup>+</sup> The results for databases are sorted by relevancy based on customized search term algorithms. Algorithms for each database determine relevancy. The first 100 articles are reviewed in each search, and if relevant literature appears in the first 100 articles, we review an additional 100 articles. If relevant articles appear in these additional 100 articles, we then review another 100. We continue this pattern of review until we review a batch of 100 articles that contains no relevant literature. When this happens then the remaining articles are not reviewed due to a lack of relevancy.
Per ACOEM Methodology, articles which are scored as low quality are not fully abstracted into a table as they do not result in material changes to evidence-based guidance.

Comments:

Problem-Solving Therapy No Recommendation.

## There is no recommendation for or against the use of problem-solving therapy in the treatment of patients with depressive disorders.

## Strength of Evidence – No Recommendation, Insufficient Evidence (I) Level of Confidence – Low

Rationale:	There are a few quality trials. The highest quality trial suggested equivalency to medication and no synergistic effect [884]. Another suggested a 32% reduced incidence of MDD among those with subclinical depressive symptoms [563]. Yet, how to actualize this type of finding is unclear. Other trials are negative [885, 886, 888]. Thus, there is a significant conflict in the literature regarding potential efficacy and thus there is no recommendation.
Evidence:	A comprehensive literature search was conducted using PubMed, Scopus, CINAHL, Cochrane Library, and Google Scholar without date limits using the following terms: Problem solving therapy, problem solving; depression, depressive disorder, major depressive disorder, MDD; controlled clinical trial, controlled trials, randomized controlled trial, randomized controlled trials, random allocation, random*, randomized, randomization, randomly; systematic, systematic review, retrospective, prospective studies; not pediatric, not review, not adolescents, and not protocol. We found and reviewed 354 articles in PubMed, 1387 in Scopus, 316 in CINAHL, 169 in Cochrane Library, 15200 in Google Scholar, and 5 from other sources. <sup>+</sup> We considered for inclusion 26 from PubMed, 3 from Scopus, 8 from CINAHL, 0 from Cochrane Library, 0 from Google Scholar, and 5 from other sources. Of the 42 articles considered for inclusion, 15 randomized trials and 27 systematic reviews met the inclusion criteria.
Comments:	<ul> <li><sup>†</sup> The results for databases are sorted by relevancy based on customized search term algorithms. Algorithms for each database determine relevancy. The first 100 articles are reviewed in each search, and if relevant literature appears in the first 100 articles, we review an additional 100 articles. If relevant articles appear in these additional 100 articles, we then review another 100. We continue this pattern of review until we review a batch of 100 articles that contains no relevant literature. When this happens then the remaining articles are not reviewed due to a lack of relevancy.</li> <li>Per ACOEM Methodology, articles which are scored as low quality are not fully abstracted into a table as they do not result in material changes to evidence-based guidance.</li> </ul>

Peer Support No Recommendation.

# There is no recommendation for or against the use of peer support in the treatment of patients with depressive disorders.

## Strength of Evidence – No Recommendation, Insufficient Evidence (I) Level of Confidence – Low

Rationale:	There are few moderate-quality studies and all have significant weaknesses. All are affected by either wait-listed control bias [550, 898, 900] or usual care bias [902]. Outcomes despite these biases in favor of finding differences are modest. Thus, there is no recommendation.
Evidence:	A comprehensive literature search was conducted using PubMed, Scopus, CINAHL, Cochrane Library, and Google Scholar without date limits using the following terms: Peer Support, Social Support, Peer Counseling; depression, depressive disorder, major depressive disorder, MDD; controlled clinical trial, controlled trials, randomized controlled trial, randomized controlled trials, random allocation, random*, randomized, randomization, randomly; systematic, systematic review, retrospective, prospective studies; not pediatric, not review, not adolescents, and not protocol. We found and reviewed 66 articles in PubMed, 1154 in Scopus, 93 in CINAHL, 1 in Cochrane Library, 4970 in Google Scholar, and 0 from other sources <sup>†</sup> . We considered for inclusion 16 from PubMed, 0 from Scopus, 0 from CINAHL, 0 from Cochrane Library, 2 from Google Scholar, and 0 from other sources. Of the 18 articles considered for inclusion, 6 randomized trials and 12 systematic reviews met the inclusion criteria.
Comments:	<sup>†</sup> The results for databases are sorted by relevancy based on customized search term algorithms. Algorithms for each database determine relevancy. The first 100 articles are reviewed in each search, and if relevant literature appears in the first 100 articles, we review an additional 100 articles. If relevant articles appear in these additional 100 articles, we then review another 100. We continue this pattern of review until we review a batch of 100 articles that contains no relevant literature. When this happens then the remaining articles are not reviewed due to a lack of relevancy. Per ACOEM Methodology, articles which are scored as low quality are not fully abstracted into a table as they do not result in material changes to evidence- based guidance.

Psychosocial Adjunctive Methods No Recommendation.

There is no recommendation for or against the use of psychosocial adjunctive methods in the treatment of patients with depressive disorders.

Strength of Evidence – No Recommendation, Insufficient Evidence (I) Level of Confidence – Low

Rationale:	There are no quality studies of psychosocial adjunctive methods for treatment of depressive disorders and thus there is no recommendation.
Evidence:	A comprehensive literature search was conducted using PubMed, Scopus, CINAHL, Cochrane Library, and Google Scholar without date limits using the following terms: Psychosocial Adjunctive Methods, Psychosocial Support Systems; depression, depressive disorder, major depressive disorder, MDD; controlled clinical trial, controlled trials, randomized controlled trial, randomized controlled trials, random allocation, random*, randomized, randomization, randomly; systematic, systematic review, retrospective, prospective studies; not pediatric, not review, not adolescents, and not protocol. We found and reviewed 9 articles in PubMed, 20 in Scopus, 0 in CINAHL, 8533 in Cochrane Library, 1400 in Google Scholar, and 0 from other sources <sup>†</sup> . We considered for inclusion 0 from PubMed, 2 from Scopus, 0 from CINAHL, 1 from Cochrane Library, 0 from Google Scholar, and 1 from other sources. Of the 4 articles considered for inclusion, 0 randomized trials and 4 systematic reviews met the inclusion criteria.
	<sup>+</sup> The results for databases are sorted by relevancy based on customized search term algorithms. Algorithms for each database determine relevancy. The first 100 articles are reviewed in each search, and if relevant literature appears in the first 100 articles, we review an additional 100 articles. If relevant articles appear in these additional 100 articles, we then review

another 100. We continue this pattern of review until we review a batch of 100 articles that contains no relevant literature. When this happens then the

remaining articles are not reviewed due to a lack of relevancy.

Suicide prevention encompasses many modes. Treatments for suicide prevention can include cognitive therapy [903], suicide prevention training programs [904, 905], electroconvulsive therapy [906, 907], antidepressants such as lithium [908-910], vitamins [911], intervention programs such as visiting therapists and discussing suicide prevention strategies [912, 913], medical and educational care from home health organizations [914-917], etc. Multiple randomized controlled trials have attempted to evaluate suicidal behaviors and prevention among those with depressive disorders [903, 911, 913, 916, 918].

#### Suicide Prevention Recommended.

#### Suicide prevention is recommended for the treatment of patients with depressive disorders.

Indications:	MDD, particularly if there has been suicidal ideation, suicide attempt(s) and/or past suicidality. Threshold for implementation among those with mild depressive symptoms should be low, particularly if suicidal ideation discovered.
Benefits: Harms:	Reduction in suicidality, suicide attempts and potentially suicides. Negligible
Frequency/Dose/Duration:	Three 60- to 90-min sessions on a weekly basis and a 4 <sup>th</sup> session if necessary of Attempted Suicide Short Intervention Program (ASSIP) [912].
Indications for Discontinuation:	Sufficient resolution of depressive symptoms and/or suicide risk, completion of course, non-compliance.
Rationale:	Most quality trials have multiple co-interventions, precluding assessment of what is effective for suicide prevention [916, 918, 919]. However, some evidence suggests the ability to prevent suicide attempts [903, 912]. The cognitive therapy employed by Brown et al. [903] reduced suicide attempts 42%. Suicide prevention is an important public health goal. It has negligible cost, some evidence of efficacy and is thus recommended.
Evidence:	A comprehensive literature search was conducted using PubMed, Scopus, CINAHL, Cochrane Library, and Google Scholar without date limits using the following terms: Suicide prevention; depression, depressive disorder, major depressive disorder, MDD; controlled clinical trial, controlled trials, randomized controlled trial, randomized controlled trials, random allocation, random*, randomized, randomization, randomly; systematic, systematic review, retrospective, prospective studies; not pediatric, not review, not adolescents, and not protocol. We found and reviewed 384 articles in PubMed, 3702 in Scopus, 251 in CINAHL, 8 in Cochrane Library, 7690 in Google Scholar, and 1 from other sources. † We considered for inclusion 13 from PubMed, 11 from Scopus, 11 from CINAHL, 0 from Cochrane Library, 0 from Google Scholar, and 1 from other sources. Of the 36 articles considered for inclusion, 14 randomized trials and 11 systematic reviews met the inclusion criteria.

Strength of Evidence – Recommended, Insufficient Evidence (I) Level of Confidence – Low <sup>+</sup> The results for databases are sorted by relevancy based on customized search term algorithms. Algorithms for each database determine relevancy. The first 100 articles are reviewed in each search, and if relevant literature appears in the first 100 articles, we review an additional 100 articles. If relevant articles appear in these additional 100 articles, we then review another 100. We continue this pattern of review until we review a batch of 100 articles that contains no relevant literature. When this happens then the remaining articles are not reviewed due to a lack of relevancy.
Per ACOEM Methodology, articles which are scored as low quality are not fully abstracted into a table as they do not result in material changes to evidence-based guidance.

Comments:

Mind-Body Interventions No Recommendation.

## There is no recommendation for or against the use of mind-body interventions in the treatment of patients with depressive disorders.

## Strength of Evidence – No Recommendation, Insufficient Evidence (I) Level of Confidence – Low

Rationale:	There are few quality studies of mind/body interventions, with all quality studies having significant weaknesses (e.g., usual care biases and small sample sizes), the larger study suggested a lack of benefit and thus, the literature shows no clear evidence of efficacy [924, 925]. Therefore, there is no recommendation.
Evidence:	A comprehensive literature search was conducted using PubMed, Scopus, CINAHL, Cochrane Library, and Google Scholar without date limits using the following terms: Mind-body therapies, mind body therapy, mind body techniques, mind body intervention, mind body interventions, mind-body intervention; depression, depressive disorder, major depressive disorder, MDD; controlled clinical trial, controlled trials, randomized controlled trial, randomized controlled trials, random allocation, random*, randomized, randomization, randomly; systematic, systematic review, retrospective, prospective studies; not pediatric, not review, not adolescents, and not protocol. We found and reviewed 522 articles in PubMed, 220 in Scopus, 56 in CINAHL, 461 in Cochrane Library, 70 in Google Scholar, and 0 from other sources. We considered for inclusion 9 from PubMed, 0 from Scopus, 0 from CINAHL, 0 from Cochrane Library, 0 from Google Scholar, and 0 from other sources. Of the 9 articles considered for inclusion, 8 randomized trials and 1 systematic review met the inclusion criteria.
Comments:	<ul> <li><sup>†</sup> The results for databases are sorted by relevancy based on customized search term algorithms. Algorithms for each database determine relevancy. The first 100 articles are reviewed in each search, and if relevant literature appears in the first 100 articles, we review an additional 100 articles. If relevant articles appear in these additional 100 articles, we then review another 100. We continue this pattern of review until we review a batch of 100 articles that contains no relevant literature. When this happens then the remaining articles are not reviewed due to a lack of relevancy.</li> <li>Per ACOEM Methodology, articles which are scored as low quality are not fully abstracted into a table as they do not result in material changes to evidence-based guidance.</li> </ul>

## Mindfulness Therapy Recommended.

## Mindfulness therapy is recommended for the treatment of patients with depressive disorders.

## Strength of Evidence – Recommended, Insufficient Evidence (I) Level of Confidence – Low

Indications: Benefits: Harms: Frequency/Dose/Duration: Indications for Discontinuation: Rationale:	Individuals with depressive symptoms Improvement in depression symptoms. Negligible Weekly 2.5-hour sessions of Mindfulness therapy Symptom resolution or lack of efficacy There are multiple moderate quality studies of mind/body interventions that suggest efficacy, although many trials had numerous co-interventions. One study showed improvement in PTSD symptoms in combat veterans using Mind/Body Interventions over Present Centered Group Therapy [965]. Another study suggested improvement in PTSD symptoms and sleep quality but no improvement in depressive symptoms or overall quality of life [966], and in Oman 2013, self-efficacy improved. However, one study found lack of efficacy [967] but the other quality studies show improvement in PTSD symptoms. Mind/Body Interventions have low adverse effects, are moderately costly depending upon treatment duration, have some evidence of efficacy and thus are recommended for PTSD. There is no recommendation for art therapy, music therapy, spiritual based interventions, as there is no quality evidence of efficacy.
Evidence:	A comprehensive literature search was conducted using PubMed, Scopus, CINAHL, Cochrane Library, and Google Scholar without date limits using the following terms: Mindfulness, mindfulness therapy; depression, depressive disorder, major depressive disorder, MDD; controlled clinical trial, controlled trials, randomized controlled trial, randomized controlled trials, random allocation, random*, randomized, randomization, randomly; systematic, systematic review, retrospective, prospective studies; not pediatric, not review, not adolescents, and not protocol. We found and reviewed 149 articles in PubMed, 2196 in Scopus, 219 in CINAHL, 8 in Cochrane Library, 2340 in Google Scholar, and 7 from other sources. † We considered for inclusion 11 from PubMed, 14 from Scopus, 15 from CINAHL, 1 from Cochrane Library, 3 from Google Scholar, and 7 from other sources. Of the 51 articles considered for inclusion, 26 randomized trials and 25 systematic reviews met the inclusion criteria.

100 articles that contains no relevant literature. When this happens then the

remaining articles are not reviewed due to a lack of relevancy.

#### Comments:

Per ACOEM Methodology, articles which are scored as low quality are not fully abstracted into a table as they do not result in material changes to evidence-based guidance.

Disease Management Programs No Recommendation.

## There is no recommendation for or against the use of disease management programs for the treatment of patients with depressive disorders.

## Strength of Evidence – No Recommendation, Insufficient Evidence (I) Level of Confidence – Low

Rationale:	Nearly all trials have either usual care biases [539, 545, 972, 973, 975- 980, 982, 983, 985, 986, 988, 1004] or wait-listed control biases [981, 984]. The only exception was one trial which reported no significant efficacy [974]. Specific disease management programs thus carry no recommendation; however, the principles of providing the best care for the patient do naturally apply.
Evidence:	A comprehensive literature search was conducted using PubMed, Scopus, CINAHL, Cochrane Library, and Google Scholar without date limits using the following terms: disease management, disease management program; depression, depressive disorder, major depressive disorder, MDD; controlled clinical trial, controlled trials, randomized controlled trial, randomized controlled trials, random allocation, random*, randomized, randomization, randomly; systematic, systematic review, retrospective, prospective studies; not pediatric, not review, not adolescents, and not protocol. We found and reviewed 1,123 articles in PubMed, 9,878 in Scopus, 126 in CINAHL, 364 in Cochrane Library, 786 in Google Scholar, and 5 from other sources <sup>†</sup> . We considered for inclusion 38 from PubMed, 0 from Scopus, 0 from CINAHL, 0 from Cochrane Library, 0 from Google Scholar, and 5 from other sources. Of the 43 articles considered for inclusion, 38 randomized trials and 5 systematic reviews met the inclusion criteria.
Comments:	<ul> <li><sup>†</sup> The results for databases are sorted by relevancy based on customized search term algorithms. Algorithms for each database determine relevancy. The first 100 articles are reviewed in each search, and if relevant literature appears in the first 100 articles, we review an additional 100 articles. If relevant articles appear in these additional 100 articles, we then review another 100. We continue this pattern of review until we review a batch of 100 articles that contains no relevant literature. When this happens then the remaining articles are not reviewed due to a lack of relevancy.</li> <li>Per ACOEM Methodology, articles which are scored as low quality are not fully abstracted into a table as they do not result in material changes to evidence-based guidance.</li> </ul>

Emotional Freedom Therapy No Recommendation.

There is no recommendation for or against the use of emotional freedom therapy in the treatment of patients with depressive disorders.

## Strength of Evidence – No Recommendation, Insufficient Evidence (I) Level of Confidence – Low

Rationale: Evidence:	There is only one small trial [689] of 17 subjects; thus, there is no recommendation for emotional freedom techniques. A comprehensive literature search was conducted using PubMed, Scopus, CINAHL, Cochrane Library, and Google Scholar without date limits using the following terms: Emotional Freedom Techniques; depression, depressive disorder, major depressive disorder, MDD; controlled clinical trial, controlled trials, randomized controlled trial, randomized controlled trials, random allocation, random*, randomized, randomization, randomly; systematic, systematic review, retrospective, prospective studies; not pediatric, not review, not adolescents, and not protocol. We found and reviewed 17 articles in PubMed, 38 in Scopus, 12 in CINAHL, 2 in Cochrane Library, 4410 in Google Scholar, and 0 from other sources <sup>†</sup> . We considered for inclusion 2 from PubMed, 1 from Scopus, 0 from CINAHL, 0 from Cochrane Library, 0 from Google Scholar, and 0 from other sources. Of the 3 articles considered for inclusion, 2 randomized trials and 1 systematic review met the inclusion criteria.
	<sup>†</sup> The results for databases are sorted by relevancy based on customized search term algorithms. Algorithms for each database determine relevancy. The first 100 articles are reviewed in each search, and if relevant literature appears in the first 100 articles, we review an additional 100 articles. If relevant articles appear in these additional 100 articles, we then review another 100. We continue this pattern of review until we review a batch of 100 articles that contains no relevant literature. When this happens then the remaining articles are not reviewed due to a lack of relevancy.
Comments:	Per ACOEM Methodology, articles which are scored as low quality are not fully abstracted into a table as they do not result in material changes to evidence- based guidance.

:

#### Social Media and Computer Use

Excessive social media use has been associated with depressive symptoms [1007]. Excessive computer use has also been associated with obesity and physical inactivity, both of which have been associated with depressive symptoms [1007-1011]. In a study of 442 young adults, overuse or "pathological" use of social networking sites was associated with negative outcomes as mediated by self-regulation, jealousy, social comparison, aggression and depression [1007]. Another study of 1,787 young adults (ages 19-32 years) found an approximately 3-fold risk of depression among the highest quartile of social media users [1008]. Another study of 1,749 young adults found problematic social media use was associated with a 9% increased risk of depression [1011]. In a one-year longitudinal study of the effects of social networking sites (SNS), "social capital" was associated such that low social capital groups had worse outcomes, including increased depression [1009]. In a systematic review, online social networking was noted to be complex and may have both positive and negative impacts on well-being [1010].

There are no quality randomized controlled trials involving reductions or alterations in social media use and measures of depression. Addressing excessive or problematic social media use may be warranted for patients with depressive symptoms.

## **Medications**

There are many classes of anti-depressant medications used to treat depressive disorders. These include atypical anti-depressants, monoamine oxidase inhibitors, selective serotonin reuptake inhibitors (SSRIs), selective serotonin and norepinephrine reuptake inhibitors (SNRIs), and tricyclic antidepressants (TCAs).

### Antidepressants

#### Moderately Recommended.

Antidepressants are moderately recommended for the treatment of patients with depressive disorders.

### Strength of Evidence – Moderately Recommended, Evidence (B) Level of Confidence – High

Indications:

Depressive disorder sufficient to require medication. May be prescribed in conjunction with other treatments, especially CBT which in many trials has comparable efficacy [728, 732, 733], psychotherapy [850, 864] and exercise. Selection of an anti-depressant is typically dependent on several factors, including concomitant symptoms to potentially address simultaneously (e.g., sleep disturbance), anticipated potential for adverse effects, prior adverse effects, comorbid psychiatric morbidity (e.g., anxiety), other medical disorders, and cost [1012, 1013]. Another option is to query the <u>family history</u> and information regarding what medication relatives have found most useful in the treatment of depression.

Benefits:	Improvements in depressive symptoms, improved function, potential to reduce suicide risk, and improvements in other symptoms
Harms:	accompanying depression. SSRIs (including citalopram, escitalopram, fluoxetine, fluvoxamine, paroxetine, sertraline, etc.): Common adverse effects observed for the use of selective serotonin reuptake inhibitors can include sleep disturbances, nausea, diarrhea, headache, dizziness, fatigue, sexual dysfunction. Some patients experience weight gain, increased risk of non-vertebral fractures or bleeding. Abrupt discontinuation of SSRIs can cause anxiety, mood destabilization, insomnia, dizziness, nausea, vomiting, or even electric-shock sensations [1014].
	Citalopram: Restlessness and sleep disturbances, vivid dreams, diarrhea, headache, dizziness, fatigue, sexual dysfunction, weight gain, hyponatremia, possible increased risk of nonvertebral fractures, bleeding. Symptoms of abrupt discontinuation include: nervousness, anxiety, irritability, electric-shock sensations, bouts of tearfulness or crying, dizziness, lightheadedness, insomnia, confusion, trouble concentrating, nausea, vomiting, pregnancy risk class C [1014].
	Escitalopram: Restlessness and sleep disturbances, vivid dreams, diarrhea, headache, dizziness, fatigue, sexual dysfunction, weight gain, hyponatremia, possible increased risk of nonvertebral fractures, bleeding. Symptoms of abrupt discontinuation include: nervousness, anxiety, irritability, electric-shock sensations, bouts of tearfulness or crying, dizziness, lightheadedness, insomnia, confusion, trouble concentrating, nausea, vomiting, pregnancy risk class C [1014].
	Fluoxetine: More serious adverse effects include: worsening of depression, serious allergic reactions, irregular heartbeats, hyponatremia, bleeding, suicidal ideation as well as mania in patients with bipolar disorder. Common minor adverse effects include: sleepiness, nervousness, insomnia, dizziness, nausea, tremor, skin rash, constipation, upset stomach, loss of appetite, headache, dry mouth, diaphoresis and weight loss. Abrupt termination of Fluoxetine may cause adverse gastrointestinal effects including cramping, nausea, vomiting, diarrhea as well as flu-like symptoms, loss of appetite, lightheadedness, fatigue, headache, dizziness, insomnia, sexual dysfunction and weight gain. Pregnancy risk class C.
	Fluvoxamine: Nausea, vomiting, drowsiness, dizziness, loss of appetite, trouble sleeping, weakness, and sweating may occur. The least common or rare side effects include: easily bruising, shaking, sexual problems, fainting, black stool, seizures, eye or vision problems, serotonin syndrome, increased heartrate, hallucinations, prolonged erections, or allergic reactions [1015].
	Paroxetine: More serious adverse effects include: worsening of depression, serious allergic reactions, irregular heartbeats, hyponatremia, bleeding, suicidal ideation as well as mania in bipolar

patients. Common minor adverse effects include: sleepiness, nervousness, insomnia, dizziness, nausea, tremor, skin rash, constipation, upset stomach, loss of appetite, headache, dry mouth, diaphoresis and weight loss. Abrupt termination of Paroxetine may cause adverse gastrointestinal effects including cramping, nausea, vomiting, diarrhea as well as flu-like symptoms, loss of appetite, lightheadedness, fatigue, headache, dizziness, insomnia, sexual dysfunction and weight gain. Compared to other SSRIs, Paroxetine has a higher incidence of severe withdrawal symptoms due to a shorter relative half-life. Pregnancy risk class D.

Sertraline: Worsening depression, allergic reactions, irregular heartbeat, hyponatremia, bleeding, suicidal ideation as well as mania in bipolar patients. Common minor adverse effects include: sleepiness, nervousness, insomnia, dizziness, nausea, tremor, skin rash, constipation, upset stomach, loss of appetite, headache, dry mouth, diaphoresis and weight loss. Abrupt termination of Sertraline may cause adverse gastrointestinal effects including cramping, nausea, vomiting, diarrhea as well as flu-like symptoms, loss of appetite, lightheadedness, fatigue, headache, dizziness, insomnia and memory loss.

SNRIs (including duloxetine, desvenlafaxine, milnacipran, reboxetine, venlafaxine, etc.): Common adverse effect is a dose-dependent increase in blood pressure [1014].

Duloxetine: SNRIs can cause a dose-dependent increase in blood pressure [1014].

Venlafaxine: Increased sweating, tachycardia, and urinary retention, nausea, vomiting, increased blood pressure. Symptoms of abrupt discontinuation are common especially due to short half-life and include: withdrawal symptoms increase in blood pressure, False-positive urine immunoassay screening tests for phencyclidine (PCP) and amphetamine, prolonged QT interval. Pregnancy risk category C [1016].

TCAs (including amoxapine, amineptine, amitriptyline, clomipramine, desipramine, dothiepin, doxepin, imipramine, maprotiline, mianserin, nortriptyline, protriptyline, etc.): Tricyclic antidepressants most commonly cause anticholinergic effects, orthostatic hypotension, weight gain, sedation, and sexual dysfunction. Less common adverse effects include problems with cardiac conduction [1014, 1017]. Tricyclic antidepressants during pregnancy have reported jitteriness and convulsions in newborns [1014]. Some TCAs have been associated with somnolence [1018].

Amitriptyline: sedation, dry mouth, and weight gain [1017, 1019]. In addition, it can cause orthostatic hypotension, sexual dysfunction, and anticholinergic effects such as urinary retention, constipation, blurred vision, and confusion [1017].

Clomipramine: Dizziness, drowsiness, dry mouth, constipation, stomach upset, nausea, vomiting, changes in appetite/weight, flushing, sweating, tiredness and blurred vision may occur. Less common or rare side effects include allergic reaction, serotonin syndrome/toxicity, increased heartrate, changes in vision, muscle twitching, mental/mood changes, fever, sexual problems, numbness/tingling, shakiness, trouble urinating or dark urine, easy bruising, stomach pain, painful breasts or menstrual periods, or muscle stiffness [1020].

Desipramine: Headache, nausea, dizziness, drowsiness, nervousness, trouble sleeping, blurred vision, increased appetite, weight gain, constipation and dry mouth may occur. Less common or rare side effects include: mental/mood changes, painful breasts, or menstrual periods, ringing in the ears, sexual problems, shakiness (tremors) numbness/tingling, trouble urinating, easily bruising, signs of infections, stomach pain, dark urine, chest pain, seizures, fainting, slurred speech, weakness on one side, or changes in vision [1021].

Dothiepin: Drowsiness, dizziness, blurred vision, constipation, nausea, vomiting, sweating, dry mouth, problems with urination, tremors, speech problems, sensitivity of skin to sunlight, sexual problems, increased appetite or weight gain, changes in blood sugar, mental changes, irregular heartrate, or convulsions [1022].

Imipramine: Serious adverse effects include: severe allergic reaction, worsening of depression, irregular heartbeat, difficulties breathing or swallowing, sever rash, fever, sore throat or other signs of infections, muscle spasms, uncontrollable shaking, difficulties in walking, speech disturbances and jaundice, Other less severe adverse effects include: dry mouth, blurred vision, headache, drowsiness, dizziness, constipation, nausea and vomiting, loss of appetite, diarrhea, stomach cramps, weight gain or weight loss and increased sweating

Maprotiline: Drowsiness, dizziness, dry mouth, blurred vision, constipation, or trouble urinating may occur. Less common or rare side effects include: heartburn, mental changes, shaking, stomach pain, severe dizziness, irregular heartbeat, fainting, seizures, eye or vision problems, or allergic reaction [1023].

Mianserin: Drowsiness [1024-1026]. Rare side effects include peripheral anticholinergic effects, blood dyscrasias, or decrease in white cell production [1024]. A few randomized controlled trials reported rare cases of mental changes, tremors, increased sweating, or skin rashes. Most common adverse effects in the trials include: drowsiness, dry mouth, constipation, dizziness, or headache [1027].

Mirtazapine: More severe adverse effects include: risky behavior, suicidal ideation, increased depression, rash, blisters, racing or uneven heartbeat, hyponatremia, sudden rigidity, high fever, hallucinations, tremors, profuse sweating and confusion. More common adverse effects include; drowsiness, dizziness, vision changes, (including blurred vision), constipation, weight gain, and dry mouth

Nortriptyline: Sedation, dry mouth, and weight gain [1017, 1019]. In addition, it can cause orthostatic hypotension, sexual dysfunction, and

anticholinergic effects such as urinary retention, constipation, blurred vision, and confusion [1017]

Protriptyline: Drowsiness, dizziness, dry mouth, blurred vision, constipation, weight gain, or trouble urinating may occur. Less common or rare side effects include: heartburn, mental changes, shaking, mask-like facial expressions, muscle spasms, severe stomach pain, decreased sexual desire, enlarged painful breasts, irregular heart rate, seizures, eye or vision problems, or allergic reaction [1028]

Minaprine: Mental/mood changes, increased motor activity, sleeplessness, sweating, nausea, vomiting, dry mouth, or tachycardia. Less common or rare side effects include: dizziness, dystonia, nausea, decreased motor activity, or hair loss [1029]

MAOIs (including isocarboxazid, moclobemide, minaprine, phenelzine, pirlindole, selegiline, tranylcypromine, etc.): Sleep disturbances, orthostatic hypotension, sexual dysfunction, and weight gain [1014]. MAOI medications can have interactions with food high in tyramine; therefore, dietary restrictions should reduce/avoid foods with tyramine such as caffeine, chocolate, aged cheeses, aged/dried/fermented/salted/smoke/pickled/processed meats and fish, banana peels, beef/chicken liver, bouillon cubes, commercial gravies, concentrated yeast extracts, fava beans, Italian green beans, broad beans, fermented bean curd, homemade yeast-leavened bread, kim chee, orange pulp, overripe or spoiled fruits, packaged soups, red wine, sauerkraut, sherry, snow pea pods, sourdough bread, soy sauce, soybeans, soybean paste/miso, tofu, tap beer and ale, vermouth, avocados, various types of beer, eggplant, canned figs, fish roe, peanuts, port wine, raisins, raspberries, red plums, spinach, tomatoes, white wine, etc. [1023, 1030].

Moclobemide: Increased or irregular heartbeat, muscle stiffness, severe throbbing headache, slow heartbeat, or pressure in the head. Less common side effects include: anxiety, vision changes, dizziness, irregular heartrate, high blood pressure, irritability, nervousness, restlessness, unusual tiredness or weakness. Rare side effects include: aggressive behavior, bleeding gums, burning or tingling sensation, chest pain, confusion, mental changes, difficulty speaking, irregular heartbeat, feeling of something in the eye, headache, increase in urination, irregular periods, irritation or soreness of the mouth, inflammation, loss of balance, loss of interest in self, memory problems, painful urination or trouble passing stool, ringing in the ears, skin rash, stomach pain, or uncontrolled movements [1031]

Phenelzine: Dizziness, drowsiness, tiredness, weakness, problems sleeping, constipation, and dry mouth may occur. Less common or rare side effects include: fainting, mental changes, muscle stiffness, sexual problems, shaking, swollen legs, unusual weight gain, eye or vision problems, stomach pain, seizures, dark urine, yellowing eyes/skin, high blood pressure, chest pain, serotonin syndrome, or allergic reaction (WebMD 2019). Phenelzine can have interactions with food high in tyramine; therefore, dietary restrictions should reduce/avoid foods with tyramine such as caffeine, chocolate, aged cheeses, aged/dried/fermented/salted/smoke/pickled/processed meats and fish, banana peels, beef/chicken liver, bouillon cubes, commercial gravies, concentrated yeast extracts, fava beans, Italian green beans, broad beans, fermented bean curd, homemade yeastleavened bread, kim chee, orange pulp, overripe or spoiled fruits, packaged soups, red wine, sauerkraut, sherry, snow pea pods, sourdough bread, soy sauce, soybeans, soybean paste/miso, tofu, tap beer and ale, vermouth, avocados, various types of beer, eggplant, canned figs, fish roe, peanuts, port wine, raisins, raspberries, red plums, spinach, tomatoes, white wine, etc. [1032]

Amineptine: Insomnia, nervousness, headache, anxiety, vertigo, drowsiness, palpitations, weight gain, nausea, or abdominal pain [1033]

Agomelatine: A study suggested that adverse effects such as anxiety, headache, abdominal pain, and diarrhea were similar in patients taking agomelatine compared to placebo, but were not common [1034, 1035]. Another study suggested more common adverse effects of dizziness, nasopharyngitis, and influenza were reported in patients taking agomelatine [1035, 1036]

Amineptine: Insomnia, nervousness, headache, anxiety, vertigo, drowsiness, palpitations, weight gain, nausea, or abdominal pain [1033]

Bupropion: Agitation and suicidal thoughts or mania [1037, 1038]. Most common adverse effects were insomnia, anxiety, nausea, headaches, and dry mouth [1014, 1037, 1038]. Seizures can occur with the use of bupropion, but are rare; thus bupropion is relatively contraindicated in those with a history of seizures [1014, 1038]. Rare cases show anorexia and hypersensitivity reactions [1014]

Trazodone: Nausea, vomiting, diarrhea, drowsiness, dizziness, tiredness, blurred vision, changes in weight, headache, muscle ache/pain, dry mouth, bad taste in the mouth, stuffy nose, constipation, or change in sexual interest/ability may occur. The less common or rare side effects include: shaking, nightmares, ringing in the ears, problems urinating, blood in urine, signs of infection, shortness of breath, stomach pain, chest/jaw/left arm pain, fainting, irregular heartbeat, seizures, eye pain, vision changes, serotonin syndrome, hallucinations, loss of coordination, unexplained fever, unusual agitation/restlessness, painful or prolonged erection in males, or allergic reaction [1039]

Vortioxetine: Adverse effects are similar to that of SSRIs [1014]

Nefazodone: Structurally similar to trazodone and has been withdrawn from the market in some countries because of rare severe hepatotoxicity [1014].

Frequency/Dose/Duration:	Per manufacturer's recommendations.
Indications for Discontinuation:	Lack of efficacy, adverse effects, non-compliance, resolution of
Rationale:	depression sufficiently to not require medication There are many dozens of placebo-controlled RCTs showing efficacy of the anti-depressants (see Tables of evidence: [1013]), nearly all of which are moderate-quality. There is no clear quality evidence of superiority of one anti-depressant over another. If there is a lack of efficacy of an anti-depressant, the three main pharmacological options are to increase dose, switch to another medication or add a second medication. There is no clear consensus on which option to select. There is some literature support indicating it would be reasonable first to switch to an alternate medication rather than increase dose, as there tends to be little incremental treatment gain while adverse effects commensurately increase [1040, 1041]. Anti-depressants have moderate adverse effects, are low to moderately costly especially depending on duration, have quality evidence of efficacy and are thus recommended. There are many factors affecting selection of anti- depressants.
Evidence:	A comprehensive literature search was conducted using PubMed, Scopus, CINAHL, Cochrane Library, and Google Scholar without date limits using the following terms: citalopram, celaxa; depression, depressive disorder, major depressive disorder, MDD; controlled clinical trial, controlled trials, randomized controlled trial, randomized controlled trials, random allocation, random*, randomized, randomization, randomly; systematic, systematic review, retrospective, prospective studies; not pediatric, not review, not adolescents, and not protocol. We found and reviewed 628 articles in PubMed, 5845 in Scopus, 903 in CINAHL, 80 in Cochrane Library, 2240 in Google Scholar, and 3 from other sources <sup>†</sup> . We considered for inclusion 20 from PubMed, 1 from Scopus, 0 from CINAHL, 0 from Cochrane Library, 3 from Google Scholar, and 28 from other sources. Of the 52 articles considered for inclusion, 25 randomized trials and 1 systematic review met the inclusion criteria.
	A comprehensive literature search was conducted using PubMed, Scopus, CINAHL, Cochrane Library, and Google Scholar without date limits using the following terms: Escitalopram; depression, depressive disorder, major depressive disorder, MDD; controlled clinical trial, controlled trials, randomized controlled trial, randomized controlled trials, random allocation, random*, randomized, randomization, randomly; systematic, systematic review, retrospective, prospective studies; not pediatric, not review, not adolescents, and not protocol. We found and reviewed 742 articles in PubMed, 2605 in Scopus, 255 in CINAHL, 28 in Cochrane Library, 1120 in Google Scholar, and 10 from other sources <sup>+</sup> . We considered for inclusion 55 from PubMed, 4 from Scopus, 5 from CINAHL, 1 from Cochrane Library, 1 from Google Scholar, and 10 from other sources. Of the 74 articles considered for inclusion, 44 randomized trials and 26 systematic reviews met the inclusion criteria.
	A second sector literative second was seed using DubMad

A comprehensive literature search was conducted using PubMed, Scopus, CINAHL, Cochrane Library, and Google Scholar without date limits using the following terms: Fluoxetine; depression, depressive disorder, major depressive disorder, MDD; controlled clinical trial, controlled trials, randomized controlled trial, randomized controlled trials, random allocation, random\*, randomized, randomization, randomly; systematic, systematic review, retrospective, prospective studies; not pediatric, not review, not adolescents, and not protocol. We found and reviewed 749 articles in PubMed, 9748 in Scopus, 740 in CINAHL, 588 in Cochrane Library, 4620 in Google Scholar, and 79 from other sources<sup>†</sup>. We considered for inclusion 41 from PubMed, 0 from Scopus, 0 from CINAHL, 0 from Cochrane Library, 0 from Google Scholar, and 79 from other sources. Of the 120 articles considered for inclusion, 106 randomized trials and 14 systematic reviews met the inclusion criteria.

A comprehensive literature search was conducted using PubMed, Scopus, CINAHL, Cochrane Library, and Google Scholar without date limits using the following terms: fluvoxamine; depression, depressive disorder, major depressive disorder, MDD; controlled clinical trial, controlled trials, randomized controlled trial, randomized controlled trials, random allocation, random\*, randomized, randomization, randomly; systematic, systematic review, retrospective, prospective studies; not pediatric, not review, not adolescents, and not protocol. We found and reviewed 159 articles in PubMed, 1,593 in Scopus, 132 in CINAHL, 200 in Cochrane Library, 1,240 in Google Scholar, and 11 from other sources<sup>†</sup>. We considered for inclusion 0 from PubMed, 9 from Scopus, 9 from CINAHL, 6 from Cochrane Library, 2 from Google Scholar, and 11 from other sources. Of the 37 articles considered for inclusion, 32 randomized trials and 5 systematic reviews met the inclusion criteria.

A comprehensive literature search was conducted using PubMed, Scopus, CINAHL, Cochrane Library, and Google Scholar without date limits using the following terms: Paroxetine; depression, depressive disorder, major depressive disorder, MDD; controlled clinical trial, controlled trials, randomized controlled trial, randomized controlled trials, random allocation, random\*, randomized, randomization, randomly; systematic, systematic review, retrospective, prospective studies; not pediatric, not review, not adolescents, and not protocol. We found and reviewed 462 articles in PubMed, 1905 in Scopus, 315 in CINAHL, 9 in Cochrane Library, 3000 in Google Scholar, and 12 from other sources<sup>†</sup>. We considered for inclusion 71 from PubMed, 14 from Scopus, 3 from CINAHL, 0 from Cochrane Library, 0 from Google Scholar, and 12 from other sources. Of the 100 articles considered for inclusion, 82 randomized trials and 12 systematic reviews met the inclusion criteria.

A comprehensive literature search was conducted using PubMed, Scopus, CINAHL, Cochrane Library, and Google Scholar without date limits using the following terms: Sertraline, Zoloft, Depression, depressive disorder, major depressive disorder, MDD; depression, depressive disorder, major depressive disorder, MDD; controlled clinical trial, controlled trials, randomized controlled trial, randomized controlled trials, random allocation, random\*, randomized, randomization, randomly; systematic, systematic review, retrospective, prospective studies; not pediatric, not review, not adolescents, and not protocol. We found and reviewed 670 articles in PubMed, 9221 in Scopus, 983 in CINAHL, 372 in Cochrane Library, 2710 in Google Scholar, and 94 from other sources<sup>†</sup>. We considered for inclusion 38 from PubMed, 6 from Scopus, 4 from CINAHL, 7 from Cochrane Library, 0 from Google Scholar, and 41 from other sources. Of the 96 articles considered for inclusion, 88 randomized trials and 4 systematic reviews met the inclusion criteria.

A comprehensive literature search was conducted using PubMed, Scopus, CINAHL, Cochrane Library, and Google Scholar without date limits using the following terms: Desvenlafaxine, Desvenlafaxine succinate, pristiq; depression, depressive disorder, major depressive disorder, MDD; controlled clinical trial, controlled trials, randomized controlled trial, randomized controlled trials, random allocation, random\*, randomized, randomization, randomly; systematic, systematic review, retrospective, prospective studies; not pediatric, not review, not adolescents, and not protocol. We found and reviewed 59 articles in PubMed, 516 in Scopus, 129 in CINAHL, 30 in Cochrane Library, 144 in Google Scholar, and 135 from other sources<sup>†</sup>. We considered for inclusion 17 from PubMed, 10 from Scopus, 4 from CINAHL, 0 from Cochrane Library, 0 from Google Scholar, and 1 from other sources. Of the 32 articles considered for inclusion, 17 randomized trials and 15 systematic reviews met the inclusion criteria.

A comprehensive literature search was conducted using PubMed, Scopus, CINAHL, Cochrane Library, and Google Scholar without date limits using the following terms: Duloxetine Hydrochloride, Duloxetine, Cymbalta, Irenka, Depression, depressive disorder, major depressive disorder, MDD; depression, depressive disorder, major depressive disorder, MDD; controlled clinical trial, controlled trials, randomized controlled trial, randomized controlled trials, random allocation, random\*, randomized, randomization, randomly; systematic, systematic review, retrospective, prospective studies; not pediatric, not review, not adolescents, and not protocol. We found and reviewed 285 articles in PubMed, 3999 in Scopus, 419 in CINAHL, 133 in Cochrane Library, 999 in Google Scholar, and 179 from other sources<sup>†</sup>. We considered for inclusion 33 from PubMed, 22 from Scopus, 4 from CINAHL, 1 from Cochrane Library, 2 from Google Scholar, and 9 from other sources. Of the 71 articles considered for inclusion, 37 randomized trials and 26 systematic reviews met the inclusion criteria.

A comprehensive literature search was conducted using PubMed, Scopus, CINAHL, Cochrane Library, and Google Scholar without date limits using the following terms: Milnacipran, Milnacipran Hydrochloride; depression, depressive disorder, major depressive disorder, MDD; controlled clinical trial, controlled trials, randomized controlled trial, randomized controlled trials, random allocation, random\*, randomized, randomization, randomly; systematic, systematic review, retrospective, prospective studies; not pediatric, not review, not adolescents, and not protocol. We found and reviewed 63 articles in PubMed, 123 in Scopus, 1 in CINAHL, 58 in Cochrane Library, 303 in Google Scholar, and 5 from other sources<sup>+</sup>. We considered for inclusion 10 from PubMed, 1 from Scopus, 2 from CINAHL, 1 from Cochrane Library, 0 from Google Scholar, and 5 from other sources. Of the 19 articles considered for inclusion, 13 randomized trials and 6 systematic reviews met the inclusion criteria.

A comprehensive literature search was conducted using PubMed, Scopus, CINAHL, Cochrane Library, and Google Scholar without date limits using the following terms: Reboxetine; depression, depressive disorder, major depressive disorder, MDD; controlled clinical trial, controlled trials, randomized controlled trial, randomized controlled trials, random allocation, random\*, randomized, randomization, randomly; systematic, systematic review, retrospective, prospective studies; not pediatric, not review, not adolescents, and not protocol. We found and reviewed 67 articles in PubMed, 1109 in Scopus, 171 in CINAHL, 11 in Cochrane Library, 425 in Google Scholar, and 0 from other sources<sup>†</sup>. We considered for inclusion 19 from PubMed, 0 from Scopus, 1 from CINAHL, 0 from Cochrane Library, 1 from Google Scholar, and 0 from other sources. Of the 21 articles considered for inclusion, 13 randomized trials and 3 systematic reviews met the inclusion criteria.

A comprehensive literature search was conducted using PubMed, Scopus, CINAHL, Cochrane Library, and Google Scholar without date limits using the following terms: Venlafaxine, Effexor XR; depression, depressive disorder, major depressive disorder, MDD; controlled clinical trial, controlled trials, randomized controlled trial, randomized controlled trials, random allocation, random\*, randomized, randomization, randomly; systematic, systematic review, retrospective, prospective studies; not pediatric, not review, not adolescents, and not protocol. We found and reviewed 385 articles in PubMed, 3615 in Scopus, 29 in CINAHL, 215 in Cochrane Library, 2210 in Google Scholar, and 36 from other sources<sup>†</sup>. We considered for inclusion 34 from PubMed, 14 from Scopus, 2 from CINAHL, 2 from Cochrane Library, 3 from Google Scholar, and 36 from other sources. Of the 91 articles considered for inclusion, 51 randomized trials and 19 systematic reviews met the inclusion criteria.

A comprehensive literature search was conducted using PubMed, Scopus, CINAHL, Cochrane Library, and Google Scholar without date limits using the following terms: Amitriptyline; depression, depressive disorder, major depressive disorder, MDD; controlled clinical trial, controlled trials, randomized controlled trial, randomized controlled trials, random allocation, random\*, randomized, randomization, randomly; systematic, systematic review, retrospective, prospective studies; not pediatric, not review, not adolescents, and not protocol. We found and reviewed 448 articles in PubMed, 1821 in Scopus, 234 in CINAHL, 8906 in Cochrane Library, 2530 in Google Scholar, and 39 from other sources<sup>†</sup>. We considered for inclusion 34 from PubMed, 9 from Scopus, 8 from CINAHL, 3 from Cochrane Library, 3 from Google Scholar, and 39 from other sources. Of the 96 articles considered for inclusion, 87 randomized trials and 9 systematic reviews met the inclusion criteria.

A comprehensive literature search was conducted using PubMed, Scopus, CINAHL, Cochrane Library, and Google Scholar without date limits using the following terms: Amoxapine; depression, depressive disorder, major depressive disorder, MDD; controlled clinical trial, controlled trials, randomized controlled trial, randomized controlled trials, random allocation, random\*, randomized, randomization, randomly; systematic, systematic review, retrospective, prospective studies; not pediatric, not review, not adolescents, and not protocol. We found and reviewed 21 articles in PubMed, 219 in Scopus, 8 in CINAHL, 21 in Cochrane Library, 211 in Google Scholar, and 1 from other sources<sup>†</sup>. We considered for inclusion 11 from PubMed, 3 from Scopus, 1 from CINAHL, 0 from Cochrane Library, 0 from Google Scholar, and 1 from other sources. Of the 16 articles considered for inclusion, 14 randomized trials and 2 systematic reviews met the inclusion criteria.

A comprehensive literature search was conducted using PubMed, Scopus, CINAHL, Cochrane Library, and Google Scholar without date limits using the following terms: Clomipramine; depression, depressive disorder, major depressive disorder, MDD; controlled clinical trial, controlled trials, randomized controlled trial, randomized controlled trials, random allocation, random\*, randomized, randomization, randomly; systematic, systematic review, retrospective, prospective studies; not pediatric, not review, not adolescents, and not protocol. We found and reviewed 27 articles in PubMed, 502 in Scopus, 15 in CINAHL, 50 in Cochrane Library, 1290 in Google Scholar, and 25 from other sources<sup>†</sup>. We considered for inclusion 2 from PubMed, 0 from Scopus, 0 from CINAHL, 0 from Cochrane Library, 0 from Google Scholar, and 25 from other sources. Of the 27 articles considered for inclusion, 27 randomized trials and 0 systematic reviews met the inclusion criteria.

A comprehensive literature search was conducted using PubMed, Scopus, CINAHL, Cochrane Library, and Google Scholar without date limits using the following terms: Desipramine, Norpramin; depression, depressive disorder, major depressive disorder, MDD; controlled clinical trial, controlled trials, randomized controlled trial, randomized controlled trials, random allocation, random\*, randomized, randomization, randomly; systematic, systematic review, retrospective, prospective studies; not pediatric, not review, not adolescents, and not protocol. We found and reviewed 247 articles in PubMed, 4141 in Scopus, 244 in CINAHL, 152 in Cochrane Library, 1280 in Google Scholar, and 0 from other sources<sup>+</sup>. We considered for inclusion 18 from PubMed, 3 from Scopus, 1 from CINAHL, 0 from Cochrane Library, 0 from Google Scholar, and 0 from other sources. Of the 22 articles considered for inclusion, 16 randomized trials and 0 systematic reviews met the inclusion criteria.

A comprehensive literature search was conducted using PubMed, Scopus, CINAHL, Cochrane Library, and Google Scholar without date limits using the following terms: Dothiepin Hydrochloride; depression, depressive disorder, major depressive disorder, MDD; controlled clinical trial, controlled trials, randomized controlled trial, randomized controlled trials, random allocation, random\*, randomized, randomization, randomly; systematic, systematic review, retrospective, prospective studies; not pediatric, not review, not adolescents, and not protocol. We found and reviewed 38 articles in PubMed, 34 in Scopus, 0 in CINAHL, 32 in Cochrane Library, 105 in Google Scholar, and 0 from other sources<sup>†</sup>. We considered for inclusion 8 from PubMed, 1 from Scopus, 0 from CINAHL, 3 from Cochrane Library, 0 from Google Scholar, and 0 from other sources. Of the 12 articles considered for inclusion, 11 randomized trials and 0 systematic reviews met the inclusion criteria.

A comprehensive literature search was conducted using PubMed, Scopus, CINAHL, Cochrane Library, and Google Scholar without date limits using the following terms: doxepin; depression, depressive disorder, major depressive disorder, MDD; controlled clinical trial, controlled trials, randomized controlled trial, randomized controlled trials, random allocation, random\*, randomized, randomization, randomly; systematic, systematic review, retrospective, prospective studies; not pediatric, not review, not adolescents, and not protocol. We found and reviewed 109 articles in PubMed, 596 in Scopus, 2 in CINAHL, 131 in Cochrane Library, 640 in Google Scholar, and 0 from other sources<sup>†</sup>. We considered for inclusion 13 from PubMed, 6 from Scopus, 0 from CINAHL, 3 from Cochrane Library, 3 from Google Scholar, and 0 from other sources. Of the 24 articles considered for inclusion, 7 randomized trials and 5 systematic reviews met the inclusion criteria.

A comprehensive literature search was conducted using PubMed, Scopus, CINAHL, Cochrane Library, and Google Scholar without date limits using the following terms: Imipramine, Tofranil; depression, depressive disorder, major depressive disorder, MDD; controlled clinical trial, controlled trials, randomized controlled trial, randomized controlled trials, random allocation, random\*, randomized, randomization, randomly; systematic, systematic review, retrospective, prospective studies; not pediatric, not review, not adolescents, and not protocol. We found and reviewed 587 articles in PubMed, 4309 in Scopus, 540 in CINAHL, 497 in Cochrane Library, 218 in Google Scholar, and 72 from other sources<sup>†</sup>. We considered for inclusion 24 from PubMed, 15 from Scopus, 7 from CINAHL, 0 from Cochrane Library, 4 from Google Scholar, and 72 from other sources. Of the 121 articles considered for inclusion, 112 randomized trials and 2 systematic reviews met the inclusion criteria.

A comprehensive literature search was conducted using PubMed, Scopus, CINAHL, Cochrane Library, and Google Scholar without date limits using the following terms: Maprotiline; depression, depressive disorder, major depressive disorder, MDD; controlled clinical trial, controlled trials, randomized controlled trial, randomized controlled trials, random allocation, random\*, randomized, randomization, randomly; systematic, systematic review, retrospective, prospective studies; not pediatric, not review, not adolescents, and not protocol. We found and reviewed 94 articles in PubMed, 852 in Scopus, 1 in CINAHL, 2 in Cochrane Library, 532 in Google Scholar, and 11 from other sources<sup>†</sup>. We considered for inclusion 11 from PubMed, 15 from Scopus, 0 from CINAHL, 0 from Cochrane Library, 1 from Google Scholar, and 11 from other sources. Of the 41 articles considered for inclusion, 40 randomized trials and 1 systematic review met the inclusion criteria.

A comprehensive literature search was conducted using PubMed, Scopus, CINAHL, Cochrane Library, and Google Scholar without date limits using the following terms: mianserin; depression, depressive disorder, major depressive disorder, MDD; controlled clinical trial, controlled trials, randomized controlled trial, randomized controlled trials, random allocation, random\*, randomized, randomization, randomly; systematic, systematic review, retrospective, prospective studies; not pediatric, not review, not adolescents, and not protocol. We found and reviewed 228 articles in PubMed, 923 in Scopus, 161 in CINAHL, 297 in Cochrane Library, 583 in Google Scholar, and 0 from other sources<sup>†</sup>. We considered for inclusion 12 from PubMed, 5 from Scopus, 10 from CINAHL, 0 from Cochrane Library, 2 from Google Scholar, and 0 from other sources. Of the 29 articles considered for inclusion, 27 randomized trials and 0 systematic reviews met the inclusion criteria.

A comprehensive literature search was conducted using PubMed, Scopus, CINAHL, Cochrane Library, and Google Scholar without date limits using the following terms: Mirtazapine, Remeron, Remeronsoltab; depression, depressive disorder, major depressive disorder, MDD; controlled clinical trial, controlled trials, randomized controlled trial, randomized controlled trials, random allocation, random\*, randomized, randomization, randomly; systematic, systematic review, retrospective, prospective studies; not pediatric, not review, not adolescents, and not protocol. We found and reviewed 144 articles in PubMed, 2169 in Scopus, 262 in CINAHL, 133 in Cochrane Library, 3 in Google Scholar, and 25 from other sources<sup>+</sup>. We considered for inclusion 18 from PubMed, 9 from Scopus, 5 from CINAHL, 3 from Cochrane Library, 0 from Google Scholar, and 10 from other sources. Of the 45 articles considered for inclusion, 31 randomized trials and 10 systematic reviews met the inclusion criteria.

A comprehensive literature search was conducted using PubMed, Scopus, CINAHL, Cochrane Library, and Google Scholar without date limits using the following terms: nortriptyline; depression, depressive disorder, major depressive disorder, MDD; controlled clinical trial, controlled trials, randomized controlled trial, randomized controlled trials, random allocation, random\*, randomized, randomization, randomly; systematic, systematic review, retrospective, prospective studies; not pediatric, not review, not adolescents, and not protocol. We found and reviewed 344 articles in PubMed, 1984 in Scopus, 379 in CINAHL, 0 in Cochrane Library, 1180 in Google Scholar, and 11 from other sources<sup>†</sup>. We considered for inclusion 8 from PubMed, 0 from Scopus, 3 from CINAHL, 0 from Cochrane Library, 0 from Google Scholar, and 11 from other sources. Of the 22 articles considered for inclusion, 20 randomized trials and 2 systematic reviews met the inclusion criteria.

A comprehensive literature search was conducted using PubMed, Scopus, CINAHL, Cochrane Library, and Google Scholar without date limits using the following terms: Protriptyline; depression, depressive disorder, major depressive disorder, MDD; controlled clinical trial, controlled trials, randomized controlled trial, randomized controlled trials, random allocation, random\*, randomized, randomization, randomly; systematic, systematic review, retrospective, prospective studies; not pediatric, not review, not adolescents, and not protocol. We found and reviewed 2 articles in PubMed, 166 in Scopus, 0 in CINAHL, 2 in Cochrane Library, 229 in Google Scholar, and 0 from other sources<sup>†</sup>. We considered for inclusion 1 from PubMed, 4 from Scopus, 0 from CINAHL, 0 from Cochrane Library, 0 from Google Scholar, and 0 from other sources. Of the 5 articles considered for inclusion, 3 randomized trials and 1 systematic review met the inclusion criteria.

A comprehensive literature search was conducted using PubMed, Scopus, CINAHL, Cochrane Library, and Google Scholar without date limits using the following terms: Trimipramine; depression, depressive disorder, major depressive disorder, MDD; controlled clinical trial, controlled trials, randomized controlled trial, randomized controlled trials, random allocation, random\*, randomized, randomization, randomly; systematic, systematic review, retrospective, prospective studies; not pediatric, not review, not adolescents, and not protocol. We found and reviewed 27 articles in PubMed, 280 in Scopus, 22 in CINAHL, 1 in Cochrane Library, 277 in Google Scholar, and 0 from other sources<sup>†</sup>. We considered for inclusion 5 from PubMed, 2 from Scopus, 0 from CINAHL, 0 from Cochrane Library, 0 from Google Scholar, and 0 from other sources. Of the 7 articles considered for inclusion, 4 randomized trials and 1 systematic review met the inclusion criteria.

A comprehensive literature search was conducted using PubMed, Scopus, CINAHL, Cochrane Library, and Google Scholar without date limits using the following terms: Monoamine oxidase inhibitors, MAOI, isocarboxazid, marplan, phenelzine, nardil, selegiline, emsam, tranylcypromine, parnate; depression, depressive disorder, major depressive disorder, MDD; controlled clinical trial, controlled trials, randomized controlled trial, randomized controlled trials, random allocation, random\*, randomized, randomization, randomly; systematic, systematic review, retrospective, prospective studies; not pediatric, not review, not adolescents, and not protocol. We found and reviewed 404 articles in PubMed, 5362 in Scopus, 29 in CINAHL, 228 in Cochrane Library, 30800 in Google Scholar, and 187 from other sources<sup>†</sup>. We considered for inclusion 55 from PubMed, 6 from Scopus, 0 from CINAHL, 8 from Cochrane Library, 8 from Google Scholar, and 34 from other sources. Of the 111 articles considered for inclusion, 38 randomized trials and 8 systematic reviews met the inclusion criteria.

A comprehensive literature search was conducted using PubMed, Scopus, CINAHL, Cochrane Library, and Google Scholar without date limits using the following terms: Moclobemide; depression, depressive disorder, major depressive disorder, MDD; controlled clinical trial, controlled trials, randomized controlled trial, randomized controlled trials, random allocation, random\*, randomized, randomization, randomly; systematic, systematic review, retrospective, prospective studies; not pediatric, not review, not adolescents, and not protocol. We found and reviewed 96 articles in PubMed, 5409 in Scopus, 4 in CINAHL, 88 in Cochrane Library, 553 in Google Scholar, and 41 from other sources<sup>†</sup>. We considered for inclusion 13 from PubMed, 0 from Scopus, 0 from CINAHL, 0 from Cochrane Library, 2 from Google Scholar, and 41 from other sources. Of the 56 articles considered for inclusion, 55 randomized trials and 1 systematic review met the inclusion criteria.

A comprehensive literature search was conducted using PubMed, Scopus, CINAHL, Cochrane Library, and Google Scholar without date limits using the following terms: agomelatine, agomelatin, toxil, ago-178, s 20098 ; depression, depressive disorder, major depressive disorder, MDD; controlled clinical trial, controlled trials, randomized controlled trial, randomized controlled trials, random allocation, random\*, randomized, randomization, randomly; systematic, systematic review, retrospective, prospective studies; not pediatric, not review, not adolescents, and not protocol. We found and reviewed 54 articles in PubMed, 740 in Scopus, 22 in CINAHL, 10 in Cochrane Library, 288 in Google Scholar, and 3 from other sources<sup>†</sup>. We considered for inclusion 8 from PubMed, 1 from Scopus, 2 from CINAHL, 2 from Cochrane Library, 4 from Google Scholar, and 3 from other sources. Of the 20 articles considered for inclusion, 13 randomized trials and 7 systematic reviews met the inclusion criteria.

A comprehensive literature search was conducted using PubMed, Scopus, CINAHL, Cochrane Library, and Google Scholar without date limits using the following terms: amineptine; depression, depressive disorder, major depressive disorder, MDD; controlled clinical trial, controlled trials, randomized controlled trial, randomized controlled trials, random allocation, random\*, randomized, randomization, randomly; systematic, systematic review, retrospective, prospective studies; not pediatric, not review, not adolescents, and not protocol. We found and reviewed 11 articles in PubMed, 129 in Scopus, 0 in CINAHL, 1 in Cochrane Library, 57 in Google Scholar, and 8 from other sources<sup>†</sup>. We considered for inclusion 3 from PubMed, 0 from Scopus, 0 from CINAHL, 0 from Cochrane Library, 0 from Google Scholar, and 8 from other sources. Of the 11 articles considered for inclusion, 7 randomized trials and 0 systematic reviews met the inclusion criteria.

A comprehensive literature search was conducted using PubMed, Scopus, CINAHL, Cochrane Library, and Google Scholar without date limits using the following terms: Bupropion, busiprone, wellbutrin, buspar, zyban, aplenzin, budeprion; depression, depressive disorder, major depressive disorder, MDD; controlled clinical trial, controlled trials, randomized controlled trial, randomized controlled trials, random allocation, random\*, randomized, randomization, randomly; systematic, systematic review, retrospective, prospective studies; not pediatric, not review, not adolescents, and not protocol. We found and reviewed 284 articles in PubMed, 5300 in Scopus, 337 in CINAHL, 149 in Cochrane Library, 2120 in Google Scholar, and 30 from other sources<sup>†</sup>. We considered for inclusion 26 from PubMed, 10 from Scopus, 2 from CINAHL, 1 from Cochrane Library, 0 from Google Scholar, and 10 from other sources. Of the 49 articles considered for inclusion, 23 randomized trials and 16 systematic reviews met the inclusion criteria.

A comprehensive literature search was conducted using PubMed, Scopus, CINAHL, Cochrane Library, and Google Scholar without date limits using the following terms: Nefazodone; depression, depressive disorder, major depressive disorder, MDD; controlled clinical trial, controlled trials, randomized controlled trial, randomized controlled trials, random allocation, random\*, randomized, randomization, randomly; systematic, systematic review, retrospective, prospective studies; not pediatric, not review, not adolescents, and not protocol. We found and reviewed 91 articles in PubMed, 1225 in Scopus, 4 in CINAHL, 74 in Cochrane Library, 558 in Google Scholar, and 2 from other sources<sup>†</sup>. We considered for inclusion 12 from PubMed, 4 from Scopus, 0 from CINAHL, 0 from Cochrane Library, 0 from Google Scholar, and 2 from other sources. Of the 18 articles considered for inclusion, 15 randomized trials and 3 systematic reviews met the inclusion criteria.

A comprehensive literature search was conducted using PubMed, Scopus, CINAHL, Cochrane Library, and Google Scholar without date limits using the following terms: Trazodone; depression, depressive disorder, major depressive disorder, MDD; controlled clinical trial, controlled trials, randomized controlled trial, randomized controlled trials, random allocation, random\*, randomized, randomization, randomly; systematic, systematic review, retrospective, prospective studies; not pediatric, not review, not adolescents, and not protocol. We found and reviewed 78 articles in PubMed, 832 in Scopus, 42 in CINAHL, 80 in Cochrane Library, 933 in Google Scholar, and 3 from other sources<sup>+</sup>. We considered for inclusion 20 from PubMed, 18 from Scopus, 2 from CINAHL, 9 from Cochrane Library, 2 from Google Scholar, and 3 from other sources. Of the 55 articles considered for inclusion, 34 randomized trials and 8 systematic reviews met the inclusion criteria.

A comprehensive literature search was conducted using PubMed, Scopus, CINAHL, Cochrane Library, and Google Scholar without date limits using the following terms: vortioxetine; depression, depressive disorder, major depressive disorder, MDD; controlled clinical trial, controlled trials, randomized controlled trial, randomized controlled trials, random allocation, random\*, randomized, randomization, randomly; systematic, systematic review, retrospective, prospective studies; not pediatric, not review, not adolescents, and not protocol. We found and reviewed 57 articles in PubMed, 182 in Scopus, 57 in CINAHL, 45 in Cochrane Library, 111,000 in Google Scholar, and 0 from other sources<sup>+</sup>. We considered for inclusion 11 from PubMed, 0 from Scopus, 15 from CINAHL, 2 from Cochrane Library, 0 from Google Scholar, and 0 from other sources. Of the 28 articles considered for inclusion, 18 randomized trials and 10 systematic reviews met the inclusion criteria.

<sup>+</sup> The results for databases are sorted by relevancy based on customized search term algorithms. Algorithms for each database determine relevancy. The first 100 articles are reviewed in each search, and if relevant literature appears in the first 100 articles, we review an additional 100 articles. If relevant articles appear in these additional 100 articles, we then review another 100. We continue this pattern of review until we review a batch of 100 articles that contains no relevant literature. When this happens then the remaining articles are not reviewed due to a lack of relevancy.
Per ACOEM Methodology, articles which are scored as low quality are not fully abstracted into a table as they do not result in material changes to evidence-based guidance.

Comments:

## Antipsychotics Recommended.

## Antipsychotics are recommended for the treatment of patients with depressive disorders.

Level of Confidence – Low	
Indications:	Major Depressive Disorder with psychotic features or treatment- resistant depression.
Benefits:	Improvements in both MDD and psychotic features. Also indicated for treatment-resistant depression [1060], and bipolar disorder.
Harms:	Dizziness, drowsiness, fatigue, diarrhea, constipation, blurred vision, dry mouth, increased appetite, weight gain, increase suicidal thoughts. Monitoring for metabolic syndrome is needed. First generation anti- psychotics cause dystonic effects and tardive dyskinesia.
Frequency/Dose/Duration:	There are multiple dosing regimens in the quality literature; doses used in the higher quality trials are below. <b>For Treatment-Resistant Depression:</b> Amisulpride 50 mg/d [1086] Aripiprazole 2-5 mg/d, increased by 2-5 mg/day per visit to a maximum of 15 mg/day [1050] Brexpiprazole 3 mg/d [1091] Dixyrazine 50 mg/d [1070] Flupenthixol (0.5-2.5 mg/day) [1081] Olanzapine 6mg/Fluoxetine 25mg [1061] Quetiapine XR 150-300 mg/d [1064] Risperidone – Graduated dosing starting at 0.25 mg/d to 1 mg/d increased to max 2 mg/d [1071] Sulpiride 100 mg/Paroxetine 10-40 mg/d [1082] Ziprasidone 20-mg/ twice per day increased to a maximum dose of 20-80 mg/twice per day (40-160 mg total)/ plus Escitalopram 10mg/d [1075]
Indications for Discontinuation: Rationale:	For MDD with Psychotic Features: Lurasidone 20-60 mg/d [1044] Pherphenazine 1-3 (16 mg tablets/d) [1043] Intolerability, adverse effects, non-compliance, lack of efficacy. Multiple moderate-quality trials suggest efficacy for treatment of depressive disorders with psychotic features, as well as for treatment- resistant depression [1046, 1050-1052, 1060]. Some trials suggested the time to remission was longer with olanzapine/fluoxetine [1062] or Quetiapine [1084]. Many antipsychotics are used to potentiate antidepressant effects for a faster onset of action [1064, 1085]. They are also used for their sedation effects for patients with insomnia related to depression and anxiety. Risperidone has been used to treat
Evidence:	MDD with suicidal ideation with efficacy [1090]. Antipsychotics have low to moderate adverse effects, are of moderate cost depending on duration of need, and are selectively recommended. A comprehensive literature search was conducted using PubMed, Scopus, CINAHL, Cochrane Library, and Google Scholar without date limits using the following terms: antipsychotics; depression, depressive disorder, major depressive disorder, MDD; controlled clinical trial, controlled trials, randomized controlled trial, randomized

## Strength of Evidence – Recommended, Evidence (C) Level of Confidence – Low

controlled trials, random allocation, random\*, randomized, randomization, randomly; systematic, systematic review, retrospective, prospective studies; not pediatric, not review, not adolescents, and not protocol. We found and reviewed 742 articles in PubMed, 2355 in Scopus, 653 in CINAHL, 272 in Cochrane Library, 4920 in Google Scholar, and 26 from other sources<sup>†</sup>. We considered for inclusion 41 from PubMed, 0 from Scopus, 1 from CINAHL, 0 from Cochrane Library, 0 from Google Scholar, and 26 from other sources. Of the 68 articles considered for inclusion, 64 randomized trials and 4 systematic studies met the inclusion criteria.

A comprehensive literature search was conducted using PubMed, Scopus, CINAHL, Cochrane Library, and Google Scholar without date limits using the following terms: Aripiprazole, Abilify; depression, depressive disorder, major depressive disorder, MDD; controlled clinical trial, controlled trials, randomized controlled trial, randomized controlled trials, random allocation, random\*, randomized, randomization, randomly; systematic, systematic review, retrospective, prospective studies; not pediatric, not review, not adolescents, and not protocol. We found and reviewed 75 articles in PubMed, 1280 in Scopus, 81 in CINAHL, 28 in Cochrane Library, 885 in Google Scholar, and 200 from other sources<sup>†</sup>. We considered for inclusion 12 from PubMed, 2 from Scopus, 0 from CINAHL, 0 from Cochrane Library, 0 from Google Scholar, and 6 from other sources. Of the 20 articles considered for inclusion, 12 randomized trials and 4 systematic studies met the inclusion criteria.

<sup>†</sup> The results for databases are sorted by relevancy based on customized search term algorithms. Algorithms for each database determine relevancy. The first 100 articles are reviewed in each search, and if relevant literature appears in the first 100 articles, we review an additional 100 articles. If relevant articles appear in these additional 100 articles, we then review another 100. We continue this pattern of review until we review a batch of 100 articles that contains no relevant literature. When this happens then the remaining articles are not reviewed due to a lack of relevancy. Per ACOEM Methodology, articles which are scored as low quality are not fully abstracted into a table as they do not result in material changes to evidence-based guidance.

Comments:

## Symbyax (Olanzapine/Fluoxetine Combination)

#### **Recommended.**

# Symbyax (olanzapine/fluoxetine combination) is recommended for the treatment of patients with depressive disorders.

## Strength of Evidence – Recommended, Evidence (C) Level of Confidence – Low

Indications:	Major Depressive Disorder with psychotic features
Benefits:	improvements in both MDD and psychotic features. Also indicated for
-	treatment-resistant depression [1060]. It is also used to treat bipolar
	disorder.
Harms:	Dizziness, drowsiness, fatigue, diarrhea, constipation, blurred vision,
	dry mouth, increased appetite, weight gain, increase suicidal thoughts.
Frequency/Dose/Duration:	Per manufacturer's recommendation. Usual dose is olanzapine
	6mg/fluoxetine 25mg.
Indications for Discontinuation:	Intolerability, adverse effects, non-compliance, lack of efficacy.
Rationale:	Multiple moderate-quality trials suggest efficacy of including for
	treatment-resistant depression [1060]. One trial suggested the time to
	remission was longer with olanzapine/fluoxetine [1062].
	Olanzapine/fluoxetine has low to moderate adverse effects, is
	moderate cost depending on duration of need, and is selectively
Fulder and	recommended.
Evidence:	A comprehensive literature search was conducted using PubMed,
	Scopus, CINAHL, Cochrane Library, and Google Scholar without date
	limits using the following terms: olanzapine, fluoxetine, olanzapine- fluoxetine, Symbyax; depression, depressive disorder, major
	depressive disorder, MDD; controlled clinical trial, controlled trials,
	randomized controlled trial, randomized controlled trials, random
	allocation, random*, randomized, randomized controlled thats, randomized allocation, randomly;
	systematic, systematic review, retrospective, prospective studies; not
	pediatric, not review, not adolescents, and not protocol. We found
	and reviewed 858 articles in PubMed, 1513 in Scopus, 2 in CINAHL, 12
	in Cochrane Library, 676 in Google Scholar, and 4 from other sources <sup>†</sup> .
	We considered for inclusion 0 from PubMed, 0 from Scopus, 0 from
	CINAHL, 0 from Cochrane Library, 0 from Google Scholar, and 4 from
	other sources. Of the 4 articles considered for inclusion, 4 randomized
	trials and 0 systematic studies met the inclusion criteria.
	<sup>+</sup> The results for databases are sorted by relevancy based on customized
	search term algorithms. Algorithms for each database determine relevancy.
	The first 100 articles are reviewed in each search, and if relevant literature
	appears in the first 100 articles, we review an additional 100 articles. If relevant articles appear in these additional 100 articles, we then review
	another 100. We continue this pattern of review until we review a batch of
	100 articles that contains no relevant literature. When this happens then the
	remaining articles are not reviewed due to a lack of relevancy.

Nitrous Oxide No Recommendation.

## There is no recommendation for or against the use of nitrous oxide in the treatment of patients with depressive disorders.

## Strength of Evidence – No Recommendation, Insufficient Evidence (I) Level of Confidence – Low

Rationale:	There are few studies which have used nitrous oxide for treatment- resistant depression. In one experimental study of 24 hours, nitrous oxide resulted in improvements at both 2- and 24-hours after inhalation in 20 subjects [1092]. Nitrous oxide is either not invasive or is minimally invasive if an IV is also used, has some adverse effects, is moderate cost, but as it lacks evidence of short- or longer-term durable efficacy, there is no recommendation for treatment-resistant depression.
Evidence:	A comprehensive literature search was conducted using PubMed, Scopus, CINAHL, Cochrane Library, and Google Scholar without date limits using the following terms: Nitrous oxide, nitrogen oxide, nitric Oxide, n20, Depression, depressive disorder, major depressive disorder; depression, depressive disorder, major depressive disorder, MDD; controlled clinical trial, controlled trials, randomized controlled trial, randomized controlled trials, random allocation, random*, randomized, randomization, randomly; systematic, systematic review, retrospective, prospective studies; not pediatric, not review, not adolescents, and not protocol. We found and reviewed 43 articles in PubMed, 8701 in, 279 in CINAHL, 12 in Cochrane Library, 967 in Google Scholar, and 0 from other sources. We considered for inclusion 1 from PubMed, 1 from Scopus, 1 from CINAHL, 0 from Cochrane Library, 0 from Google Scholar, and 0 from other sources. Zero articles met the inclusion criteria.
	<sup>+</sup> The results for databases are sorted by relevancy based on customized search term algorithms. Algorithms for each database determine relevancy. The first 100 articles are reviewed in each search, and if relevant literature appears in the first 100 articles, we review an additional 100 articles. If relevant articles appear in these additional 100 articles, we then review

another 100. We continue this pattern of review until we review a batch of 100 articles that contains no relevant literature. When this happens then the

Ketamine has been used in a number of studies to treat depression [1093-1104].

Ketamine

No Recommendation.

# There is no recommendation for the treatment of patients with depressive disorders with ketamine.

#### Strength of Evidence – No Recommendation, Insufficient Evidence (I) Level of Confidence – Low

Rationale:	Several high-and moderate-quality studies of ketamine for treatment- resistant major depression have suggested very short-term benefits. However, population sizes assessed are small and durability of the effect is not well established and one study suggested waning benefits at seven days [1101]. Repeated administrations have been attempted. Oral ketamine has also been used and suggested improved depression scores up to 6 weeks [1104]. Ketamine may be invasive (or non- invasive if oral/intranasal route is used), has moderate to severe adverse effects, is of moderate to high cost, and has some evidence of short-term efficacy for treatment-resistant depression, but no quality evidence of sustained benefits and thus there is no recommendation.
Evidence:	A comprehensive literature search was conducted using PubMed, Scopus, CINAHL, Cochrane Library, and Google Scholar without date limits using the following terms: Ketamine; depression, depressive disorder, major depressive disorder, MDD; controlled clinical trial, controlled trials, randomized controlled trial, randomized controlled trials, random allocation, random <sup>*</sup> , randomized, randomization, randomly; systematic, systematic review, retrospective, prospective studies; not pediatric, not review, not adolescents, and not protocol. We found and reviewed 90 articles in PubMed, 1735 in Scopus, 97 in CINAHL, 60 in Cochrane Library, 1890 in Google Scholar, and 2 from other sources <sup>†</sup> . We considered for inclusion 21 from PubMed, 5 from Scopus, 0 from CINAHL, 0 from Cochrane Library, 0 from Google Scholar, and 2 from other sources. Of the 29 articles considered for inclusion, 8 randomized trials and 18 systematic studies met the inclusion criteria.
	<sup>+</sup> The results for databases are sorted by relevancy based on customized search term algorithms. Algorithms for each database determine relevancy. The first 100 articles are reviewed in each search, and if relevant literature appears in the first 100 articles, we review an additional 100 articles. If relevant articles appear in these additional 100 articles, we then review

another 100. We continue this pattern of review until we review a batch of 100 articles that contains no relevant literature. When this happens then the

## Esketamine No Recommendation.

# There is no recommendation for the treatment of patients with depressive disorders with esketamine.

## Strength of Evidence – No Recommendation, Insufficient Evidence (I) Level of Confidence – Low

Rationale:	Two modest-sized, moderate-quality studies of esketamine for treatment-resistant major depression suggest potential short-term benefits. However, population sizes assessed are small and durability of the effect is not well established. Esketamine is not invasive, has moderate adverse effects, is of moderate to high cost, and has some evidence of short-term efficacy for treatment-resistant depression, but no quality evidence of sustained benefits and thus there is no recommendation.
Evidence:	A comprehensive literature search was conducted using PubMed, Scopus, CINAHL, Cochrane Library, and Google Scholar without date limits using the following terms: esketamine; depression, depressive disorder, major depressive disorder, MDD; controlled clinical trial, controlled trials, randomized controlled trial, randomized controlled trials, random allocation, random*, randomized, randomization, randomly; systematic, systematic review, retrospective, prospective studies; not pediatric, not review, not adolescents, and not protocol. We found and reviewed 1 articles in PubMed, 40 in Scopus, 2 in CINAHL, 16 in Cochrane Library, 102 in Google Scholar, and 0 from other sources. <sup>+</sup> We considered for inclusion 1 from PubMed, 2 from Scopus, 0 from CINAHL, 0 from Cochrane Library, 0 from Google Scholar, and 0 from other sources. Of the 3 articles considered for inclusion, 2 randomized trials and 0 systematic reviews met the inclusion criteria.
	<sup>†</sup> The results for databases are sorted by relevancy based on customized search term algorithms. Algorithms for each database determine relevancy. The first 100 articles are reviewed in each search, and if relevant literature appears in the first 100 articles, we review an additional 100 articles. If

search term algorithms. Algorithms for each database determine relevancy. The first 100 articles are reviewed in each search, and if relevant literature appears in the first 100 articles, we review an additional 100 articles. If relevant articles appear in these additional 100 articles, we then review another 100. We continue this pattern of review until we review a batch of 100 articles that contains no relevant literature. When this happens then the remaining articles are not reviewed due to a lack of relevancy. Anti-inflammatory Agents Not Recommended.

Anti-inflammatories (e.g., celecoxib), and other drugs with possible anti-inflammatory properties (e.g., minocycline, pioglitazone, simvastatin, mifepristone, pentoxifylline), are not recommended for the treatment of patients with depressive disorders.

## Strength of Evidence – Not Recommended, Insufficient Evidence (I) Level of Confidence – Low

Rationale:	Some limited evidence suggests there may be a relationship between inflammatory markers and depression; however, there is no clear evidence of efficacy for treatment of depression with anti- inflammatories and no quality evidence of a durable effect. The only longer-term study was prematurely terminated due to the improbability of meeting the study's goals [1119]. Anti-inflammatories are non-invasive, have low to moderate adverse effects depending on the type/class, are low to moderate cost in aggregate depending on the agent, but have no evidence of durable efficacy; thus, they are not recommended.
Evidence: A compr Scopus, I limits us depressi clinical ti controlle randomi retrospe adolesce PubMed in Googl inclusion Cochran the 29 au	A comprehensive literature search was conducted using PubMed, Scopus, CINAHL, Cochrane Library, and Google Scholar without date limits using the following terms: Anti-Inflammatory; depression, depressive disorder, major depressive disorder, MDD; controlled clinical trial, controlled trials, randomized controlled trial, randomized controlled trials, random allocation, random*, randomized, randomization, randomly; systematic, systematic review, retrospective, prospective studies; not pediatric, not review, not adolescents, and not protocol. We found and reviewed 680 articles in PubMed, 2075 in Scopus, 82 in CINAHL, 30 in Cochrane Library, 5800 in Google Scholar, and 8 from other sources. We considered for inclusion 10 from PubMed, 0 from Scopus, 3 from CINAHL, 0 from Cochrane Library, 8 from Google Scholar, and 8 from other sources. Of the 29 articles considered for inclusion, 10 randomized trials and 6 systematic studies met the inclusion criteria.
	<sup>†</sup> The results for databases are sorted by relevancy based on customized search term algorithms. Algorithms for each database determine relevancy. The first 100 articles are reviewed in each search, and if relevant literature appears in the first 100 articles, we review an additional 100 articles. If relevant articles appear in these additional 100 articles, we then review another 100. We continue this pattern of review until we review a batch of 100 articles that contains no relevant literature. When this happens then the remaining articles are not reviewed due to a lack of relevancy.
Comments:	Per ACOEM Methodology, articles which are scored as low quality are not fully abstracted into a table as they do not result in material changes to evidence- based guidance.

Tumor Necrosis Factor Inhibitors No Recommendation.

## There is no recommendation for or against the use of tumor necrosis factor inhibitors in the treatment of patients with depressive disorders.

## Strength of Evidence – No Recommendation, Insufficient Evidence (I) Level of Confidence – Low

Rationale:	Some limited evidence suggests there may be a relationship between inflammatory markers and depression. There are several trials of TNF- inhibitors especially involving patients with moderate to severe psoriasis [1127, 1130, 1131]. There are sparse trials among those with depression and without a known systemic inflammatory disorder, showing no clear evidence of efficacy with durable effect [1126]. Post hoc analyses have suggested possible efficacy among those with high inflammatory markers [1126], but this theory has not been rigorously tested. TNF inhibitors are invasive, have moderate to high adverse effects, are high cost, have no evidence of durable efficacy and thus there is no recommendation.
Evidence:	A comprehensive literature search was conducted using PubMed, Scopus, CINAHL, Cochrane Library, and Google Scholar without date limits using the following terms: Tumor Necrosis Factor Inhibitors, Etanercept, Infliximab, Adalimumab, Certolizumab Pegol; depression, depressive disorder, major depressive disorder, MDD; controlled clinical trial, controlled trials, randomized controlled trial, randomized controlled trials, random allocation, random*, randomized, randomization, randomly; systematic, systematic review, retrospective, prospective studies; not pediatric, not review, not adolescents, and not protocol. We found and reviewed 34 articles in PubMed, 181 in Scopus, 32 in CINAHL, 19 in Cochrane Library, 5220 in Google Scholar, and 6 from other sources. <sup>+</sup> We considered for inclusion 4 from PubMed, 0 from Scopus, 1 from CINAHL, 0 from Cochrane Library, 0 from Google Scholar, and 4 from other sources. Of the 9 articles considered for inclusion, 3 randomized trials and 4 systematic reviews met the inclusion criteria.
	<sup>†</sup> The results for databases are sorted by relevancy based on customized search term algorithms. Algorithms for each database determine relevancy. The first 100 articles are reviewed in each search, and if relevant literature appears in the first 100 articles, we review an additional 100 articles. If relevant articles appear in these additional 100 articles, we then review another 100. We continue this pattern of review until we review a batch of

100 articles that contains no relevant literature. When this happens then the

## **Alternative Therapies**

Cumin has been used to treat depression [1132-1137].

## Cumin

No Recommendation.

There is no recommendation for or against the use of cumin in the treatment of patients with depressive disorders.

Strength of Evidence – No Level of Confidence – Low	Recommendation, Insufficient Evidence (I)
Rationale:	There are only a few moderate quality studies and no clear evidence of efficacy as the data conflict. Cumin is non-invasive, has low adverse effects, is generally low cost, has no control over quality and dosing, has no clear evidence of efficacy and thus there is no recommendation.
Evidence:	A comprehensive literature search was conducted using PubMed, Scopus, CINAHL, Cochrane Library, and Google Scholar without date limits using the following terms: cumin, cuminum; depression, depressive disorder, major depressive disorder, MDD; controlled clinical trial, controlled trials, randomized controlled trial, randomized controlled trials, random allocation, random*, randomized, randomization, randomly; systematic, systematic review, retrospective, prospective studies; not pediatric, not review, not adolescents, and not protocol. We found and reviewed 0 articles in PubMed, 19 in Scopus, 0 in CINAHL, 30 in Cochrane Library, 163 in Google Scholar, and 6 from other sources. <sup>+</sup> We considered for inclusion 0 from PubMed, 0 from Scopus, 0 from CINAHL, 0 from Cochrane Library, 0 from Google Scholar, and 6 from other sources. Of the 6 articles considered for inclusion, 3 randomized trials and 1 systematic review met the inclusion criteria.
	<sup>†</sup> The results for databases are sorted by relevancy based on customized search term algorithms. Algorithms for each database determine relevancy. The first 100 articles are reviewed in each search, and if relevant literature appears in the first 100 articles, we review an additional 100 articles. If

relevant articles appear in these additional 100 articles, we then review another 100. We continue this pattern of review until we review a batch of 100 articles that contains no relevant literature. When this happens then the

St. John's Wort (Hypericum Perforatum) No Recommendation.

# There is no recommendation for or against the use of St. John's Wort (*Hypericum Perforatum*) in the treatment of patients with depressive disorders.

## Strength of Evidence – No Recommendation, Insufficient Evidence (I) Level of Confidence – Low

Rationale:	There are several moderate quality trials with St. John's Wort. Three moderate quality placebo-controlled studies suggest some efficacy [1147-1149], and three moderate quality studies show lack of efficacy [1150-1152]. In several other moderate-quality studies there is evidence of comparable efficacy to an antidepressant of known efficacy [1138, 1153-1159]. St. John' Wort is non-invasive, of moderate cost, has some adverse effects, has some efficacy, but dosing is not controlled and thus there is no recommendation.
Evidence:	A comprehensive literature search was conducted using PubMed, Scopus, CINAHL, Cochrane Library, and Google Scholar without date limits using the following terms: St. John's Wort, Saint John's Wort, hypernicum; depression, depressive disorder, major depressive disorder, MDD; controlled clinical trial, controlled trials, randomized controlled trial, randomized controlled trials, random allocation, random*, randomized, randomization, randomly; systematic, systematic review, retrospective, prospective studies; not pediatric, not review, not adolescents, and not protocol. We found and reviewed 119 articles in PubMed, 1623 in Scopus, 56 in CINAHL, 0 in Cochrane Library, 4210 in Google Scholar, and 9 from other sources <sup>†</sup> . We considered for inclusion 24 from PubMed, 4 from Scopus, 2 from CINAHL, 0 from Cochrane Library, 0 from Google Scholar, and 9 from other sources. Of the 39 articles considered for inclusion, 18 randomized trials and 21 systematic reviews met the inclusion criteria.
Comments:	<sup>+</sup> The results for databases are sorted by relevancy based on customized search term algorithms. Algorithms for each database determine relevancy. The first 100 articles are reviewed in each search, and if relevant literature appears in the first 100 articles, we review an additional 100 articles. If relevant articles appear in these additional 100 articles, we then review another 100. We continue this pattern of review until we review a batch of 100 articles that contains no relevant literature. When this happens then the remaining articles are not reviewed due to a lack of relevancy. Per ACOEM Methodology, articles which are scored as low quality are not fully abstracted into a table as they do not result in material changes to evidence- based guidance.

:

## Omega-3 Fatty Acids No Recommendation.

# There is no recommendation for or against the use of omega-3 fatty acids in the treatment of patients with depressive disorders.

## Strength of Evidence – No Recommendation, Insufficient Evidence (I) Level of Confidence – Low

Rationale:	There are several moderate quality studies using omega-3 fatty acids to improve symptoms of depression with mixed efficacy. There is modest efficacy in some studies [617, 1161] but there is lack of efficacy in others [1160, 1162, 1165, 1166]. There may be some benefit for omega-3 fatty acids potentiating the effects of certain antidepressants [1164, 1167]. Omega-3 fatty acids have low adverse effects, are low to moderate cost depending upon treatment duration, but have no clear evidence of efficacy. Thus, there is no recommendation for omega-3 fatty acids for use in the treatment of depression.
Evidence:	A comprehensive literature search was conducted using PubMed, Scopus, CINAHL, Cochrane Library, and Google Scholar without date limits using the following terms: Omega 3 Fatty Acids; depression, depressive disorder, major depressive disorder, MDD; controlled clinical trial, controlled trials, randomized controlled trial, randomized controlled trials, random allocation, random*, randomized, randomization, randomly; systematic, systematic review, retrospective, prospective studies; not pediatric, not review, not adolescents, and not protocol. We found and reviewed 151 articles in PubMed, 879 in Scopus, 113 in CINAHL, 87 in Cochrane Library, 900 in Google Scholar, and 2 from other sources <sup>†</sup> . We considered for inclusion 30 from PubMed, 8 from Scopus, 4 from CINAHL, 0 from Cochrane Library, 0 from Google Scholar, and 2 from other sources. Of the 44 articles considered for inclusion, 10 randomized trials and 33 systematic reviews met the inclusion criteria. <sup>†</sup> The results for databases are sorted by relevancy based on customized search term algorithms. Algorithms for each database determine relevancy. The first 100 articles are reviewed in each search, and if relevant literature appears in the first 100 articles, we review an additional 100 articles. If relevant articles appear in these additional 100 articles, we then review another 100. We continue this pattern of review until we review a batch of 100 articles that contains no relevant literature. When this happens then the remaining articles are not reviewed due to a lack of relevancy.
Comments:	Per ACOEM Methodology, articles which are scored as low quality are not fully abstracted into a table as they do not result in material changes to evidence-based guidance.

## Vitamin D Not Recommended.

Vitamin D is not recommended for the treatment of patients with depressive disorders. There are other indications for its use.

## Strength of Evidence – Not Recommended, Evidence (C) Level of Confidence – Low

Rationale:	The two high-quality studies suggest lack of efficacy [1188, 1191] and include the largest sample size to date in an RCT of vitamin D. In contrast, two moderate quality studies suggest benefits [1190, 1192] including additive benefit with fluoxetine [1192]. An unblinded study of injections also reported some benefits [1189]. Vitamin D is not invasive unless provided by injection, has generally low adverse effects, is low cost, but with the strongest evidence showing lack of efficacy, it is not recommended for treatment of depression. There are other indications for its use.
Evidence:	A comprehensive literature search was conducted using PubMed, Scopus, CINAHL, Cochrane Library, and Google Scholar without date limits using the following terms: Vitamin D; depression, depressive disorder, major depressive disorder, MDD; controlled clinical trial, controlled trials, randomized controlled trial, randomized controlled trials, random allocation, random*, randomized, randomization, randomly; systematic, systematic review, retrospective, prospective studies; not pediatric, not review, not adolescents, and not protocol. We found and reviewed 55 articles in PubMed, 593 in Scopus, 46 in CINAHL, 3 in Cochrane Library, 7270 in Google Scholar, and 0 from other sources <sup>†</sup> . We considered for inclusion 11 from PubMed, 2 from Scopus, 2 from CINAHL, 1 from Cochrane Library, 0 from Google Scholar, and 0 from other sources. Of the 16 articles considered for inclusion, 5 randomized trials and 5 systematic reviews met the inclusion criteria.
	<sup>+</sup> The results for databases are sorted by relevancy based on customized search term algorithms. Algorithms for each database determine relevancy. The first 100 articles are reviewed in each search, and if relevant literature appears in the first 100 articles, we review an additional 100 articles. If

relevant articles appear in these additional 100 articles, we then review another 100. We continue this pattern of review until we review a batch of 100 articles that contains no relevant literature. When this happens then the

remaining articles are not reviewed due to a lack of relevancy.

Copyright ©2020 Reed Group, Ltd.

## B Vitamins No Recommendation.

There is no recommendation for or against the routine use of B-vitamins (folate, thiamine, riboflavin) for adjunctive use with anti-depressants. There is a low threshold for use in those with questions of dietary deficiencies.

## Strength of Evidence – No Recommendation, Insufficient Evidence (I) Level of Confidence – Low

Rationale:	One high-quality trial suggested lack of efficacy of vB12 [1201, 1202] in a population of elderly vitamin B deficient individuals. However, efficacy has been reported for adjunctive use in select patients with folate, riboflavin, vB12 [1193]; thiamine [1197]; and folate [1196]. The B-vitamins thiamine, folate and riboflavin are not invasive, have negligible adverse effects, are low cost, have some evidence of efficacy in some populations and thus may be selectively recommended. However, there is not evidence of utility in a general
Evidence:	population of healthy working age adults. A comprehensive literature search was conducted using PubMed, Scopus, CINAHL, Cochrane Library, and Google Scholar without date limits using the following terms: B Vitamins; depression, depressive disorder, major depressive disorder, MDD; controlled clinical trial, controlled trials, randomized controlled trial, randomized controlled trials, random allocation, random*, randomized, randomization, randomly; systematic, systematic review, retrospective, prospective studies; not pediatric, not review, not adolescents, and not protocol. We found and reviewed 26 articles in PubMed, 221 in Scopus, 17 in CINAHL, 16 in Cochrane Library, 17,300 in Google Scholar, and 4 from other sources <sup>†</sup> . We considered for inclusion 2 from PubMed, 4 from Scopus, 5 from CINAHL, 0 from Cochrane Library, 0 from Google Scholar, and 4 from other sources. Of the 15 articles considered for inclusion, 5 randomized trials and 3 systematic reviews met the inclusion criteria.
	<sup>†</sup> The results for databases are sorted by relevancy based on customized search term algorithms. Algorithms for each database determine relevancy. The first 100 articles are reviewed in each search, and if relevant literature

The results for databases are sorted by relevancy based on customized search term algorithms. Algorithms for each database determine relevancy. The first 100 articles are reviewed in each search, and if relevant literature appears in the first 100 articles, we review an additional 100 articles. If relevant articles appear in these additional 100 articles, we then review another 100. We continue this pattern of review until we review a batch of 100 articles that contains no relevant literature. When this happens then the remaining articles are not reviewed due to a lack of relevancy. Marijuana, Cannabis, Cannabinoids, and Cannabidiol Not Recommended.

## The use of marijuana, cannabis, cannabinoids, and cannabidiol is not recommended for the treatment of patients with depressive disorders.

## Strength of Evidence – Not Recommended, Insufficient Evidence (I) Level of Confidence – Low

Rationale:

Evidence:

There are no quality trials of cannabinoids for treatment of depressive disorders. Cannabinoids have significant adverse effects, and in the absence of evidence of efficacy, they are not recommended. A comprehensive literature search was conducted using PubMed, Scopus, CINAHL, Cochrane Library, and Google Scholar without date limits using the following terms: Marijuana, medical marijuana, cannabis, cannabinoids, cannabidiol; depression, depressive disorder, major depressive disorder, MDD; controlled clinical trial, controlled trials, randomized controlled trial, randomized controlled trials, random allocation, random\*, randomized, randomization, randomly; systematic, systematic review, retrospective, prospective studies; not pediatric, not review, not adolescents, and not protocol. We found and reviewed 22 articles in PubMed, 1362 in Scopus, 40 in CINAHL, 15 in Cochrane Library, 1,920 in Google Scholar, and 0 from other sources<sup>†</sup>. We considered for inclusion 5 from PubMed, 1 from Scopus, 0 from CINAHL, 0 from Cochrane Library, 0 from Google Scholar, and 0 from other sources. Of the 6 articles considered for inclusion, 0 randomized trials and 2 systematic reviews met the inclusion criteria.

<sup>+</sup> The results for databases are sorted by relevancy based on customized search term algorithms. Algorithms for each database determine relevancy. The first 100 articles are reviewed in each search, and if relevant literature appears in the first 100 articles, we review an additional 100 articles. If relevant articles appear in these additional 100 articles, we then review another 100. We continue this pattern of review until we review a batch of 100 articles that contains no relevant literature. When this happens then the remaining articles are not reviewed due to a lack of relevancy.

## **Neuromodulation Therapies**

Transcranial magnetic stimulation, a non-invasive brain stimulation treatment, has been suggested for treatment of numerous neuropsychiatric conditions such as anxiety, suicidal ideation and used extensively for depression [1213-1251].

Transcranial Magnetic Stimulation and Repetitive Transcranial Magnetic Stimulation (rTMS) Recommended.

Transcranial magnetic stimulation and repetitive transcranial magnetic stimulation (rTMS) are recommended for patients with treatment-resistant major depressive disorder.

Strength of Evidence – Recommended, Evidence (C) Level of Confidence – Low Indications: Major Depressive Disorder resistant to treatment with at least 3 antidepressant medications, CBT and psychotherapy; generally should include declining ECT; or, MDD with suiciability and resistant to at least one trial of anti-depressant. Some data suggest synergistic responses with anti-depressants [1221]. Benefits: Improvement in symptoms of depression, however, the durability is unclear. Harms: Seizure, intolerance, thermal injury, headache, hearing loss, dizziness, nausea, exacerbation of symptoms, electrical shock. FDA Class II [1252] *Frequency/Dose/Duration:* Daily M-F for 4 weeks [1213]. 1Hz rTMS (Magstim Super Rapid stimulator), every weekday at 100% of MT with 600 pulses/session, sessions being 600 s. Coil placed 45° from midline of scalp. Indications for Discontinuation: Resolution of depression symptoms, intolerance, non-compliance. Rationale: There are multiple moderate quality trials using TMS for the treatment of depression with many of the available studies have small sample sizes, unequal contact time, issues of blinding both subjects and assessors, high dropout rates, making interpretation of results challenging. Importantly, durability is somewhat unclear. However, most sham-controlled studies suggest modest efficacy compared to sham [1213, 1215, 1218, 1222, 1223, 1253], although two RCTs suggest a lack of efficacy compared to sham [1220, 1233]. One trial suggested ECT was more cost-effective and had higher efficacy over 6 months [1249]. A few studies suggest TMS may be appropriate for drug resistant depression patients [1221]. TMS has been compared to ECT with conflicting results of efficacy [1232, 1236, 1241]. There are conflicting studies as to which side of the brain the TMS should be applied or if it is better applied unilaterally or bilaterally [1213, 1216, 1253], or what is the optimum Hz and/or frequency [1214, 1216, 1233]. In some studies, outcomes were best in younger subjects [1227, 1229], and some studies suggest TMS may potentiate the antidepressant response [1226, 1230]. TMS is not invasive, has moderate to high adverse effects, is moderate to high cost depending upon duration of treatment, and has some evidence for efficacy and is therefore selectively recommended.

Evidence:	A comprehensive literature search was conducted using PubMed, Scopus, CINAHL, Cochrane Library, and Google Scholar without date limits using the following terms: Transcranial Magnetic Stimulation; depression, depressive disorder, major depressive disorder, MDD; controlled clinical trial, controlled trials, randomized controlled trial, randomized controlled trials, random allocation, random*, randomized, randomization, randomly; systematic, systematic review, retrospective, prospective studies; not pediatric, not review, not adolescents, and not protocol. We found and reviewed 288 articles in PubMed, 91277 in Scopus, 185 in CINAHL, 173 in Cochrane Library, 1220 in Google Scholar, and 24 from other sources <sup>†</sup> . We considered for inclusion 72 from PubMed, 3 from Scopus, 3 from CINAHL, 0 from Cochrane Library, 0 from Google Scholar, and 24 from other sources. Of the 97 articles considered for inclusion, 39 randomized trials and 57 systematic reviews met the inclusion criteria.
	<sup>†</sup> The results for databases are sorted by relevancy based on customized search term algorithms. Algorithms for each database determine relevancy. The first 100 articles are reviewed in each search, and if relevant literature appears in the first 100 articles, we review an additional 100 articles. If relevant articles appear in these additional 100 articles, we then review another 100. We continue this pattern of review until we review a batch of 100 articles that contains no relevant literature. When this happens then the remaining articles are not reviewed due to a lack of relevancy.
Comments:	Per ACOEM Methodology, articles which are scored as low quality are not fully abstracted into a table as they do not result in material changes to evidence-based guidance.

## Deep Brain Stimulation No Recommendation.

# There is no recommendation for or against the use of deep brain stimulation in the treatment of patients with depressive disorders.

## Strength of Evidence – No Recommendation, Insufficient Evidence (I) Level of Confidence – Low

ents had one or
orain stimulation ential harms are 20.9%), otal of 64.5% of DA Class III
ng PubMed, without date on; depression, controlled rial, randomized nized, ew, eview, not d 65 articles in Library, 5440 in ered for AHL, 0 from other sources. Of trials and 7
customized mine relevancy. vant literature articles. If hen review view a batch of
er () ot or of i i sed LeApt to or of its

100 articles that contains no relevant literature. When this happens then the

## Vagal Nerve Stimulation No Recommendation.

## There is no recommendation for vagal nerve stimulation for the treatment of depressive disorders.

## Strength of Evidence – No Recommendation, Insufficient Evidence (I) Level of Confidence – Low

Rationale:	There are two moderate-quality RCTs, one with multiple reports. The highest quality trial showed no differences between low-, medium- and high-dose raising questions of efficacy [1268]. The other suggests modest efficacy with a 50% higher response rate compared with sham [1267]. Vagal nerve stimulation is invasive, has adverse effects (e.g., paralysis, fatality, medicalization), is high cost, has no clear evidence of
Evidence:	efficacy and thus there is no recommendation. A comprehensive literature search was conducted using PubMed, Scopus, CINAHL, Cochrane Library, and Google Scholar without date limits using the following terms: Vagus nerve stimulation, vagal nerve stimulation; depression, depressive disorder, major depressive disorder, MDD; controlled clinical trial, controlled trials, randomized controlled trial, randomized controlled trials, random allocation, random*, randomized, randomization, randomly; systematic, systematic review, retrospective, prospective studies; not pediatric, not review, not adolescents, and not protocol. We found and reviewed 18 articles in PubMed, 559 in Scopus, 35 in CINAHL, 7 in Cochrane Library, 1,390 in Google Scholar, and 0 from other sources <sup>†</sup> . We considered for inclusion 6 from PubMed, 1 from Scopus, 0 from CINAHL, 0 from Cochrane Library, 0 from Google Scholar, and 0 from other sources. Of the 7 articles considered for inclusion, 4 randomized trials and 3 systematic reviews met the inclusion criteria.
	<sup>†</sup> The results for databases are sorted by relevancy based on customized search term algorithms. Algorithms for each database determine relevancy. The first 100 articles are reviewed in each search, and if relevant literature

search term algorithms. Algorithms for each database determine relevancy. The first 100 articles are reviewed in each search, and if relevant literature appears in the first 100 articles, we review an additional 100 articles. If relevant articles appear in these additional 100 articles, we then review another 100. We continue this pattern of review until we review a batch of 100 articles that contains no relevant literature. When this happens then the remaining articles are not reviewed due to a lack of relevancy.

## Electroconvulsive Therapy Moderately Recommended.

# Electroconvulsive therapy is moderately recommended for patients with treatment-resistant major depressive disorder.

## Strength of Evidence – Moderately Recommended, Evidence (B) Level of Confidence – High

Indications:	Treatment-resistant depression, generally having failed at least 3 medications, CBT, and psychotherapy. Generally also may be
	reasonable to have tried and failed Transcranial Magnetic Stimulation.
Benefits:	Prompt improvement in depressive symptoms and/or psychosis
Harms:	Complications of anesthesia, tooth damage, cognitive impairment,
	amnesia.
Frequency/Dose/Duration:	One administration. Generally not repeated unless severe MDD recurs and is again treatment resistant. Some data suggest improved efficacy when combined with an aerobic exercise program [635].
Indications for Discontinuation:	N/A
Rationale:	There are many trials of ECT and its history of use is long for treatment of severe MDD. There are sham-controlled trials showing efficacy
	[1294]. As this is a long-established treatment, most of the recent literature evaluates details of techniques, anesthesia, requirement for post-procedure anti-depressants, etc. ECT is minimally invasive, has adverse effects, is costly, has evidence of efficacy and thus is indicated for treatment-resistant MDD.
Evidence:	A comprehensive literature search was conducted using PubMed, Scopus, CINAHL, Cochrane Library, and Google Scholar without date limits using the following terms: Electroconvulsive Therapy; depression, depressive disorder, major depressive disorder, MDD; controlled clinical trial, controlled trials, randomized controlled trial, randomized controlled trials, random allocation, random*, randomized, randomization, randomly; systematic, systematic review, retrospective, prospective studies; not pediatric, not review, not adolescents, and not protocol. We found and reviewed 683 articles in PubMed, 3380 in Scopus, 678 in CINAHL, 314 in Cochrane Library, 1940 in Google Scholar, and 14 from other sources <sup>+</sup> . We considered for inclusion 40 from PubMed, 1 from Scopus, 4 from CINAHL, 9 from Cochrane Library, 0 from Google Scholar, and 14 from other sources.
	Of the 68 articles considered for inclusion, 31 randomized trials and 37 systematic reviews met the inclusion criteria.
	<sup>†</sup> The results for databases are sorted by relevancy based on customized search term algorithms. Algorithms for each database determine relevancy. The first 100 articles are reviewed in each search, and if relevant literature appears in the first 100 articles, we review an additional 100 articles. If relevant articles appear in these additional 100 articles, we then review another 100. We continue this pattern of review until we review a batch of 100 articles that contains no relevant literature. When this happens then the remaining articles are not reviewed due to a lack of relevancy.
Comments:	Per ACOEM Methodology, articles which are scored as low quality are not fully abstracted into a table as they do not result in material changes to evidence- based guidance.

## Low-Field Magnetic Stimulation Moderately Recommended.

## Low-field magnetic stimulation is moderately recommended for patients with treatmentresistant major depressive disorder.

## Strength of Evidence – Moderately Recommended, Evidence (B) Level of Confidence – Moderate

Indications:	Treatment-resistant depression, generally having failed at least 3 medications, CBT, and psychotherapy. Typically used as adjunctive to an anti-depressant [1320, 1323, 1325].
Benefits:	Relatively rapid improvement in depressive symptoms
Harms:	Moderate. May have increased risk of seizures. Tolerance of wearing a
nums.	helmet 1-2 times/day [1326-1328].
Frequency/Dose/Duration:	Daily or BID sessions. 220V; alternating +50 and -50V pulses, 3msec; 12msec pauses [1323].
Indications for Discontinuation:	Intolerance, non-compliance, resolution of depression.
Rationale:	There are several trials of low voltage pulsed electromagnetic fields
halonale.	for the treatment of treatment-resistant depression. Sham-controlled trials suggesting considerable efficacy [1320, 1323, 1329]. Durability of the effects are unclear and the trials are up to 15 days [1320] to 8 weeks [1325]; thus, there is no intermediate or long-term moderately
	or higher quality study. Low voltage pulsed electromagnetic fields are
	not invasive, have low to moderate adverse effects, are costly over
	time, have some evidence of efficacy and thus is indicated for
	treatment-resistant MDD.
Evidence:	A comprehensive literature search was conducted using PubMed,
	Scopus, CINAHL, Cochrane Library, and Google Scholar without date
	limits using the following terms: Low-Field Magnetic Stimulation,
	LFMS; depression, depressive disorder, major depressive disorder,
	MDD; controlled clinical trial, controlled trials, randomized controlled
	trial, randomized controlled trials, random allocation, random*,
	randomized, randomization, randomly; systematic, systematic review,
	retrospective, prospective studies; not pediatric, not review, not
	adolescents, and not protocol. We found and reviewed 16 articles in
	PubMed, 61 in Scopus, 3 in CINAHL, 12 in Cochrane Library, 7 in
	Google Scholar, and 3 from other sources <sup>†</sup> . We considered for
	inclusion 4 from PubMed, 3 from Scopus, 0 from CINAHL, 0 from
	Cochrane Library, 1 from Google Scholar, and 3 from other sources. Of
	the 11 articles considered for inclusion, 3 randomized trials and 4
	systematic reviews met the inclusion criteria.
	systematic reviews met the metasion entend.
	<sup>+</sup> The results for databases are sorted by relevancy based on customized
	search term algorithms. Algorithms for each database determine relevancy.
	The first 100 articles are reviewed in each search, and if relevant literature appears in the first 100 articles, we review an additional 100 articles. If
	relevant articles appear in these additional 100 articles, we then review
	another 100. We continue this pattern of review until we review a batch of
	100 articles that contains no relevant literature. When this happens then the

## **Injection Therapies**

Botulinum toxin injections have been used to treat depression [1330-1335].

Botulinum Toxin Injections No Recommendation.

There is no recommendation for or against the use of botulinum toxin injections in the treatment of patients with depressive disorders.

Strength of Evidenc Level of Confidence	e – No Recommendation, Insufficient Evidence (I) – Low
Rationale:	There are few studies trialing botulinum injections for the treatment of depression. One study used dissimilar doses of the drug in males cf. females and there were considerable baseline group differences in baseline depression duration, suggesting randomization failure [1330]. The remaining two small studies would show changes in the glabellar facial region after injection, which changes the appearance of frown lines, thus potentially unblinding the studies. Botulinum toxin injections are invasive, have significant adverse effects, are high cost, and require high quality trials in large populations to support a recommendation in favor of these injections.
Evidence:	A comprehensive literature search was conducted using PubMed, Scopus, CINAHL, Cochrane Library, and Google Scholar without date limits using the following terms: botulinum toxin, botox; depression, depressive disorder, major depressive disorder, MDD; controlled clinical trial, controlled trials, randomized controlled trial, randomized controlled trials, random allocation, random*, randomized, randomization, randomly; systematic, systematic review, retrospective, prospective studies; not pediatric, not review, not adolescents, and not protocol. We found and reviewed 14 articles in PubMed, 602 in Scopus, 8 in CINAHL, 6 in Cochrane Library, 594 in Google Scholar, and 2 from other sources <sup>†</sup> . We considered for inclusion 4 from PubMed, 0 from Scopus, 0 from CINAHL, 0 from Cochrane Library, 0 from Google Scholar, and 2 from other sources. Of the 6 articles considered for inclusion, 4 randomized trials and 2 systematic reviews met the inclusion criteria.
	<sup>+</sup> The results for databases are sorted by relevancy based on customized search term algorithms. Algorithms for each database determine relevancy. The first 100 articles are reviewed in each search, and if relevant literature appears in the first 100 articles, we review an additional 100 articles. If relevant articles appear in these additional 100 articles, we then review another 100. We continue this pattern of review until we review a batch of 100 articles that contains no relevant literature. When this happens then the

Cyanocobalamin (Vitamin B-12) Injections Not Recommended.

**Cyanocobalamin (vB12) injections are not recommended for the treatment of patients with depressive disorders [1201, 1202].** Cyanocobalamin is recommended for those with elevated Methylmalonic acid or known vB12 deficiency and/or pernicious anemia.

### Strength of Evidence – Not Recommended, Insufficient Evidence (I) Level of Confidence – Low

Rationale:	One high quality trial suggested lack of efficacy of vB12 [1201, 1202] in a population of elderly vitamin B deficient individuals. However, efficacy has been reported for adjunctive use in select patients with folate, riboflavin, vB12 [1193]; thiamine [1197]; and folate [1196]. The B-vitamins thiamine, folate and riboflavin are not invasive, have negligible adverse effects, are low cost, have some evidence of efficacy in some populations and thus may be selectively recommended. However, there is not evidence of utility in a general population of healthy working age adults.
Evidence:	A comprehensive literature search was conducted using PubMed, Scopus, CINAHL, Cochrane Library, and Google Scholar without date limits using the following terms: B Vitamins; depression, depressive disorder, major depressive disorder, MDD; controlled clinical trial, controlled trials, randomized controlled trial, randomized controlled trials, random allocation, random <sup>*</sup> , randomized, randomization, randomly; systematic, systematic review, retrospective, prospective studies; not pediatric, not review, not adolescents, and not protocol. We found and reviewed 26 articles in PubMed, 221 in Scopus, 17 in CINAHL, 16 in Cochrane Library, 17,300 in Google Scholar, and 4 from other sources <sup>†</sup> . We considered for inclusion 2 from PubMed, 4 from Scopus, 5 from CINAHL, 0 from Cochrane Library, 0 from Google Scholar, and 4 from other sources. Of the 15 articles considered for inclusion, 5 randomized trials and 3 systematic reviews met the inclusion criteria.
	<sup>†</sup> The results for databases are sorted by relevancy based on customized search term algorithms. Algorithms for each database determine relevancy.

search term algorithms. Algorithms for each database determine relevancy. The first 100 articles are reviewed in each search, and if relevant literature appears in the first 100 articles, we review an additional 100 articles. If relevant articles appear in these additional 100 articles, we then review another 100. We continue this pattern of review until we review a batch of 100 articles that contains no relevant literature. When this happens then the remaining articles are not reviewed due to a lack of relevancy.

## **Allied Health Interventions**

Acupuncture has been used to treat depression [1336-1345].

## Acupuncture

No Recommendation.

# There is no recommendation for or against the use of acupuncture in the treatment of depressive disorders.

Strength of Evidence – No Recommendation, Insufficient Evidence (I) Level of Confidence – Low	
Rationale:	There is a lack of sham-controlled trials of acupuncture to treat depressive disorders. The available trials are subject to contact time and/or wait list control biases [1339, 1340, 1342]. Acupuncture is minimally invasive, has low adverse effects is cumulatively moderate to high cost, but in the absence of quality evidence of efficacy, there is no recommendation.
Evidence:	A comprehensive literature search was conducted using PubMed, Scopus, CINAHL, Cochrane Library, and Google Scholar without date limits using the following terms: acupuncture; depression, depressive disorder, major depressive disorder, MDD; controlled clinical trial, controlled trials, randomized controlled trial, randomized controlled trials, random allocation, random*, randomized, randomization, randomly; systematic, systematic review, retrospective, prospective studies; not pediatric, not review, not adolescents, and not protocol. We found and reviewed 9 articles in PubMed, 221 in Scopus, 58 in CINAHL, 5 in Cochrane Library, 2082 in Google Scholar, and 0 from other sources <sup>†</sup> . We considered for inclusion 8 from PubMed, 0 from Scopus, 1 from CINAHL, 1 from Cochrane Library, 1 from Google Scholar, and 0 from other sources. Of the 11 articles considered for inclusion, 4 randomized trials and 5 systematic reviews met the inclusion criteria.
	search term algorithms. Algorithms for each database determine relevancy. The first 100 articles are reviewed in each search, and if relevant literature appears in the first 100 articles, we review an additional 100 articles. If relevant articles appear in these additional 100 articles, we then review another 100. We continue this pattern of review until we review a batch of 100 articles that contains no relevant literature. When this happens then the remaining articles are not reviewed due to a lack of relevancy.
Comments:	Per ACOEM Methodology, articles which are scored as low quality are not fully abstracted into a table as they do not result in material changes to evidence- based guidance.

## Massage No Recommendation.

## There is no recommendation for or against massage for the treatment of depressive disorders.

## Strength of Evidence – No Recommendation, Insufficient Evidence (I) Level of Confidence – Low

Rationale: There are no quality studies of the use of massage for depressive symptoms and thus there is no recommendation. Evidence: A comprehensive literature search was conducted using PubMed, Scopus, CINAHL, Cochrane Library, and Google Scholar without date limits using the following terms: Massage; depression, depressive disorder, major depressive disorder, MDD; controlled clinical trial, controlled trials, randomized controlled trial, randomized controlled trials, random allocation, random\*, randomized, randomization, randomly; systematic, systematic review, retrospective, prospective studies; not pediatric, not review, not adolescents, and not protocol. We found and reviewed 83 articles in PubMed, 560 in Scopus, 561 in CINAHL, 65 in Cochrane Library, 1890 in Google Scholar, and 0 from other sources<sup>†</sup>. We considered for inclusion 4 from PubMed, 0 from Scopus, 0 from CINAHL, 0 from Cochrane Library, 1 from Google Scholar, and 0 from other sources. Of the 5 articles considered for inclusion, 0 randomized trials and 2 systematic reviews met the inclusion criteria.

<sup>†</sup> The results for databases are sorted by relevancy based on customized search term algorithms. Algorithms for each database determine relevancy. The first 100 articles are reviewed in each search, and if relevant literature appears in the first 100 articles, we review an additional 100 articles. If relevant articles appear in these additional 100 articles, we then review another 100. We continue this pattern of review until we review a batch of 100 articles that contains no relevant literature. When this happens then the remaining articles are not reviewed due to a lack of relevancy.

## Aromatherapy has been used to treat depression [681, 1353-1357].

## Aromatherapy No Recommendation.

# There is no recommendation for or against aromatherapy for the treatment of depressive disorders.

## Strength of Evidence – No Recommendation, Insufficient Evidence (I) Level of Confidence – Low

Rationale:	There is one small moderate-quality trial regarding aromatherapy for treatment of depression and the trial suggested a lack of benefit although there was a trend towards better sleep [1356]. Aromatherapy is not invasive, has low adverse effects, is low cost although cumulatively could result in at least moderate costs, has no quality evidence of efficacy and thus there is no recommendation.
Evidence:	A comprehensive literature search was conducted using PubMed, Scopus, CINAHL, Cochrane Library, and Google Scholar without date limits using the following terms: Aromatherapy; depression, depressive disorder, major depressive disorder, MDD; controlled clinical trial, controlled trials, randomized controlled trial, randomized controlled trials, random allocation, random*, randomized, randomization, randomly; systematic, systematic review, retrospective, prospective studies; not pediatric, not review, not adolescents, and not protocol. We found and reviewed 17 articles in PubMed, 183 in Scopus, 16 in CINAHL, 0 in Cochrane Library, 435 in Google Scholar, and 1 from other sources <sup>†</sup> . We considered for inclusion 3 from PubMed, 3 from Scopus, 3 from CINAHL, 0 from Cochrane Library, 0 from Google Scholar, and 1 from other sources. Of the 10 articles considered for inclusion, 2 randomized trials and 6 systematic reviews met the inclusion criteria.
	<sup>+</sup> The results for databases are sorted by relevancy based on customized search term algorithms. Algorithms for each database determine relevancy. The first 100 articles are reviewed in each search, and if relevant literature appears in the first 100 articles, we review an additional 100 articles. If relevant articles appear in these additional 100 articles, we then review another 100. We continue this pattern of review until we review a batch of 100 articles that contains no relevant literature. When this happens then the remaining articles are not reviewed due to a lack of relevancy.
Comments:	Per ACOEM Methodology, articles which are scored as low quality are not fully abstracted into a table as they do not result in material changes to evidence- based guidance.

## Light Therapy Recommended.

## Light therapy is recommended for the treatment of patients with depressive disorders.

## Strength of Evidence – Recommended, Evidence (C) Level of Confidence – Low

Indications:	MDD with or without a seasonal (winter) pattern (seasonal affective disorder) [1364].
Benefits:	Improvement in depressive symptoms.
Harms:	Negligible
Frequency/Dose/Duration:	Exposure to white fluorescent light box (Model Daylight 10000, ultraviolet filter, rated at 10,000 lux at distance of 14 in from screen to cornea) ASAP after awakening between 07:00 and 08:00 hours [1364]
Benefits:	Improvement in depressive symptoms.
Harms:	Negligible.
Rationale:	There are multiple moderate- and high-quality trials. Most of the higher-quality trials were positive [722, 1367-1369, 1371], but one high quality trial was negative [1364-1366]. Studies showing efficacy included both MDD without a seasonal component and seasonal affective disorder. Light therapy has negligible effects, is low cost, has evidence of efficacy and thus is recommended.
Evidence:	A comprehensive literature search was conducted using PubMed, Scopus, CINAHL, Cochrane Library, and Google Scholar without date limits using the following terms: phototherapy, light therapy; depression, depressive disorder, major depressive disorder, MDD; controlled clinical trial, controlled trials, randomized controlled trial, randomized controlled trials, random allocation, random*, randomized, randomization, randomly; systematic, systematic review, retrospective, prospective studies; not pediatric, not review, not adolescents, and not protocol. We found and reviewed 383 articles in PubMed, 757 in Scopus, 127 in CINAHL, 195 in Cochrane Library, 659 in Google Scholar, and 0 from other sources <sup>†</sup> . We considered for inclusion 42 from PubMed, 0 from Scopus, 2 from CINAHL, 1 from Cochrane Library, 0 from Google Scholar, and 0 from other sources. Of the 45 articles considered for inclusion, 37 randomized trials and 8 systematic reviews met the inclusion criteria.
	<sup>†</sup> The results for databases are sorted by relevancy based on customized search term algorithms. Algorithms for each database determine relevancy. The first 100 articles are reviewed in each search, and if relevant literature appears in the first 100 articles, we review an additional 100 articles. If relevant articles appear in these additional 100 articles, we then review another 100. We continue this pattern of review until we review a batch of 100 articles that contains no relevant literature. When this happens then the remaining articles are not reviewed due to a lack of relevancy.
Comments:	Per ACOEM Methodology, articles which are scored as low quality are not fully abstracted into a table as they do not result in material changes to evidence- based guidance.

## Music Therapy No Recommendation.

# There is no recommendation for or against music therapy for treatment of patients with depressive disorders.

### Strength of Evidence – No Recommendation, Insufficient Evidence (I) Level of Confidence – Low

Rationale:	All of the few moderate quality studies were subject to usual care biases and all had short follow-up intervals [1403-1405], resulting in an inability to interpret modest short-term improvements. Music therapy has no adverse effects, is low to cumulatively moderate cost, but without quality evidence of efficacy, there is no recommendation. Yet, engagement in joyful activities should naturally result in recommendations from providers for patients to pursue areas of interest including music.
Evidence:	A comprehensive literature search was conducted using PubMed, Scopus, CINAHL, Cochrane Library, and Google Scholar without date limits using the following terms: music therapy; depression, depressive disorder, major depressive disorder, MDD; controlled clinical trial, controlled trials, randomized controlled trial, randomized controlled trials, random allocation, random*, randomized, randomization, randomly; systematic, systematic review, retrospective, prospective studies; not pediatric, not review, not adolescents, and not protocol. We found and reviewed 86 articles in PubMed, 395 in Scopus, 133 in CINAHL, 2 in Cochrane Library, 4660 in Google Scholar, and 6 from other sources <sup>†</sup> . We considered for inclusion 18 from PubMed, 11 from Scopus, 1 from CINAHL, 1 from Cochrane Library, 1 from Google Scholar, and 0 from other sources. Of the 32 articles considered for inclusion, 5 randomized trials and 15 systematic reviews met the inclusion criteria.
Comments:	<sup>†</sup> The results for databases are sorted by relevancy based on customized search term algorithms. Algorithms for each database determine relevancy. The first 100 articles are reviewed in each search, and if relevant literature appears in the first 100 articles, we review an additional 100 articles. If relevant articles appear in these additional 100 articles, we then review another 100. We continue this pattern of review until we review a batch of 100 articles that contains no relevant literature. When this happens then the remaining articles are not reviewed due to a lack of relevancy. Per ACOEM Methodology, articles which are scored as low quality are not fully abstracted into a table as they do not result in material changes to evidence- based guidance.

## **Insomnia Treatment Related to Depressive Disorders**

Insomnia treatment has been used to help treat depression, and has typically included CBT and/or medications [311, 926, 1408-1443].

Acupuncture for Insomnia Treatment Related to Depressive Disorders No Recommendation.

There is no recommendation for or against the use of acupuncture for insomnia treatment related to depressive disorders.

Strength of Evidence – No Recommendation, Insufficient Evidence (I) Level of Confidence – Low

Cognitive Behavioral Therapy for Insomnia Treatment Related to Depressive Disorders Moderately Recommended.

Cognitive behavioral therapy is moderately recommended for insomnia treatment related to depressive disorders.

Strength of Evidence – Moderately Recommended, Evidence (B) Level of Confidence – Moderate

Strength of Evidence – Recommended, Evidence (C)

Medications (Other than Benzodiazepines) for Insomnia Treatment Related to Depressive Disorders Recommended.

Medications (other than benzodiazepines) are recommended for insomnia treatment related to depressive disorders.

Level of Confidence – Low	
Indications:	Depressive disorder patients with sleep disruption. CBT is considered first-line treatment [1409, 1410, 1413, 1415, 1419, 1444]. Medications are generally reserved for those who have inadequate results with CBT for sleep regulation, and there is some evidence that CBT and medication are synergistic [1414, 1428]. Anti-depressant medication selection and timing of administration is also often used for purposes of sleep regulation.
Benefits:	Improved sleep regulation, which may improve depression
Harms:	Negligible for CBT alone. Medicalize insomnia with medication rather than non-medical management; dependence on medication to induce sleep
Frequency/Dose/Duration:	Numbers of appointments and content of CBT is variable, although an initial set of 4-6 appointments is generally recommended. Medications in the moderate quality trials used: Agomelatine 25-50mg/day [1431, 1442], Eszopiclone 3mg/day [1423, 1425, 1426, 1443],

Indications for Discontinuation: Rationale:	Nefazodone 100mg BID-200mg BID [1427, 1428], Zolpidem 5-10mg QHS [1408, 1445] Antidepressants have also been used to treat insomnia symptoms due to sedative effects. These drugs include: Amitriptyline [1081, 1446- 1449], Mirtazapine [1429, 1450], and Trazodone [1451-1456]. Benzodiazepines are not recommended for this indication due to dependency and general potential to worsen depression. Medications are often combined with CBT. Resolution of depression, improvement in depression and sleep disruption sufficient to wean off medication, non-compliance, intolerance. Many quality trials document efficacy of CBT for insomnia associated with depressive disorders [1409, 1410, 1413, 1415, 1419, 1444], and there is evidence of synergistic efficacy with medications [1414, 1428]. CBT is low to moderate cost, has evidence of efficacy, and thus is recommended.
	There are many moderate quality trials of medications suggesting efficacy of sleep-regulating medication for sleep induction in depressed patients. Sleep medications have moderate risks including development of dependency, are low to moderate cost over time, but in select cases are recommended when other means including CBT and potential use of anti-depressants that assist with sleep regulation prove inadequate.
Evidence:	There are two trials of acupuncture and they conflict [1435, 1438]; thus, there is no recommendation for acupuncture or electroacupuncture. A comprehensive literature search was conducted using PubMed, Scopus, CINAHL, Cochrane Library, and Google Scholar without date limits using the following terms: insomnia treatment, sleep initiation and maintenance disorders, sleep disorder treatment, insomnia, sleep disorders, circadian rhythm; depression, depressive disorder, major depressive disorder, MDD; controlled clinical trial, controlled trials, randomized controlled trial, randomized controlled trials, random allocation, random*, randomized, randomization, randomly; systematic, systematic review, retrospective, prospective studies; not pediatric, not review, not adolescents, and not protocol. We found and reviewed 290 articles in PubMed, 3,102 in Scopus, 509 in CINAHL, 9 in Cochrane Library, 5,840 in Google Scholar, and 50 from other sources <sup>†</sup> . We considered for inclusion 33 from PubMed, 4 from Scopus, 1 from CINAHL, 1 from Cochrane Library, 0 from Google Scholar, and 3 from other sources. Of the 41 articles considered for inclusion, 26 randomized trials and 4 systematic reviews met the inclusion criteria.
	<sup>+</sup> The results for databases are sorted by relevancy based on customized search term algorithms. Algorithms for each database determine relevancy. The first 100 articles are reviewed in each search, and if relevant literature appears in the first 100 articles, we review an additional 100 articles. If relevant articles appear in these additional 100 articles, we then review another 100. We continue this pattern of review until we review a batch of

100 articles that contains no relevant literature. When this happens then the remaining articles are not reviewed due to a lack of relevancy.

Comments: Per ACOEM Methodology, articles which are scored as low quality are not fully abstracted into a table as they do not result in material changes to evidence-based guidance.

## **Appendix: PICO Questions**

#### **Screening and Testing:**

- P Workers and/or patients with suspected Depression
- I Depressive Disorders Screening Tools
- C -What is the quality evidence supporting the use of Depressive Disorders Screening tools?
- O Identification of Depression and/or associated symptoms
- P- Workers and/or patients with suspected Depression
- I Psychometric Testing
- C What is the quality evidence supporting the use of Psychometric Testing?
- O Identification of Depression and/or associated symptoms
- P Workers and/or patients with suspected Depression
- I Pharmacogenomic Testing
- C Is there quality evidence supporting the use of Pharmacogenomic Testing?
- O Identification of Depression and/or associated symptoms

#### Education:

- P Workers and/or patients with Depression
- I Education
- C What is the quality evidence supporting the use of Education?
- O Improved Depression and/or associated symptoms

#### **Exercise/Weight Loss/Dieting:**

- P Workers and/or patients with Depression
- I Exercise
- C Is Exercise superior to sham or equivalent to other treatments?
- O Improved Depression and/or associated symptoms
- P Workers and/or patients with Depression

I - Yoga

- C Is Yoga superior to sham or equivalent to other effective treatments?
- O Improved Depression and/or associated symptoms
- P Workers and/or patients with Depression

I - Tai Chi

- C Is there quality evidence for the use of Tai Chi for Depression treatment?
- O Improved Depression and/or associated symptoms
- P Workers and/or patients with Depression

I - Qi Gong

C - Is there quality evidence regarding Qi Gong for Depression treatment?

- O Improved Depression and/or associated symptoms
- P Workers and/or patients with Depression
- I Weight Loss
- C Is Weight Loss an effective treatment strategy for Depression?
- O Improved Depression and/or associated symptoms.
- P Workers and/or patients with Depression
- I Dieting
- C Is Dieting an effective treatment strategy for Depression?
- O Improved Depression and/or associated symptoms.

#### **Behavioral and Psychological Interventions:**

- P Workers and/or patients with Depression
- I Cognitive Behavioral Therapy (CBT)
- C Is CBT superior to sham, or equivalent to other effective treatments?
- O Improved Depression and/or associated symptoms
- P Workers and/or patients with Depression
- I Computer-assisted Cognitive Therapy
- C Is Computer-assisted Cognitive Therapy superior to sham, or equivalent to other effective treatments?
- O Improved Depression and/or associated symptoms
- P Workers and/or patients with Depression
- I Acceptance and Commitment Therapy

C - Is Acceptance and Commitment Therapy superior to sham, or equivalent to other effective treatments?

- O Improved Depression and/or associated symptoms
- P Workers and/or patients with Depression
- I Interpersonal Therapy
- C Is Interpersonal Therapy superior to sham, or equivalent to other effective treatments?
- O Improved Depression and/or associated symptoms
- P Workers and/or patients with Depression
- I Bibliotherapy/Cognitive Bibliotherapy

C - Is Bibliotherapy/Cognitive Bibliotherapy superior to sham, or equivalent to other effective treatments?

- O Improved Depression and/or associated symptoms
- P Workers and/or patients with Depression
- I Insight-oriented Therapies inclusive of Short-Term Psychosocial Psychotherapy
- C Are Insight-Oriented Therapies superior to sham, or equivalent to other effective treatments?
- O Improved Depression and/or associated symptoms
- P Workers and/or patients with Depression

I - Problem Solving Therapy

- C Is Problem Solving Therapy superior to sham, or equivalent to other effective treatments?
- O Improved Depression and/or associated symptoms
- P Workers and/or patients with Depression
- I Peer Support
- C Is Peer Support superior to sham, or equivalent to other effective treatments?
- O Improved Depression and/or associated symptoms
- P Workers and/or patients with Depression
- I Psychological Adjunctive Methods
- C Are Psychological Adjunctive Methods superior to sham, or equivalent to other effective treatments?
- O Improved Depression and/or associated symptoms
- P Workers and/or patients with Depression
- I Suicide Prevention
- C Is Suicide Prevention an effective treatment for Depression?
- O Improved Depression and/or associated symptoms
- P Workers and/or patients with Depression
- I Mind/Body Interventions for Stress Relief
- C Are Mind/Body Interventions superior to sham, or equivalent to other effective treatments?
- O Improved Depression and/or associated symptoms
- P Workers and/or patients with Depression
- I Mindfulness Therapy
- C Is Mindfulness Therapy an effective treatment for Depression?
- O Improved Depression and/or associated symptoms
- P Workers and/or patients with Depression
- I Disease Management Programs
- C Are Disease Management Programs effective in the treatment of Depression?
- O Improved Depression and/or associated symptoms

#### P - Workers and/or patients with Depression

- I Emotional Freedom Therapy
- C Is Emotional Freedom Therapy superior to sham, or equivalent to other effective treatments?
- O Improved Depression and/or associated symptoms

#### Medications:

- P Workers and/or patients with Depression
- I Antidepressants
- C Are Antidepressants superior to sham, or equivalent to other effective treatments?
- O Improved Depression and/or associated symptoms
- P Workers and/or patients with Depression
- I Antidepressants in combination with Cognitive Behavioral Therapy (CBT)

C - Is Combination Antidepressant with CBT superior to sham, or equivalent to other effective treatments?

O - Improved Depression and/or associated symptoms

- P Workers and/or patients with Depression
- I Antipsychotics
- C Are Antipsychotics superior to sham, or equivalent to other effective treatments?
- O Improved Depression and/or associated symptoms
- P Workers and/or patients with Depression
- I Combination Olanzapine/Fluoxetine (Symbyax)
- C Is Symbyax superior to sham, or equivalent to other effective treatments?
- O Improved Depression and/or associated symptoms

#### Miscellaneous Medical Therapies including Vitamins and Allied Therapies:

- P Workers and/or patients with Depression
- I Nitrous Oxide
- C Is there quality evidence supporting the use of Nitrous Oxide in the treatment of Depression?
- O Improved Depression and/or associated symptoms
- P Workers and/or patients with Depression
- I Ketamine
- C Is Ketamine superior to sham, or equivalent to other effective treatments?
- O Improved Depression and/or associated symptoms
- P Workers and/or patients with Depression
- I Hypericum Perforatum (St. John's Wort)
- C Is there quality evidence for Hypericum Perforatum as an effective treatment for Depression?
- O Improved Depression and/or associated symptoms
- P Workers and/or patients with Depression
- I Omega-3-Fatty Acids
- C Is there quality evidence for the use of Omega-3 Fatty Acids in the treatment of Depression?
- O Improved Depression and/or associated symptoms
- P Workers and/or patients with Depression
- I Vitamin D
- C Is Vitamin D an effective treatment for Depression?
- O Improved Depression and/or associated symptoms
- P Workers and/or patients with Depression
- I B Vitamins (not including B-12 injections)
- C Are B Vitamins effective in the treatment of Depression?
- O Improved Depression and/or associated symptoms
- P Workers and/or patients with Depression
- I B-12 Vitamin Injections (Cyanocobalamins)

C - Are B-12 Vitamin Injections in the treatment of Depression?

- O Improved Depression and/or associated symptoms
- P Workers and/or patients with Depression
- I Botulinum Toxin Injections

C - Is there quality evidence to support the use of Botulinum Toxin Injections in the treatment of Depression?

O - Improved Depression and/or associated symptoms

P - Workers and/or patients with Depression

- I Marijuana, Cannabis, Cannabinoids
- C Is there quality evidence for the use of Marijuana/Cannabis/Cannabinoids for treating Depression?
- O Improved Depression and/or associated symptoms

#### Non-invasive Magnetic Therapies and Acupuncture:

P - Workers and/or patients with Depression

- I Acupuncture
- C Is Acupuncture superior to sham, or equivalent to other effective treatments?
- O Improved Depression and/or associated symptoms
- P Workers and/or patients with Depression
- I Transcranial Magnetic Stimulation (TMS and rTMS)
- C Is TMS superior to sham, or equivalent to other effective treatments?
- O Improved Depression and/or associated symptoms
- P Workers and/or patients with Depression
- I Low Field Magnetic Stimulation
- C Is Low Field Magnetic Stimulation superior to sham, or equivalent to other effective treatments?
- O Improved Depression and/or associated symptoms

#### **Electroconvulsive Therapy:**

- P Workers and/or patients with Depression
- I Electroconvulsive Therapy (ECT)
- C Is ECT superior to placebo, or equivalent to other effective treatments?
- O Improved Depression and/or associated symptoms

#### **Invasive Therapies:**

P - Workers and/or patients with Depression

I - Deep Brain Stimulation

C - Is there quality evidence to support the use of Deep Brain Stimulation is effective in treating Depression?

- O Improved Depression and/or associated symptoms
- P Workers and/or patients with Depression
- I Vagal Nerve Stimulation

C - Is there quality evidence to support the use of Vagal Nerve Stimulation in Depression treatment? O - Improved Depression and/or associated symptoms

#### **Relaxation Therapies:**

P - Workers and/or patients with depression

I - Massage

- C Is Massage superior to sham, or equivalent to other effective treatments?
- O Improved Depression and/or associated symptoms
- P Workers and/or patients with Depression
- I Aromatherapy
- C Is Aromatherapy superior to sham, or equivalent to other effective treatments?
- O Improved Depression and/or associated symptoms
- P Workers and/or patients with Depression
- I Light Therapy
- C Is Light Therapy superior to sham, or equivalent to other effective treatments?
- O Improved Depression and associated symptoms
- P Workers and/or patients with Depression
- I Music Therapy
- C Is Music Therapy superior to sham, or equivalent to other effective treatments?
- O Improved Depression and/or associated symptoms

#### **Insomnia Related to Depression Therapies:**

- P Workers and/or patients with Insomnia related to Depression
- I Acupuncture

C - Is Acupuncture for Depression related Insomnia superior to sham, or equivalent to other effective treatments?

- O Improved Depression related Insomnia and associated symptoms
- P Workers and/or patients with Insomnia related to Depression
- I Cognitive Behavioral Therapy (CBT)
- C Is CBT superior to sham, or equivalent to other effective treatments?
- O Improved Depression related Insomnia and associated symptoms
- P Workers and/or patients with Insomnia related to Depression
- I Non-Benzodiazepine Medications
- C Are Non-Benzodiazepine Medications superior to sham, or equivalent to other effective treatments?
- O Improved Depression related Insomnia and associated symptoms and associated symptoms

#### References

- 1. Chou, R., et al., Interventional therapies, surgery, and interdisciplinary rehabilitation for low back pain: an evidence-based clinical practice guideline from the American Pain Society. Spine, 2009. **34**(10): p. 1066-1077.
- 2. GRADE, Criteria for Applying or Using GRADE. 2016.
- 3. Genovese E, K.W., Mueller K, Aronoff G, Bruns D,, *Chapter 10: Chronic pain. In: Hegmann K, ed, ACOEM's Occupational Medicine Practice Guidelines.* 3rd ed. ed. 2011, Elk Grove Village, IL: American College of Occupational and Environmental Medicine;.
- 4. Talmage, J., et al., Occupational Medicine Practice Guidelines: Evaluation and Management of Common Health Problems and Functional Recovery in Workers, in Chapter 9: Low back disorders. 2011, American College of Occupational and Environmental Medicine: Elk Grove Village, IL. p. 333-796.
- Talmage, J., et al., Occupational Medicine Practice Guidelines: Evaluation and Management of Common Health Problems and Functional Recovery in Workers, in Chapter 8: Cervical and thoracic spine disorders.
   2011, American College of Occupational and Environmental Medicine: Elk Grove Village, IL. p. 1-332.
- 6. Kaufman, L., et al., Occupational Medicine Practice Guidelines: Evaluation and Management of Common Health Problems and Functional Recovery in Workers., in Chapter 11: Shoulder disorders. 2011, American College of Occupational and Environmental Medicine: Elk Grove Village, IL. p. 1-378.
- 7. McKenzie, J., et al., Occupational Medicine Practice Guidelines: Evaluation and Management of Common Health Problems and Functional Recovery in Workers, in Chapter 14: Hip and groin disorders. 2011, American College of Occupational and Environmental Medicine: Elk Grove Village, IL. p. 1-440.
- Haas N. Beecher P. Easly M. et al, Occupational Medicine Practice Guidelines: Evaluation and Management of Common Health Problems and Functional Recovery in Workers., in Chapter 16: Ankle and foot disorders. 2011, American College of Occupational and Environmental Medicine; Elk Grove Village, IL:. p. 1099-1453.
- 9. Hoffman H. Belcourt R. Byrne K. et al, *Occupational Medicine Practice Guidelines: Evaluation and Management of Common Health Problems and Functional Recovery in Workers.*, in *Chapter 12: Elbow disorders.* 2011, American College of Occupational and Environmental Medicine;: Elk Grove Village, IL:. p. 379-570.
- Melhorn, J., et al., Occupational Medicine Practice Guidelines: Evaluation and Management of Common Health Problems and Functional Recovery in Workers, in Chapter 13: Hand, wrist, and forearm disorders.
   2011, American College of Occupational and Environmental Medicine: Elk Grove Village, IL. p. 571-927.
- 11. Lichtblau, E., et al., Occupational Medicine Practice Guidelines: Evaluation and Management of Common Health Problems and Functional Recovery in Workers, in Chapter 15: Knee disorders. 2011, American College of Occupational and Environmental Medicine: Elk Grove Village, IL. p. 441-1098.
- 12. Brouwers, M.C., et al., *AGREE II: advancing guideline development, reporting and evaluation in health care.* CMAJ, 2010. **182**(18): p. E839-E842.
- 13. Institute of Medicine, *Standards for Developing Trustworthy Clinical Practice Guidelines*. 2011.
- 14. Shea, B.J., et al., *Development of AMSTAR: a measurement tool to assess the methodological quality of systematic reviews.* BMC medical research methodology, 2007. **7**(1): p. 10.

- 15. National Institute of Mental Health. Major Depression. https://www.nimh.nih.gov/health/statistics/major-depression.shtml.
- 16. LaMontagne, A.D., et al., *Job strain—attributable depression in a sample of working Australians: Assessing the contribution to health inequalities.* BMC Public Health, 2008. **8**(1): p. 181.
- 17. Kessler, R.C., et al., *Lifetime prevalence and age-of-onset distributions of DSM-IV disorders in the National Comorbidity Survey Replication.* Archives of General Psychiatry, 2005. **62**(6): p. 593-602.
- 18. Birnbaum, H.G., et al., *Employer burden of mild, moderate, and severe major depressive disorder: mental health services utilization and costs, and work performance.* Depression and Anxiety, 2010. **27**(1): p. 78-89.
- 19. Wulsin, L., et al., *Prevalence rates for depression by industry: a claims database analysis.* Social Psychiatry and Psychiatric Epidemiology, 2014. **49**(11): p. 1805-1821.
- 20. Kubo, J., et al., *Contribution of health status and prevalent chronic disease to individual risk for workplace injury in the manufacturing environment.* Occup Environ Med, 2014. **71**(3): p. 159-166.
- 21. Patten, S.B., et al., *Major depression and injury risk*. The Canadian Journal of Psychiatry, 2010. **55**(5): p. 313-318.
- 22. Kim, J. and Y. Choi, *Gender differences in the longitudinal association between work-related injury and depression.* Int J Environ Research Public Health, 2016. **13**(11): p. 1077.
- 23. Kapellusch, J.M., et al., Association between lifting and use of medication for low back pain: results from the Backworks Prospective Cohort Study. J Occup Environ Med, 2014. **56**(8): p. 867-77.
- 24. Garg, A., et al., *The NIOSH lifting equation and low-back pain, Part 1: Association with low-back pain in the backworks prospective cohort study.* Hum Factors, 2014. **56**(1): p. 6-28.
- 25. Smedley, J., et al., *Prospective cohort study of predictors of incident low back pain in nurses.* BMJ, 1997. **314**(7089): p. 1225-8.
- 26. Currie, S.R. and J. Wang, *More data on major depression as an antecedent risk factor for first onset of chronic back pain.* Psychological Medicine, 2005. **35**(9): p. 1275-1282.
- 27. Matsudaira, K., et al., *Potential risk factors of persistent low back pain developing from mild low back pain in urban Japanese workers.* PloS One, 2014. **9**(4): p. e93924.
- 28. Melloh, M., et al., *Predicting the transition from acute to persistent low back pain.* Occupational Medicine, 2011. **61**(2): p. 127-131.
- 29. Nelson, D.A., N. Menzel, and P. Horoho, *Prior depression and incident back pain among military registered nurses: A retrospective cohort study*. International Journal of Nursing Studies, 2017. **74**: p. 149-154.
- 30. Brandt, L.P., et al., *Neck and shoulder symptoms and disorders among Danish computer workers.* Scand J Work Environ Health, 2004. **30**(5): p. 399-409.
- 31. Braden, J.B., et al., *Predictors of change in pain and physical functioning among post-menopausal women with recurrent pain conditions in the women's health initiative observational cohort.* J Pain, 2012. **13**(1): p. 64-72.

- 32. Estlander, A.M., E.P. Takala, and E. Viikari-Juntura, *Do psychological factors predict changes in musculoskeletal pain? A prospective, two-year follow-up study of a working population.* J Occup Environ Med, 1998. **40**(5): p. 445-53.
- 33. Carroll, L.J., J.D. Cassidy, and P. Cote, *Depression as a risk factor for onset of an episode of troublesome neck and low back pain.* Pain, 2004. **107**(1-2): p. 134-9.
- 34. Ligthart, L., et al., Anxiety and depression are associated with migraine and pain in general: an investigation of the interrelationships. J Pain, 2013. **14**(4): p. 363-70.
- 35. Ligthart, L., et al., *Comorbidity among multiple pain symptoms and anxious depression in a Dutch population sample.* J Pain, 2014. **15**(9): p. 945-55.
- 36. Platts-Mills, T.F., et al., *Persistent Pain Among Older Adults Discharged Home From the Emergency* Department After Motor Vehicle Crash: A Prospective Cohort Study. Ann Emerg Med, 2016. **67**(2): p. 166-176.e1.
- 37. Shahidi, B., D. Curran-Everett, and K.S. Maluf, *Psychosocial, Physical, and Neurophysiological Risk Factors* for Chronic Neck Pain: A Prospective Inception Cohort Study. J Pain, 2015. **16**(12): p. 1288-1299.
- Liu, N., et al., Association of Major Depression With Risk of Ischemic Heart Disease in a Mega-Cohort of Chinese Adults: The China Kadoorie Biobank Study. Journal of the American Heart Association, 2016. 5(12): p. e004687.
- 39. Wu, Q. and J.M. Kling, *Depression and the risk of myocardial infarction and coronary death: a meta-analysis of prospective cohort studies.* Medicine, 2016. **95**(6).
- 40. Åberg, M.A., et al., *Nonpsychotic Mental Disorders in Teenage Males and Risk of Early Stroke*. Stroke, 2016. **47**(3): p. 814-821.
- 41. Cheng, B.-H., et al., *Effects of depression and antidepressant medications on hip fracture: A population-based cohort study in Taiwan.* Medicine, 2016. **95**(36).
- 42. Xu, W., et al., *Meta-analysis of modifiable risk factors for Alzheimer's disease*. J Neurol Neurosurg Psychiatry, 2015: p. jnnp-2015-310548.
- 43. Steenland, K., et al., *Late-life depression as a risk factor for mild cognitive impairment or Alzheimer's disease in 30 US Alzheimer's disease centers.* Journal of Alzheimer's Disease, 2012. **31**(2): p. 265-275.
- 44. Gustafsson, H., A. Nordström, and P. Nordström, *Depression and subsequent risk of Parkinson disease A nationwide cohort study*. Neurology, 2015. **84**(24): p. 2422-2429.
- 45. Fernandez-Mendoza, J., et al., *Natural history of excessive daytime sleepiness: role of obesity, weight loss, depression, and sleep propensity.* Sleep, 2015. **38**(3): p. 351-360.
- 46. Garg, A., et al., The Strain Index (SI) and Threshold Limit Value (TLV) for Hand Activity Level (HAL): risk of carpal tunnelsyndrome (CTS) in a prospective cohort. Ergonomics, 2012. **55**(4): p. 396-414.
- 47. Hettema, J., C. Prescott, and K. Kendler, *The effects of anxiety, substance use and conduct disorders on risk of major depressive disorder*. Psychological Medicine, 2003. **33**(8): p. 1423-1432.

- 48. Kilpatrick, D.G., et al., *Violence and risk of PTSD, major depression, substance abuse/dependence, and comorbidity: results from the National Survey of Adolescents.* Journal of Consulting and Clinical Psychology, 2003. **71**(4): p. 692.
- 49. Merikangas, K., et al., *Comorbidity and boundaries of affective disorders with anxiety disorders and substance misuse: results of an international task force.* The British Journal of Psychiatry, 1996. **168**(S30): p. 58-67.
- 50. Cédric, L., et al., When blue-collars feel blue: Depression and low occupational grade as synergistic predictors of incident cardiac events in middle-aged working individuals. Journal of Psychosomatic Research, 2017. **97**: p. 142.
- 51. Deschênes, S.S., et al., *Prediabetes, depressive and anxiety symptoms, and risk of type 2 diabetes: A community-based cohort study.* Journal of Psychosomatic Research, 2016. **89**: p. 85-90.
- 52. Letnes, J.M., et al., *Symptoms of depression and all-cause mortality in farmers, a cohort study: the HUNT study, Norway.* BMJ Open, 2016. **6**(5): p. e010783.
- 53. Chiang, H.-H., et al., Increased risk of progression to dialysis or death in CKD patients with depressive symptoms: A prospective 3-year follow-up cohort study. Journal of Psychosomatic Research, 2015. **79**(3): p. 228-232.
- 54. Azevedo Da Silva, M., et al., *Sleep duration and sleep disturbances partly explain the association between depressive symptoms and cardiovascular mortality: the Whitehall II cohort study.* Journal of Sleep Research, 2014. **23**(1): p. 94-97.
- 55. Feng, L., et al., *Prevalence of depression in myocardial infarction: A PRISMA-compliant meta-analysis.* Medicine, 2019. **98**(8).
- 56. Sundbøll, J., *Depression, stroke, and dementia in patients with myocardial infarction.* Danish Medical Journal, 2018. **65**(4).
- 57. Lecheler, L., et al., *The frequent and underrecognised co-occurrence of acute exacerbated COPD and depression warrants screening: a systematic review.* European Respiratory Review, 2017. **26**(144): p. 170026.
- 58. Lin, M.-C., et al., *Increased risk of depression in patients with rheumatoid arthritis: a seven-year population-based cohort study.* Clinics, 2015. **70**(2): p. 91-96.
- 59. Marrie, R.A., et al., *Physical comorbidities increase the risk of psychiatric comorbidity in multiple sclerosis*. Brain and Behavior, 2016. **6**(9).
- 60. Hung, M.-S., et al., Incidence and risk factors of depression after diagnosis of lung cancer: A nationwide population-based study. Medicine, 2017. **96**(19).
- 61. Chen, C.Y., et al., *Risk of depression following uterine cancer: A nationwide population-based study.* Psycho-Oncology, 2017.
- 62. Lu, M.-K., et al., *Sleep apnea is associated with an increased risk of mood disorders: a population-based cohort study.* Sleep and Breathing, 2017. **21**(2): p. 243-253.
- 63. Feng, H.-P., et al., *Risk of anxiety and depressive disorders in patients with myocardial infarction: A nationwide population-based cohort study.* Medicine, 2016. **95**(34).

- 64. Salo, P., et al., *Insomnia symptoms as a predictor of incident treatment for depression: prospective cohort study of 40,791 men and women.* Sleep Medicine, 2012. **13**(3): p. 278-284.
- 65. Poulsen, P.H., K. Biering, and J.H. Andersen, *The association between leisure time physical activity in adolescence and poor mental health in early adulthood: a prospective cohort study.* BMC Public Health, 2016. **16**(1): p. 3.
- 66. Griffiths, A., et al., *Association of physical activity with future mental health in older, mid-life and younger women*. The European Journal of Public Health, 2014. **24**(5): p. 813-818.
- 67. Bonde, J.P., *Psychosocial factors at work and risk of depression: a systematic review of the epidemiological evidence*. Occup Environ Med, 2008. **65**(7): p. 438-45.
- 68. Schwarzbach, M., et al., *Social relations and depression in late life-a systematic review.* Int J Geriatr Psychiatry, 2014. **29**(1): p. 1-21.
- 69. Stansfeld, S.A., et al., *Repeated job strain and the risk of depression: longitudinal analyses from the Whitehall II study.* Am J Public Health, 2012. **102**(12): p. 2360-6.
- 70. Wang, J., et al., *Business mergers and acquisitions and the risk of mental disorders: a population-based study.* Occup Environ Med, 2012: p. oemed-2011-100182.
- 71. Kidger, J., et al., *Teachers' wellbeing and depressive symptoms, and associated risk factors: A large cross sectional study in English secondary schools.* Journal of Affective Disorders, 2016. **192**: p. 76-82.
- 72. Lueboonthavatchai, P., *Role of stress areas, stress severity, and stressful life events on the onset of depressive disorder: a case-control study.* Journal of the Medical Association of Thailand, 2011. **92**(9): p. 1240.
- 73. Rusli, B.N., B.A. Edimansyah, and L. Naing, *Working conditions, self-perceived stress, anxiety, depression and quality of life: a structural equation modelling approach.* BMC Public Health, 2008. **8**(1): p. 48.
- 74. d'Errico, A., et al., *Workplace stress and prescription of antidepressant medications: a prospective study on a sample of Italian workers.* International Archives of Occupational and Environmental Health, 2011. **84**(4): p. 413-424.
- 75. Fushimi, M., S. Saito, and T. Shimizu, *Prevalence of depressive symptoms and related factors in Japanese employees as measured by the Center for Epidemiologic Studies Depression Scale (CES-D).* Community Mental Health Journal, 2013. **49**(2): p. 236-242.
- 76. Sugawara, N., et al., *Gender differences in factors associated with suicidal ideation and depressive symptoms among middle-aged workers in Japan.* Industrial Health, 2013. **51**(2): p. 202-213.
- 77. Cole, M.G. and N. Dendukuri, *Risk factors for depression among elderly community subjects: a systematic review and meta-analysis.* American Journal of Psychiatry, 2003. **160**(6): p. 1147-1156.
- 78. Nakata, A., et al., *Active and passive smoking and depression among Japanese workers*. Preventive Medicine, 2008. **46**(5): p. 451-456.
- 79. Meng, X. and C. D'Arcy, *The projected effect of risk factor reduction on major depression incidence: a 16-year longitudinal Canadian cohort of the National Population Health Survey.* Journal of Affective Disorders, 2014. **158**: p. 56-61.

- 80. Meyer, C.M., et al., *Incident hypertension associated with depression in the Baltimore Epidemiologic Catchment area follow-up study.* Journal of affective disorders, 2004. **83**(2): p. 127-133.
- 81. Ardito, C., A. d'Errico, and R. Leombruni, *Exposure to psychosocial factors at work and mental well- being in Europe/Esposizione ai fattori psicosociali a lavoro e benessere mentale in Europa*. La Medicina del lavoro, 2014. **105**(2): p. 85-99.
- 82. Battams, S., et al., *Workplace risk factors for anxiety and depression in male-dominated industries: a systematic review*. Health Psychology and Behavioral Medicine: an Open Access Journal, 2014. **2**(1): p. 983-1008.
- Kim, J.-H., et al., The effect of offspring on depressive disorder among old adults: Evidence from the Korean Longitudinal Study of Aging from 2006 to 2012. Archives of gerontology and geriatrics, 2015. 61(3): p. 351-362.
- 84. Levine, S.Z., *Low birth-weight and risk for major depression: A community-based longitudinal study.* Psychiatry research, 2014. **215**(3): p. 618-623.
- 85. Yoon, Y., et al., *Working hours and depressive symptoms: the role of job stress factors.* Annals of occupational and environmental medicine, 2018. **30**(1): p. 46.
- 86. Joscelyne, A., et al., *Mental Health Functioning in the Human Rights Field: Findings from an International Internet-Based Survey.* PloS one, 2015. **10**(12): p. e0145188.
- 87. Taneichi, H., et al., *Low self-efficacy is a risk factor for depression among male Japanese workers: a cohort study.* Industrial health, 2013. **51**(4): p. 452-458.
- 88. Zimmerman, F.J., D.A. Christakis, and A. Vander Stoep, *Tinker, tailor, soldier, patient: work attributes and depression disparities among young adults.* Social science & medicine, 2004. **58**(10): p. 1889-1901.
- 89. Kato, R., et al., *Heavy overtime work and depressive disorder among male workers*. Occupational Medicine, 2014: p. kqu120.
- 90. Madsen, I.E., et al., Job strain as a risk factor for clinical depression: systematic review and meta-analysis with additional individual participant data. Psychological medicine, 2017. **47**(8): p. 1342-1356.
- 91. Nielsen, M.B.D., et al., *Effort-reward imbalance at work and the risk of antidepressant treatment in the Danish workforce.* Journal of affective disorders, 2016. **196**: p. 248-251.
- 92. Peter, R., S. March, and J.-B. du Prel, *Are status inconsistency, work stress and work-family conflict associated with depressive symptoms? Testing prospective evidence in the lidA study.* Social Science & Medicine, 2016. **151**: p. 100-109.
- 93. Grynderup, M.B., et al., *Work-unit measures of organisational justice and risk of depression—a 2-year cohort study*. Occup Environ Med, 2013. **70**(6): p. 380-385.
- 94. Niedhammer, I., L. Malard, and J.-F. Chastang, *Occupational factors and subsequent major depressive and generalized anxiety disorders in the prospective French national SIP study.* BMC public health, 2015. **15**(1): p. 200.
- 95. Hyde, M., et al., *The impact of involuntary exit from employment in later life on the risk of major depression and being prescribed anti-depressant medication.* Aging & mental health, 2015. **19**(5): p. 381-389.

- 96. Jensen, H.K., et al., *Does dissatisfaction with psychosocial work climate predict depressive, anxiety and substance abuse disorders? A prospective study of Danish public service employees.* Journal of epidemiology and community health, 2010. **64**(9): p. 796-801.
- 97. Avčin, B.A., et al., *The present global financial and economic crisis poses an additional risk factor for mental health problems on the employees.* Psychiatria Danubina, 2011. **23**(1): p. 142-148.
- 98. Goldberg, P., et al., *Work conditions and mental health among prison staff in France*. Scandinavian journal of work, environment & health, 1996: p. 45-54.
- 99. Hakulinen, C., et al., *Personality and depressive symptoms: Individual participant meta-analysis of 10 cohort studies*. Depression and anxiety, 2015. **32**(7): p. 461-470.
- 100. Sakuraya, A., et al., *Workplace social capital and the onset of major depressive episode among workers in Japan: a 3-year prospective cohort study.* J Epidemiol Community Health, 2017. **71**(6): p. 606-612.
- 101. Dorner, T., et al., Synergistic effect between back pain and common mental disorders and the risk of future disability pension: a nationwide study from Sweden. Psychological medicine, 2016. **46**(2): p. 425-436.
- 102. Dorner, T., et al., Sickness absence due to back pain or depressive episode and the risk of all-cause and diagnosis-specific disability pension: A Swedish cohort study of 4,823,069 individuals. European Journal of Pain, 2015. **19**(9): p. 1308-1320.
- 103. Hakola, R., et al., *Persistent asthma, comorbid conditions and the risk of work disability: a prospective cohort study.* Allergy, 2011. **66**(12): p. 1598-1603.
- 104. Mäntyniemi, A., et al., Job strain and the risk of disability pension due to musculoskeletal disorders, depression or coronary heart disease: a prospective cohort study of 69 842 employees. Occup Environ Med, 2012: p. oemed-2011-100411.
- 105. Virtanen, M., et al., Overtime work as a predictor of major depressive episode: a 5-year follow-up of the Whitehall II study. PloS one, 2012. **7**(1): p. e30719.
- 106. Virtanen, M., et al., *Long working hours and symptoms of anxiety and depression: a 5-year follow-up of the Whitehall II study.* Psychological medicine, 2011. **41**(12): p. 2485-2494.
- 107. Guze, S.B., *Diagnostic and statistical manual of mental disorders, (DSM-IV)*. American Journal of Psychiatry, 1995. **152**(8): p. 1228-1228.
- 108. American Psychiatric Association, *Diagnostic and statistical manual of mental disorders : DSM-5*. 5th ed. 2013, Washington, D.C.: American Psychiatric Association. xliv, 947 p.
- 109. Rantala, M.J., et al., *Depression subtyping based on evolutionary psychiatry: Proximate mechanisms and ultimate functions.* Brain Behav Immun, 2018. **69**: p. 603-617.
- 110. American Psychiatric Association, *Diagnostic and statistical manual of mental disorders : DSM-IV: international version with ICD-10 codes.* 4th ed. 1995, Washington, DC: American Psychiatric Association. xxvii, 900 p.
- 111. Beck, A.T., *Thinking and Depression. II. Theory and Therapy.* Arch Gen Psychiatry, 1964 **10**: p. 561-71.
- 112. Beck, A.T., *Thinking and Depression. I. Idiosyncratic Content and Cognitive Distortions.* Arch Gen Psychiatry, 1963. **9**: p. 324-33.

- 113. Hagen, E.H., Evolutionary theories of depression: a critical review. Can J Psychiatry, 2011. 56(12): p. 716-26.
- 114. Rulcovius, G. and H.G. Reinhard, *Cognitive theories of depression. Implications for the investigation of emotional disturbances in childhood and adolescence.* Acta Paedopsychiatr, 1990. **53**(1): p. 62-70.
- 115. Kiecolt-Glaser, J.K., H.M. Derry, and C.P. Fagundes, *Inflammation: depression fans the flames and feasts on the heat.* Am J Psychiatry, 2015. **172**(11): p. 1075-91.
- 116. Maletic, V. and C.L. Raison, *Neurobiology of depression, fibromyalgia and neuropathic pain.* Front Biosci (Landmark Ed), 2009. **14**: p. 5291-338.
- 117. Massart, R., R. Mongeau, and L. Lanfumey, *Beyond the monoaminergic hypothesis: neuroplasticity and epigenetic changes in a transgenic mouse model of depression.* Philos Trans R Soc Lond B Biol Sci, 2012. **367**(1601): p. 2485-94.
- 118. Yohn, C.N., M.M. Gergues, and B.A. Samuels, *The role of 5-HT receptors in depression*. Mol Brain, 2017. **10**(1): p. 28.
- 119. Krishnadas, R. and J. Cavanagh, *Depression: an inflammatory illness?* J Neurol Neurosurg Psychiatry, 2012. **83**(5): p. 495-502.
- Brigitta, B., *Pathophysiology of depression and mechanisms of treatment*. Dialogues Clin Neurosci, 2002.
   4(1): p. 7-20.
- 121. Drevets, W.C., et al., Serotonin-1A receptor imaging in recurrent depression: replication and literature review. Nucl Med Biol, 2007. **34**(7): p. 865-77.
- 122. Werner, F.M. and R. Covenas, *Classical neurotransmitters and neuropeptides involved in major depression: a review.* Int J Neurosci, 2010. **120**(7): p. 455-70.
- Sargent, P.A., et al., Brain serotonin1A receptor binding measured by positron emission tomography with [11C]WAY-100635: effects of depression and antidepressant treatment. Arch Gen Psychiatry, 2000. 57(2): p. 174-80.
- 124. Boku, S., et al., *Neural basis of major depressive disorder: Beyond monoamine hypothesis.* Psychiatry Clin Neurosci, 2018. **72**(1): p. 3-12.
- 125. Gold, L., et al., *Cortical spreading depression-associated hyperemia in rats: involvement of serotonin.* Brain Res, 1998. **783**(2): p. 188-93.
- 126. Guppy, M., C.J. Fuery, and J.E. Flanigan, *Biochemical principles of metabolic depression*. Comp Biochem Physiol B Biochem Mol Biol, 1994. **109**(2-3): p. 175-89.
- 127. Kerr, D.I. and J. Ong, GABAB receptors. Pharmacol Ther, 1995. 67(2): p. 187-246.
- 128. France, C.M., P.H. Lysaker, and R.P. Robinson, *The "chemical imbalance" explanation for depression: Origins, lay endorsement, and clinical implications.* Professional Psychology: Research and Practice, 2007. **38**(4): p. 411.
- 129. Arroll, B., et al., *Antidepressants versus placebo for depression in primary care.* Cochrane Database Syst Rev, 2009(3): p. Cd007954.

- 130. Machado, M. and T.R. Einarson, *Comparison of SSRIs and SNRIs in major depressive disorder: a metaanalysis of head-to-head randomized clinical trials.* J Clin Pharm Ther, 2010. **35**(2): p. 177-88.
- 131. Anderson, H.D., et al., *Rates of 5 common antidepressant side effects among new adult and adolescent cases of depression: a retrospective US claims study.* Clinical therapeutics, 2012. **34**(1): p. 113-123.
- 132. Nutt, D.J., et al., *Mechanisms of action of selective serotonin reuptake inhibitors in the treatment of psychiatric disorders*. Eur Neuropsychopharmacol, 1999. **9 Suppl 3**: p. S81-6.
- 133. Mayo Clinic. *Selective serotonin reuptake inhibitors (SSRIs)*. 2019; Available from: <u>https://www.mayoclinic.org/diseases-conditions/depression/in-depth/ssris/art-20044825</u>.
- 134. Mayo Clinic. *Serotonin and norepinephrine reuptake inhibitors (SNRIs)*. 2019; Available from: https://www.mayoclinic.org/diseases-conditions/depression/in-depth/antidepressants/art-20044970.
- 135. Lambert, O. and M. Bourin, *SNRIs: mechanism of action and clinical features.* Expert review of neurotherapeutics, 2002. **2**(6): p. 849-858.
- 136. Stahl, S.M., et al., *SNRIs: their pharmacology, clinical efficacy, and tolerability in comparison with other classes of antidepressants.* CNS Spectr, 2005. **10**(9): p. 732-47.
- 137. Gillman, P., *Tricyclic antidepressant pharmacology and therapeutic drug interactions updated.* British journal of pharmacology, 2007. **151**(6): p. 737-748.
- 138. Mayo Clinic. *Tricyclic antidepressants and tetracyclic antidepressants*. 2019; Available from: https://www.mayoclinic.org/diseases-conditions/depression/in-depth/antidepressants/art-20046983.
- 139. Mayo Clinic. *Monoamine oxidase inhibitors (MAOIs)*. 2019; Available from: <u>https://www.mayoclinic.org/diseases-conditions/depression/in-depth/maois/art-20043992</u>.
- 140. Hirsch, M. and R.J. Birnbaum, *Monoamine oxidase inhibitors (MAOIs) for treating depressed adults.* Up-ToDate, Basow, DS (Ed), UpToDate, Waltham, MA, 2012.
- 141. Krishnan, K.R.R., Monoamine Oxidase Inhibitors, in The American Psychiatric Association Publishing Textbook of Psychopharmacology. 2017.
- 142. Racagni, G. and M. Popoli, *Cellular and molecular mechanisms in the long-term action of antidepressants.* Dialogues Clin Neurosci, 2008. **10**(4): p. 385-400.
- 143. Rial, D., et al., *Depression as a Glial-Based Synaptic Dysfunction*. Front Cell Neurosci, 2015. **9**: p. 521.
- 144. Yirmiya, R., N. Rimmerman, and R. Reshef, *Depression as a microglial disease*. Trends Neurosci, 2015. **38**(10): p. 637-658.
- 145. Patten, S.B., et al., *Validity of four screening scales for major depression in MS*. Multiple Sclerosis Journal, 2015. **21**(8): p. 1064-1071.
- 146. Anguelova, M., C. Benkelfat, and G. Turecki, *A systematic review of association studies investigating genes coding for serotonin receptors and the serotonin transporter: I. Affective disorders.* Molecular psychiatry, 2003. **8**(6): p. 574.
- 147. Gonda, X., et al., Significance of risk polymorphisms for depression depends on stress exposure. Scientific reports, 2018. **8**(1): p. 3946.

- 148. Kohler, O., et al., *Effect of anti-inflammatory treatment on depression, depressive symptoms, and adverse effects: a systematic review and meta-analysis of randomized clinical trials.* JAMA Psychiatry, 2014. **71**(12): p. 1381-91.
- 149. Rosenblat, J.D., et al., *Anti-inflammatory agents in the treatment of bipolar depression: a systematic review and meta-analysis.* Bipolar Disord, 2016. **18**(2): p. 89-101.
- 150. Raison, C.L. and A.H. Miller, *The evolutionary significance of depression in Pathogen Host Defense (PATHOS-D)*. Mol Psychiatry, 2013. **18**(1): p. 15-37.
- 151. Ouakinin, S.R.S., D.P. Barreira, and C.J. Gois, *Depression and Obesity: Integrating the Role of Stress, Neuroendocrine Dysfunction and Inflammatory Pathways.* Front Endocrinol (Lausanne), 2018. **9**: p. 431.
- 152. American Psychological Association, *APA Dictionary of Clinical Psychology*. 2012, Washington, DC: American Psychological Association.
- 153. SELIGMAN, M.E. and S.F. MAIER, *FAILURE TO ESCAPE TRAUMATIC SHOCK*. Journal of Experimental Psychology., 1967. **74**(1): p. 1-9.
- 154. Seligman, M.E., *Learned helplessness as a model of depression. Comment and integration.* J Abnorm Psychol, 1978. **87**(1): p. 165-79.
- 155. Miller, W.R., M.E. Seligman, and H.M. Kurlander, *Learned helplessness, depression, and anxiety.* J Nerv Ment Dis, 1975. **161**(5): p. 347-57.
- 156. Schroder, K.E., *Coping competence as predictor and moderator of depression among chronic disease patients.* J Behav Med, 2004. **27**(2): p. 123-45.
- 157. Wood, T.J., et al., *Preoperative Predictors of Pain Catastrophizing, Anxiety, and Depression in Patients Undergoing Total Joint Arthroplasty.* J Arthroplasty, 2016.
- 158. Weiss, K.E., et al., Acceptance of pain: associations with depression, catastrophizing, and functional disability among children and adolescents in an interdisciplinary chronic pain rehabilitation program. J Pediatr Psychol, 2013. **38**(7): p. 756-65.
- 159. Velly, A.M., et al., *The effect of catastrophizing and depression on chronic pain--a prospective cohort study of temporomandibular muscle and joint pain disorders.* Pain, 2011. **152**(10): p. 2377-83.
- 160. Linton, S.J., et al., *The role of depression and catastrophizing in musculoskeletal pain.* Eur J Pain, 2011. **15**(4): p. 416-22.
- 161. Edwards, R.R., et al., *Pain, catastrophizing, and depression in the rheumatic diseases.* Nat Rev Rheumatol, 2011. **7**(4): p. 216-24.
- 162. Trocoli, T.O. and R.V. Botelho, *Prevalence of anxiety, depression and kinesiophobia in patients with low back pain and their association with the symptoms of low back spinal pain.* Rev Bras Reumatol Engl Ed, 2016. **56**(4): p. 330-6.
- 163. Oskay, D., et al., *Relationship between kinesiophobia and pain, quality of life, functional status, disease activity, mobility, and depression in patients with ankylosing spondylitis.* Turk J Med Sci, 2017. **47**(5): p. 1340-1347.

- Filardo, G., et al., *Kinesiophobia and depression affect total knee arthroplasty outcome in a multivariate analysis of psychological and physical factors on 200 patients*. Knee Surg Sports Traumatol Arthrosc, 2017.
   25(11): p. 3417-3423.
- 165. Seligman, M.E., *Learned optimism.* 1991, New York: Knopf.
- 166. Thorn, B.E., et al., *Literacy-Adapted Cognitive Behavioral Therapy Versus Education for Chronic Pain at Low-Income Clinics: A Randomized Controlled Trial.* Ann Intern Med, 2018. **168**(7): p. 471-480.
- 167. Clark, D.A. and A.T. Beck, *Cognitive theory and therapy of anxiety and depression: convergence with neurobiological findings.* Trends Cogn Sci, 2010. **14**(9): p. 418-24.
- 168. Beck, A.T., *The evolution of the cognitive model of depression and its neurobiological correlates.* Am J Psychiatry, 2008. **165**(8): p. 969-77.
- 169. Franklin, G., A.J. Carson, and K.A. Welch, *Cognitive behavioural therapy for depression: systematic review of imaging studies.* Acta Neuropsychiatr, 2016. **28**(2): p. 61-74.
- 170. Berecz, H., *Theory of Mind in Depressive Disorders: A Review of the Literature*. Psychopathology, 2106. **49**(3).
- 171. Bora, E. and M. Berk, *Theory of mind in major depressive disorder: A meta-analysis.* J Affect Disord, 2016. **191**: p. 49-55.
- 172. Farnia, V., et al., Comparison of trauma-focused cognitive behavioral therapy and theory of mind: Improvement of posttraumatic growth and emotion regulation strategies. J Educ Health Promot, 2018. 7: p. 58.
- 173. Berlim, M.T., et al., *Theory of mind in subjects with major depressive disorder: is it influenced by repetitive transcranial magnetic stimulation?* World J Biol Psychiatry, 2012. **13**(6): p. 474-9.
- 174. Cotelli, M., et al., *Enhancing theory of mind in behavioural variant frontotemporal dementia with transcranial direct current stimulation.* Cogn Affect Behav Neurosci, 2018. **18**(6): p. 1065-1075.
- 175. Adenzato, M., et al., *Transcranial direct current stimulation enhances theory of mind in Parkinson's disease patients with mild cognitive impairment: a randomized, double-blind, sham-controlled study*. Transl Neurodegener, 2019. **8**: p. 1.
- 176. Kapur, S., A.G. Phillips, and T.R. Insel, *Why has it taken so long for biological psychiatry to develop clinical tests and what to do about it?* Molecular Psychiatry, 2012. **17**: p. 1174.
- 177. Rapin, I., Classification of behaviorally defined disorders: biology versus the DSM. J Autism Dev Disord, 2014.
   44(10): p. 2661-6.
- 178. Keller, M.C. and R.M. Nesse, *Is low mood an adaptation? Evidence for subtypes with symptoms that match precipitants.* J Affect Disord, 2005. **86**(1): p. 27-35.
- 179. Keller, M.C. and R.M. Nesse, *The evolutionary significance of depressive symptoms: different adverse situations lead to different depressive symptom patterns.* J Pers Soc Psychol, 2006. **91**(2): p. 316-30.
- 180. Cosmides, L. and J. Tooby, *Evolutionary Psychology and the Emotions*, in *Handbook of emotions*, M. Lewis and J.M. Haviland-Jones, Editors. 2000, Guilford Press: New York. p. xvi, 720 p.

- 181. Tooby, J. and L. Cosmides, *The past explains the present: Emotional adaptations and the structure of ancestral environments.* Ethology & Sociobiology, 1990. **11**(4-5): p. 375-424.
- 182. Tooby, J. and L. Cosmides, *Evolutionary Psychology and the Emotions*, in *Handbook of emotions*, M. Lewis, J.M. Haviland-Jones, and L.F. Barrett, Editors. 2008, Guilford Press: New York. p. 114-137.
- 183. Neese, R.M., Is Depression an Adaptation? Archives of General Psychiatry, 2005. 57(1): p. 14-20.
- 184. Nettle, D., *Evolutionary origins of depression: a review and reformulation.* J Affect Disord, 2004. **81**(2): p. 91-102.
- 185. Miller, G., *Mental traits as fitness indicators. Expanding evolutionary psychology's adaptationism.* Ann N Y Acad Sci, 2000. **907**: p. 62-74.
- 186. Al-Shawaf, L., et al., *Human Emotions: An Evolutionary Psychological Perspective*. Emotion Review, 2016. **8**(2): p. 173-186.
- 187. Flannelly, K.J., et al., *Beliefs, mental health, and evolutionary threat assessment systems in the brain.* J Nerv Ment Dis, 2007. **195**(12): p. 996-1003.
- 188. Cannon WB, Bodily changes in pain, hunger, fear, and rage. 1929, New York: Appleton-Century.
- 189. Cantor, C., *Evolution and posttraumatic stress : disorders of vigilance and defence*. 2005, Hove, East Sussex ; New York: Brunner-Routledge. xiv, 222 p.
- 190. Jacobson, N.C., *Current evolutionary adaptiveness of psychiatric disorders: Fertility rates, parent-child relationship quality, and psychiatric disorders across the lifespan.* J Abnorm Psychol, 2016. **125**(6): p. 824-39.
- 191. Myers, S. and S.E. Johns, *Male infants and birth complications are associated with increased incidence of postnatal depression.* Soc Sci Med, 2019. **220**: p. 56-64.
- 192. Heym, N., et al., *The role of microbiota and inflammation in self-judgement and empathy: implications for understanding the brain-gut-microbiome axis in depression*. Psychopharmacology (Berl), 2019.
- 193. Crawford, B., et al., DNA methylation and inflammation marker profiles associated with a history of *depression*. Hum Mol Genet, 2018. **27**(16): p. 2840-2850.
- 194. Buras, A., N. Waszkiewicz, and A. Szulc, *Depression and inflammation in rheumatic diseases*. Postepy Hig Med Dosw (Online), 2016. **70**(0): p. 162-8.
- 195. Strawbridge, R., et al., *Inflammation and clinical response to treatment in depression: A meta-analysis.* Eur Neuropsychopharmacol, 2015. **25**(10): p. 1532-43.
- 196. Miller, A.H. and C.L. Raison, *The role of inflammation in depression: from evolutionary imperative to modern treatment target.* Nat Rev Immunol, 2015. **16**(1): p. 22-34.
- 197. Slavich, G.M. and M.R. Irwin, From Stress to Inflammation and Major Depressive Disorder: A Social Signal Transduction Theory of Depression. Psychol Bull, 2014.
- 198. Raison, C.L., L. Capuron, and A.H. Miller, *Cytokines sing the blues: inflammation and the pathogenesis of depression.* Trends Immunol, 2006. **27**(1): p. 24-31.

- 199. Raison, C.L. and A.H. Miller, *Pathogen-Host Defense in the Evolution of Depression: Insights into Epidemiology, Genetics, Bioregional Differences and Female Preponderance.* Neuropsychopharmacology, 2017. **42**(1): p. 5-27.
- 200. Miller, A.H. and C.L. Raison, *The role of inflammation in depression: from evolutionary imperative to modern treatment target.* Nat Rev Immunol, 2016. **16**(1): p. 22-34.
- 201. Cosmides, L. and J. Tooby, *Evolutionary psychology: new perspectives on cognition and motivation.* Annu Rev Psychol, 2013. **64**: p. 201-29.
- 202. Giosan, C., V. Muresan, and R. Moldovan, *Cognitive evolutionary therapy for depression: a case study.* Clin Case Rep, 2014. **2**(5): p. 228-36.
- 203. Thornhill, R. and N.W. Thornhill, *The evolution of psychological pain.*, in *Sociobiology and the social sciences*, R.W. Bell and N.J. Bell, Editors. 1989, Texas Tech University Press. p. 73-103.
- 204. Horwitz, A.V. and J.C. Wakefield, *The loss of sadness : how psychiatry transformed normal sorrow into depressive disorder*. 2007, Oxford ; New York: Oxford University Press. xiii, 287 p.
- 205. Eisenberger, N.I. and M.D. Lieberman, *Why rejection hurts: a common neural alarm system for physical and social pain.* Trends Cogn Sci, 2004. **8**(7): p. 294-300.
- 206. Fernie, B.A., J. Kollmann, and R.G. Brown, *Cognitive behavioural interventions for depression in chronic neurological conditions: a systematic review.* J Psychosom Res, 2015. **78**(5): p. 411-9.
- 207. Wolpert, L., Depression in an evolutionary context. Philos Ethics Humanit Med, 2008. 3: p. 8.
- 208. Al-Shawaf, L., *The evolutionary psychology of hunger*. Appetite, 2016. **105**: p. 591-5.
- 209. Gross, J.J., J.M. Richards, and O.P. John, *Emotion regulation in everyday life*. Emotion regulation in couples and families: Pathways to dysfunction and health, 2006. **2006**: p. 13-35.
- 210. Jobes, D.A., et al., A Randomized Controlled Trial of the Collaborative Assessment and Management of Suicidality versus Enhanced Care as Usual With Suicidal Soldiers. Psychiatry, 2017. **80**(4): p. 339-356.
- 211. Ryberg, W., et al., *Managing suicidality within specialized care: A randomized controlled trial.* J Affect Disord, 2019. **249**: p. 112-120.
- 212. American Psychiatric Association, *Diagnostic and statistical manual of mental disorders (DSM-5®)*. 2013: American Psychiatric Pub.
- 213. World Health Organization. International Statistical Classification of Diseases and Related Health Problems 10th Revision. 2016; Available from: <a href="http://www.who.int/classifications/icd/en/">http://www.who.int/classifications/icd/en/</a>.
- 214. Spitzer, R.L., et al., *Validation and utility of a self-report version of PRIME-MD: the PHQ primary care study.* Jama, 1999. **282**(18): p. 1737-1744.
- 215. Hides, L., et al., *Reliability and validity of the Kessler 10 and Patient Health Questionnaire among injecting drug users*. Australian & New Zealand Journal of Psychiatry, 2007. **41**(2): p. 166-168.
- 216. Harvey, S., et al., *Depression and work performance: an ecological study using web-based screening.* Occupational Medicine, 2011. **61**(3): p. 209-211.

- 217. Zhou, K. and P. Jia, *Depressive symptoms in patients with wounds: A cross-sectional study.* Wound repair and regeneration, 2016. **24**(6): p. 1059-1065.
- 218. Downey, L., et al., *Measuring Depression-Severity in Critically III Patients' Families with the Patient Health Questionnaire (PHQ): Tests for Unidimensionality and Longitudinal Measurement Invariance, with Implications for CONSORT.* Journal of pain and symptom management, 2016. **51**(5): p. 938-946.
- 219. Dum, M., et al., *Comparing the BDI-II and the PHQ-9 with outpatient substance abusers*. Addictive behaviors, 2008. **33**(2): p. 381-387.
- 220. Volker, D., et al., Validation of the patient health questionnaire-9 for major depressive disorder in the occupational health setting. Journal of occupational rehabilitation, 2016. **26**(2): p. 237-244.
- 221. Williams, R.T., et al., *Evaluating the psychometric properties and responsiveness to change of 3 depression measures in a sample of persons with traumatic spinal cord injury and major depressive disorder.* Archives of physical medicine and rehabilitation, 2016. **97**(6): p. 929-937.
- 222. Phelan, E., et al., A study of the diagnostic accuracy of the PHQ-9 in primary care elderly. BMC family practice, 2010. **11**(1): p. 63.
- 223. Henkel, V., et al., Use of brief depression screening tools in primary care: consideration of heterogeneity in performance in different patient groups. General hospital psychiatry, 2004. **26**(3): p. 190-198.
- 224. Schueller, S.M., et al., *Cut points on the Patient Health Questionnaire (PHQ-9) that predict response to cognitive–behavioral treatments for depression.* General hospital psychiatry, 2015. **37**(5): p. 470-475.
- Kung, S., et al., Comparing the Beck Depression Inventory-II (BDI-II) and Patient Health Questionnaire (PHQ-9) depression measures in an integrated mood disorders practice. Journal of affective disorders, 2013.
   145(3): p. 341-343.
- 226. Kounali, D.Z., et al., *The relative responsiveness of test instruments can be estimated using a meta-analytic approach: an illustration with treatments for depression.* Journal of clinical epidemiology, 2016. **77**: p. 68-77.
- 227. Löwe, B., et al., *Monitoring depression treatment outcomes with the patient health questionnaire-9.* Medical care, 2004. **42**(12): p. 1194-1201.
- 228. Spangenberg, L., et al., *Differences in Patient Health Questionnaire and Aachen Depression Item Bank scores between tablet versus paper-and-pencil administration.* Quality of Life Research, 2015. **24**(12): p. 3023-3032.
- 229. Thapar, A., et al., *Detecting recurrent major depressive disorder within primary care rapidly and reliably using short questionnaire measures.* Br J Gen Pract, 2014. **64**(618): p. e31-e37.
- 230. Guo, B., et al., *Factor structure and longitudinal measurement invariance of PHQ-9 for specialist mental health care patients with persistent major depressive disorder: Exploratory Structural Equation Modelling.* Journal of affective disorders, 2017. **219**: p. 1-8.
- 231. Turvey, C., et al., *Validity of the Patient Health Questionnaire, PHQ-9, administered through interactivevoice-response technology.* Journal of telemedicine and telecare, 2012. **18**(6): p. 348-351.
- 232. Mogge, N.L., *The Assessment of Depression Inventory (ADI): An appraisal of validity in an inpatient sample.* Depression and anxiety, 2006. **23**(7): p. 434-436.

- 233. Furlanetto, L.M., M.V. Mendlowicz, and J.R. Bueno, *The validity of the Beck Depression Inventory-Short Form as a screening and diagnostic instrument for moderate and severe depression in medical inpatients.* Journal of affective disorders, 2005. **86**(1): p. 87-91.
- 234. Aalto, A.-M., et al., *The Beck Depression Inventory and General Health Questionnaire as measures of depression in the general population: a validation study using the Composite International Diagnostic Interview as the gold standard.* Psychiatry research, 2012. **197**(1): p. 163-171.
- 235. Geisser, M.E., R.S. Roth, and M.E. Robinson, *Assessing depression among persons with chronic pain using the Center for Epidemiological Studies-Depression Scale and the Beck Depression Inventory: a comparative analysis.* The Clinical journal of pain, 1997. **13**(2): p. 163-170.
- 236. Lasa, L., et al., *The use of the Beck Depression Inventory to screen for depression in the general population: a preliminary analysis.* Journal of affective disorders, 2000. **57**(1): p. 261-265.
- 237. Schneibel, R., et al., Sensitivity to detect change and the correlation of clinical factors with the Hamilton Depression Rating Scale and the Beck Depression Inventory in depressed inpatients. Psychiatry research, 2012. **198**(1): p. 62-67.
- 238. Oliver, J. and M. Simmons, *Depression as measured by the DSM-III and the Beck Depression Inventory in an unselected adult population*. Journal of consulting and clinical psychology, 1984. **52**(5): p. 892.
- 239. Whooley, M., et al., *Case-finding instruments for depression. Two questions are as good as many.* ACP JOURNAL CLUB, 1998. **128**: p. 10-10.
- 240. Wong, W.S., et al., *Assessing depression in patients with chronic pain: a comparison of three rating scales.* Journal of affective disorders, 2011. **133**(1): p. 179-187.
- 241. Beck, A.T., et al., *Screening for major depression disorders in medical inpatients with the Beck Depression Inventory for Primary Care.* Behaviour research and therapy, 1997. **35**(8): p. 785-791.
- 242. Viinamäki, H., et al., *Is the Beck Depression Inventory suitable for screening major depression in different phases of the disease?* Nordic journal of psychiatry, 2004. **58**(1): p. 49-53.
- 243. Schaefer, A., et al., *Comparison of the validities of the Beck, Zung, and MMPI Depression Scales.* Journal of consulting and clinical psychology, 1985. **53**(3): p. 415.
- 244. Keilp, J.G., et al., *Suicidal ideation and the subjective aspects of depression*. Journal of affective disorders, 2012. **140**(1): p. 75-81.
- 245. Stulz, N. and P. Crits-Christoph, *Distinguishing anxiety and depression in self-report: purification of the beck anxiety inventory and beck depression inventory-II.* Journal of Clinical Psychology, 2010. **66**(9): p. 927-940.
- 246. Walter, L.J., et al., *The Depression—Arkansas scale: A validation study of a new brief depression scale in an HMO*. Journal of clinical psychology, 2003. **59**(4): p. 465-481.
- 247. Campbell, M., et al., A comparison of the psychometric strengths of the public-domain Zung Self-rating Depression Scale with the proprietary Beck Depression Inventory-II in Barbados. West Indian Medical Journal, 2012. **61**(5): p. 483-488.
- 248. Steer, R.A., et al., Further evidence for the construct validity of the Beck Depression Inventory-II with psychiatric outpatients. Psychological Reports, 1997. **80**(2): p. 443-446.

- 249. Faravelli, C., G. Albanesi, and E. Poli, *Assessment of depression: a comparison of rating scales.* Journal of affective disorders, 1986. **11**(3): p. 245-253.
- 250. Kneipp, S.M., et al., *Comparison of depressive symptom severity scores in low-income women*. Nursing research, 2010. **59**(6): p. 380.
- 251. Vanheule, S., et al., *The factor structure of the Beck Depression Inventory–II: An evaluation*. Assessment, 2008. **15**(2): p. 177-187.
- 252. Palmer, G.A., et al., *Psychometric properties of the Beck Depression Inventory-II for OEF/OIF veterans in a polytrauma sample.* Military medicine, 2014. **179**(8): p. 879-884.
- 253. Dahlstrom, W.G., J.D. Brooks, and C.D. Peterson, *The Beck Depression Inventory: Item order and the impact of response sets.* Journal of Personality Assessment, 1990. **55**(1-2): p. 224-233.
- 254. Burkhart, B.R., et al., *The measurement of depression: enhancing the predictive validity of the Beck Depression Inventory.* Journal of clinical psychology, 1984. **40**(6): p. 1368-1372.
- 255. O'Hara, M.M., S.D. Sprinkle, and N.A. Ricci, *Beck Depression Inventory-II: college population study.* Psychological Reports, 1998. **82**(3\_suppl): p. 1395-1401.
- 256. Beck, A.T. and R.A. Steer, *Internal consistencies of the original and revised Beck Depression Inventory*. Journal of clinical psychology, 1984. **40**(6): p. 1365-1367.
- 257. Beck, A.T., et al., *Comparison of Beck Depression Inventories-IA and-II in psychiatric outpatients*. Journal of Personality Assessment, 1996. **67**(3): p. 588-597.
- 258. Viljoen, J.L., et al., *Factor Structure of the Beck Depression Inventory—II in a Medical Outpatient Sample.* Journal of Clinical Psychology in Medical Settings, 2003. **10**(4): p. 289-291.
- 259. Tsujii, N., et al., *Discrepancy between self-and observer-rated depression severities as a predictor of vulnerability to suicide in patients with mild depression.* Journal of affective disorders, 2014. **161**: p. 144-149.
- 260. Steer, R.A., et al., *Common and specific dimensions of self-reported anxiety and depression: the BDI-II versus the BDI-IA*. Behaviour research and therapy, 1998. **37**(2): p. 183-190.
- 261. Campbell, I.M., P.M. Burgess, and S.J. Finch, *A factorial analysis of BDI scores*. Journal of Clinical Psychology, 1984. **40**(4): p. 992-996.
- 262. Quilty, L.C., K.A. Zhang, and R.M. Bagby, *The latent symptom structure of the Beck Depression Inventory–II in outpatients with major depression*. Psychological Assessment, 2010. **22**(3): p. 603.
- 263. King, D.A. and A.M. Buchwald, Sex differences in subclinical depression: Administration of the Beck Depression Inventory in public and private disclosure situations. Journal of Personality and Social Psychology, 1982. 42(5): p. 963.
- 264. Ward, L.C., *Comparison of factor structure models for the Beck Depression Inventory--II*. Psychological Assessment, 2006. **18**(1): p. 81.
- 265. Ahava, G.W. and C. Iannone, *Is the Beck Depression Inventory reliable over time? An evaluation of multiple test-retest reliability in a nonclinical college student sample.* Journal of Personality Assessment, 1998. **70**(2): p. 222-231.

- 266. Ball, R. and R.A. Steer, *Mean Beck Depression Inventory-II scores of outpatients with dysthymic or recurrentepisode major depressive disorders.* Psychological reports, 2003. **93**(2): p. 507-512.
- 267. Piersma, H.L., W.M. Reaume, and J.L. Boes, *The Brief Symptom Inventory (BSI) as an outcome measure for adult psychiatric inpatients.* Journal of Clinical Psychology, 1994. **50**(4): p. 555-563.
- 268. Petkus, A.J., et al., *Evaluation of the factor structure and psychometric properties of the brief symptom inventory*—18 with homebound older adults. International journal of geriatric psychiatry, 2010. **25**(6): p. 578-587.
- 269. Meijer, R.R., R.M. de Vries, and V. van Bruggen, *An evaluation of the Brief Symptom Inventory–18 using item response theory: Which items are most strongly related to psychological distress?* Psychological assessment, 2011. **23**(1): p. 193.
- 270. Zimmerman, M., et al., *Determining remission from depression on two self-report symptom scales: a comparison of the Quick Inventory of Depressive Symptomatology and the Clinically Useful Depression Outcome Scale.* Comprehensive psychiatry, 2012. **53**(7): p. 1034-1038.
- 271. Rush, A.J., et al., *The 16-Item Quick Inventory of Depressive Symptomatology (QIDS), clinician rating (QIDS-C), and self-report (QIDS-SR): a psychometric evaluation in patients with chronic major depression.* Biological psychiatry, 2003. **54**(5): p. 573-583.
- 272. Brown, E.S., et al., *The Quick Inventory of Depressive Symptomatology-Self-report: a psychometric evaluation in patients with asthma and major depressive disorder.* Annals of Allergy, Asthma & Immunology, 2008. **100**(5): p. 433-438.
- 273. Lamoureux, B.E., et al., *Using the QIDS-SR16 to identify major depressive disorder in primary care medical patients.* Behavior therapy, 2010. **41**(3): p. 423-431.
- 274. Trivedi, M.H., et al., *The Inventory of Depressive Symptomatology, Clinician Rating (IDS-C) and Self-Report (IDS-SR), and the Quick Inventory of Depressive Symptomatology, Clinician Rating (QIDS-C) and Self-Report (QIDS-SR) in public sector patients with mood disorders: a psychometric evaluation.* Psychological medicine, 2004. **34**(1): p. 73-82.
- 275. Rush, A.J., et al., *An evaluation of the quick inventory of depressive symptomatology and the hamilton rating scale for depression: a sequenced treatment alternatives to relieve depression trial report.* Biological psychiatry, 2006. **59**(6): p. 493-501.
- 276. Bernstein, I.H., et al., *Clinical vs. self-report versions of the quick inventory of depressive symptomatology in a public sector sample.* Journal of psychiatric research, 2007. **41**(3): p. 239-246.
- 277. Bernstein, I.H., et al., *Screening for major depression in private practice*. Journal of psychiatric practice, 2009. **15**(2): p. 87.
- 278. Doraiswamy, P.M., et al., *Diagnostic utility of the Quick Inventory of Depressive Symptomatology (QIDS-C16 and QIDS-SR16) in the elderly.* Acta Psychiatrica Scandinavica, 2010. **122**(3): p. 226-234.
- 279. Cameron, I.M., et al., *Psychometric properties of the Quick Inventory of Depressive Symptomatology (QIDS-SR) in UK primary care.* Journal of psychiatric research, 2013. **47**(5): p. 592-598.
- 280. Surís, A., et al., *Psychometric validation of the 16 item Quick Inventory of Depressive Symptomatology Self-Report Version (QIDS-SR16) in military veterans with PTSD.* Journal of affective disorders, 2016. **202**: p. 16-22.

- 281. Bruns, D. and J. Disorbio, *Battery for health improvement 2*. 2003, Minneapolis, MN, USA: Pearson.
- 282. Disorbio, J.M., D. Bruns, and G. Barolat, *Assessment and treatment of chronic pain*. Practical Pain Management, 2006. **2**.
- 283. Bruns, D. and J.M. Disorbio, *The psychological evaluation of patients with chronic pain: a review of BHI 2 clinical and forensic interpretive considerations*. Psychological injury and law, 2014. **7**(4): p. 335-361.
- 284. Bruns, D. and J.M. Disorbio, Assessment of biopsychosocial risk factors for medical treatment: a collaborative approach. J Clin Psychol Med Settings, 2009. **16**(2): p. 127-47.
- 285. Wada, K., et al., Validity of the Center for Epidemiologic Studies Depression Scale as a screening instrument of major depressive disorder among Japanese workers. American Journal of Industrial Medicine, 2007.
   50(1): p. 8-12.
- 286. Cheng, S.T. and A. Chan, *The center for epidemiologic studies depression scale in older Chinese: thresholds for long and short forms.* International journal of geriatric psychiatry, 2005. **20**(5): p. 465-470.
- 287. Turk, D.C. and A. Okifuji, *Detecting depression in chronic pain patients: adequacy of self-reports.* Behaviour research and therapy, 1994. **32**(1): p. 9-16.
- 288. Tuunainen, A., et al., Short version of the CES-D (Burnam screen) for depression in reference to the structured psychiatric interview. Psychiatry research, 2001. **103**(2): p. 261-270.
- 289. Lyness, J.M., et al., Screening for depression in elderly primary care patients: A comparison of the Center for Epidemiologic Studies—Depression Scale and the Geriatric Depression Scale. Archives of internal medicine, 1997. 157(4): p. 449-454.
- 290. Zauszniewski, J.A. and A.K. Bekhet, *Screening measure for early detection of depressive symptoms: The depressive cognition scale.* Western Journal of Nursing Research, 2012. **34**(2): p. 230-244.
- 291. Cho, M., et al., *Concordance between two measures of depression in the Hispanic Health and Nutrition Examination Survey*. Social Psychiatry and Psychiatric Epidemiology, 1993. **28**(4): p. 156-163.
- Irwin, M., K.H. Artin, and M.N. Oxman, Screening for depression in the older adult: criterion validity of the 10-item Center for Epidemiological Studies Depression Scale (CES-D). Archives of internal medicine, 1999.
   159(15): p. 1701-1704.
- 293. Nishiyama, T., N. Ozaki, and N. Iwata, *Practice-based depression screening for psychiatry outpatients: Feasibility comparison of two-types of Center for Epidemiologic Studies Depression Scales.* Psychiatry and clinical neurosciences, 2009. **63**(5): p. 632-638.
- 294. Furukawa, T., et al., Screening for depression among first-visit psychiatric patients: Comparison of different scoring methods for the Center for Epidemiologic Studies Depression Scale using receiver operating characteristic analyses. Psychiatry and clinical neurosciences, 1997. **51**(2): p. 71-78.
- 295. Haringsma, R., et al., *The criterion validity of the Center for Epidemiological Studies Depression Scale (CES-D) in a sample of self-referred elders with depressive symptomatology.* International journal of geriatric psychiatry, 2004. **19**(6): p. 558-563.
- Beekman, A.T., et al., Criterion validity of the Center for Epidemiologic Studies Depression scale (CES-D): results from a community-based sample of older subjects in the Netherlands. Psychological medicine, 1997.
   27(1): p. 231-235.

- 297. Boey, K.W., *Cross-validation of a short form of the CES-D in Chinese elderly*. International journal of geriatric psychiatry, 1999. **14**(8): p. 608-617.
- 298. Burnam, M.A., et al., *Development of a brief screening instrument for detecting depressive disorders.* Medical care, 1988: p. 775-789.
- 299. Lewinsohn, P.M., et al., *Center for Epidemiologic Studies Depression Scale (CES-D) as a screening instrument for depression among community-residing older adults.* Psychology and aging, 1997. **12**(2): p. 277.
- 300. Levine, S.Z., Evaluating the seven-item Center for Epidemiologic Studies Depression Scale short-form: a longitudinal US community study. Social psychiatry and psychiatric epidemiology, 2013. **48**(9): p. 1519-1526.
- 301. Dorfman, R.A., et al., *Screening for depression among a well elderly population*. Social Work, 1995. **40**(3): p. 295-304.
- 302. Cosco, T.D., et al., *Reliability and Validity of the Center for Epidemiologic Studies Depression Scale in a Population-Based Cohort of Middle-Aged US Adults.* Journal of nursing measurement, 2017. **25**(3): p. 476-485.
- 303. Boisvert, J.A., et al., *Factorial validity of the center for epidemiologic studies-depression (CES-D) scale in military peacekeepers.* Depression and Anxiety, 2003. **17**(1): p. 19-25.
- 304. Cheng, S.T., A. Chan, and H.H. Fung, *Factorial structure of a short version of the Center for Epidemiologic Studies Depression Scale.* International journal of geriatric psychiatry, 2006. **21**(4): p. 333-336.
- 305. Li, Z. and M.H.-R. Hicks, *The CES-D in Chinese American women: Construct validity, diagnostic validity for major depression, and cultural response bias.* Psychiatry Research, 2010. **175**(3): p. 227-232.
- 306. Williams, C.D., et al., *CES-D four-factor structure is confirmed, but not invariant, in a large cohort of African American women.* Psychiatry research, 2007. **150**(2): p. 173-180.
- 307. Zhang, B., et al., *Measurement invariance of the center for epidemiological studies depression scale (CES-D) among chinese and dutch elderly.* BMC Medical Research Methodology, 2011. **11**(1): p. 74.
- Thomas, J.L. and P.J. Brantley, Factor Structure of the Center for Epidemiologic Studies Depression Scale in Low-Income Women Attending Primary Care Clinics. European Journal of Psychological Assessment, 2004.
   20(2): p. 106.
- 309. Areán, P.A. and J. Miranda, *The utility of the Center for Epidemiological Studies-Depression Scale in older primary care patients*. Aging & Mental Health, 1997. **1**(1): p. 47-56.
- 310. Beeber, L.S., J. Shea, and R. McCorkle, *The Center for Epidemiologie Studies Depression Scale as a measure of depressive symptoms in newly diagnosed patients.* Journal of psychosocial oncology, 1998. **16**(1): p. 1-20.
- 311. Chung, H., et al., Assessing measurement invariance of three depression scales between neurologic samples and community samples. Quality of life research, 2015. **24**(8): p. 1829-1834.
- 312. Foley, K.L., et al., *Measurement adequacy of the CES-D among a sample of older African–Americans*. Psychiatry research, 2002. **109**(1): p. 61-69.

- 313. Love, A.S. and R.J. Love, *Measurement suitability of the Center for Epidemiological Studies-Depression Scale among older urban black men.* International Journal of Men's Health, 2006. **5**(2): p. 173.
- 314. Chapleski, E.E., et al., *Structure of a depression measure among American Indian elders: Confirmatory factor analysis of the CES-D Scale.* Research on Aging, 1997. **19**(4): p. 462-485.
- 315. Al-Modallal, H., Screening depressive symptoms in Jordanian women: evaluation of the Center for Epidemiologic Studies-Depression scale (CES-D). Issues in Mental Health Nursing, 2010. **31**(8): p. 537-544.
- 316. Carlson, M., et al., *Psychometric properties of reverse-scored items on the CES-D in a sample of ethnically diverse older adults*. Psychological assessment, 2011. **23**(2): p. 558.
- 317. Gomez, R. and S. McLaren, *The center for epidemiologic studies depression scale: support for a bifactor model with a dominant general factor and a specific factor for positive affect.* Assessment, 2015. **22**(3): p. 351-360.
- 318. Fong, T.C., et al., *Dimensionality of the Center for Epidemiologic Studies Depression Scale: an exploratory bifactor analytic study.* Quality of Life Research, 2016. **25**(3): p. 731-737.
- 319. Knight, R.G., et al., *Psychometric properties of the Centre for Epidemiologic Studies Depression Scale (CES-D) in a sample of women in middle life.* Behaviour research and therapy, 1997. **35**(4): p. 373-380.
- Hertzog, C., et al., Measurement properties of the Center for Epidemiological Studies Depression Scale (CES-D) in older populations. Psychological Assessment: A Journal of Consulting and Clinical Psychology, 1990.
   2(1): p. 64.
- 321. Yang, F.M. and R.N. Jones, *Center for Epidemiologic Studies—Depression scale (CES-D) item response bias found with Mantel-Haenszel method was successfully replicated using latent variable modeling.* Journal of clinical epidemiology, 2007. **60**(11): p. 1195-1200.
- 322. Grzywacz, J., et al., *Mental health research with Latino farmworkers: A systematic evaluation of the short CES-D.* Journal of immigrant and minority health, 2010. **12**(5): p. 652-658.
- 323. Posner, S.F., et al., *Factor variability of the center for epidemiological studies depression scale (Ces-D) among urban latinos.* Ethnicity and Health, 2001. **6**(2): p. 137-144.
- 324. Radloff, L.S., *The CES-D scale: A self-report depression scale for research in the general population.* Applied psychological measurement, 1977. **1**(3): p. 385-401.
- 325. Himmelfarb, S. and S.A. Murrell, *Reliability and validity of five mental health scales in older persons*. Journal of gerontology, 1983. **38**(3): p. 333-339.
- 326. Rouch-Leroyer, I., et al., *Detection of depressive symptomatology in elderly people: a short version of the CES-D scale*. Aging Clinical and Experimental Research, 2000. **12**(3): p. 228-233.
- 327. Zauszniewski, J.A. and G.C. Graham, *Comparison of short scales to measure depressive symptoms in elders with diabetes.* Western Journal of Nursing Research, 2009. **31**(2): p. 219-234.
- 328. Robison, J., et al., *Screening for depression in middle-aged and older Puerto Rican primary care patients.* The Journals of Gerontology Series A: Biological Sciences and Medical Sciences, 2002. **57**(5): p. M308-M314.

- 329. Matschinger, H., et al., On the application of the CES-D with the elderly: dimensional structure and artifacts resulting from oppositely worded items. International Journal of Methods in Psychiatric Research, 2000. **9**(4): p. 199-209.
- 330. Spijker, J., et al., *Depression in first generation labour migrants in Western Europe: the utility of the Center for Epidemiologic Studies Depression Scale (CES-D).* International Journal of Geriatric Psychiatry, 2004. **19**(6): p. 538-544.
- 331. Poresky, R.H., K. Clark, and A.M. Daniels, *Longitudinal characteristics of the Center for Epidemiologic Studies—Depression Scale.* Psychological reports, 2000. **86**(3): p. 819-826.
- 332. Kimberlin, C.L., et al., *Issues related to using a short-form of the Center for Epidemiological Studies– Depression Scale.* Psychological reports, 1998. **83**(2): p. 411-421.
- 333. Zimmerman, M., et al., Further evidence that the cutoff to define remission on the 17-item Hamilton Depression Rating Scale should be lowered. Depression and anxiety, 2012. **29**(2): p. 160-166.
- 334. Albani, C., et al., *Two-question depression-screeners—the solution to all problems?* Wiener Medizinische Wochenschrift, 2006. **156**(7-8): p. 185-188.
- 335. Lin, C.-H., et al., *Comparison of physician-rating and self-rating scales for patients with major depressive disorder.* Journal of clinical psychopharmacology, 2014. **34**(6): p. 716-721.
- 336. Bellino, S., et al., *Major depression in patients with borderline personality disorder: a clinical investigation.* The Canadian Journal of Psychiatry, 2005. **50**(4): p. 234-238.
- 337. Kroenke, K., R. Spitzer, and J. Williams, *The PHQ-9: validity of a brief depression severity measure.*[Research Support. Non-US Gov't, 2001.
- 338. Bech, P., et al., *The Hamilton Depression Scale (HAM-D) and the Montgomery–Åsberg Depression Scale (MADRS). A psychometric re-analysis of the European Genome-Based Therapeutic Drugs for Depression Study using Rasch analysis.* Psychiatry research, 2014. **217**(3): p. 226-232.
- 339. Bech, P., et al., *The time has come to stop rotations for the identification of structures in the Hamilton Depression Scale (HAM-D17).* Revista Brasileira de Psiquiatria, 2013. **35**(4): p. 360-363.
- 340. Bech, P., et al., *Rating scales in general practice depression: Psychometric analyses of the Clinical Interview for Depression and the Hamilton Rating Scale.* Journal of affective disorders, 2015. **171**: p. 68-73.
- 341. Williams, J.B., *A structured interview guide for the Hamilton Depression Rating Scale*. Archives of general psychiatry, 1988. **45**(8): p. 742-747.
- 342. Caldieraro, M.A., et al., *Association between core-assigned melancholia and the melancholia subscale of the HAM-D*. Journal of affective disorders, 2015. **172**: p. 175-178.
- 343. Hamilton, M., *A rating scale for depression*. Journal of neurology, neurosurgery, and psychiatry, 1960. **23**(1): p. 56.
- 344. Williams, J.B., *Standardizing the Hamilton Depression Rating Scale: past, present, and future.* European Archives of Psychiatry and Clinical Neuroscience, 2001. **251**(2): p. 6-12.
- 345. McIntyre, R., et al., Assessing full remission. Journal of Psychiatry and Neuroscience, 2002. 27(4): p. 235.

- 346. Santen, G., et al., *Sensitivity of the individual items of the Hamilton depression rating scale to response and its consequences for the assessment of efficacy.* Journal of psychiatric research, 2008. **42**(12): p. 1000-1009.
- 347. Olden, M., et al., *Measuring depression at the end of life: is the Hamilton Depression Rating Scale a valid instrument?* Assessment, 2009. **16**(1): p. 43-54.
- 348. Luckenbaugh, D.A., et al., *Rating depression over brief time intervals with the Hamilton Depression Rating Scale: Standard vs. abbreviated scales.* Journal of psychiatric research, 2015. **61**: p. 40-45.
- 349. Blumenthal, M.D. and T.E. Dielman, *Depressive symptomatology and role function in a general population*. Archives of General Psychiatry, 1975. **32**(8): p. 985-991.
- 350. Romera, I., et al., *Factor analysis of the Zung self-rating depression scale in a large sample of patients with major depressive disorder in primary care.* BMC psychiatry, 2008. **8**(1): p. 4.
- 351. Zung, W.W., A self-rating depression scale. Archives of General Psychiatry, 1965. 12(1): p. 63-70.
- 352. Davies, B., G. Burrows, and C. Poynton, *A comparative study of four depression rating scales*. Australian & New Zealand Journal of Psychiatry, 1975. **9**(1): p. 21-24.
- 353. Mikesell, R. and L. Calhoun, *Faking on the Zung self-rating depression scale*. Psychological Reports, 1969. **25**(1): p. 173-174.
- 354. Gabrys, J.B. and K. Peters, *Reliability, discriminant and predictive validity of the Zung Self-Rating Depression Scale.* Psychological Reports, 1985. **57**(3\_suppl): p. 1091-1096.
- 355. Swanson, B.R. and C.W. Anderson, *Faking on the Zung Self-rating Depression Scale: A replication and refinement.* Journal of Clinical Psychology, 1972. **28**(2): p. 193-194.
- 356. Christenfeld, R., B. Lubin, and M. Satin, *Concurrent validity of the Depression Adjective Check List in a normal population.* The American journal of psychiatry, 1978.
- 357. Marone, J. and B. Lubin, *Relationship between set 2 of the Depression adjective check lists (DACL) and Zung self-rating depression scale (SDS)*. Psychological Reports, 1968. **22**(1): p. 333-334.
- 358. Zimmerman, M., et al., *A clinically useful depression outcome scale*. Comprehensive psychiatry, 2008. **49**(2): p. 131-140.
- 359. Trujols, J., et al., A psychometric analysis of the Clinically Useful Depression Outcome Scale (CUDOS) in Spanish patients. Journal of affective disorders, 2013. **151**(3): p. 920-923.
- 360. Zimmerman, M., et al., A clinically useful self-report measure of the DSM-5 anxious distress specifier for major depressive disorder. The Journal of clinical psychiatry, 2014.
- 361. Yesavage, J.A., et al., *Development and validation of a geriatric depression screening scale: a preliminary report.* Journal of psychiatric research, 1982. **17**(1): p. 37-49.
- 362. Cullum, S., et al., *Screening for depression in older medical inpatients*. International journal of geriatric psychiatry, 2006. **21**(5): p. 469-476.
- 363. Chiesi, F., et al., *The local reliability of the 15-item version of the Geriatric Depression Scale: An item response theory (IRT) study.* Journal of psychosomatic research, 2017. **96**: p. 84-88.

- 364. Sinoff, G., et al., *Does the presence of anxiety affect the validity of a screening test for depression in the elderly*? International journal of geriatric psychiatry, 2002. **17**(4): p. 309-314.
- 365. Kurlowicz, L. and S.A. Greenberg, *The geriatric depression scale (GDS)*. AJN The American Journal of Nursing, 2007. **107**(10): p. 67-68.
- 366. Dunn, V.K. and W.P. Sacco, *Psychometric evaluation of the Geriatric Depression Scale and the Zung Self-Rating Depression Scale using an elderly community sample.* Psychology and Aging, 1989. **4**(1): p. 125.
- 367. Lesher, E.L. and J.S. Berryhill, *Validation of the geriatric depression scale-short form among inpatients.* Journal of clinical psychology, 1994. **50**(2): p. 256-260.
- 368. Van Marwijk, H., et al., *Evaluation of the feasibility, reliability and diagnostic value of shortened versions of the geriatric depression scale.* Br J Gen Pract, 1995. **45**(393): p. 195-199.
- 369. Herrmann, N., et al., *A validation study of the Geriatric Depression Scale short form*. International journal of geriatric psychiatry, 1996. **11**(5): p. 457-460.
- 370. SHAH, A., et al., *Screening for depression among acutely ill geriatric inpatients with a short geriatric depression scale.* Age and ageing, 1997. **26**(3): p. 217-221.
- 371. Hustey, F.M. and M.D. Smith, *A depression screen and intervention for older ED patients.* The American journal of emergency medicine, 2007. **25**(2): p. 133-137.
- 372. Chiang, K.S., K.E. Green, and E.O. Cox, *Rasch analysis of the geriatric depression scale–short form.* The Gerontologist, 2009. **49**(2): p. 262-275.
- 373. Burke, W.J., et al., *The reliability and validity of the collateral source version of the Geriatric Depression Rating Scale administered by telephone.* International journal of geriatric psychiatry, 1997. **12**(3): p. 288-294.
- 374. Shmuely-Dulitzki, Y. and B.W. Rovner, *Screening for depression in older persons with low vision: somatic eye symptoms and the Geriatric Depression Scale.* The American Journal of Geriatric Psychiatry, 1997. **5**(3): p. 216-220.
- 375. Arthur, A., et al., Using an annual over-75 health check to screen for depression: validation of the short geriatric depression scale (GDS15) within general practice. International journal of geriatric psychiatry, 1999. **14**(6): p. 431-439.
- 376. Cheng, S.-T., et al., *The geriatric depression scale as a screening tool for depression and suicide ideation: a replication and extention.* The American Journal of Geriatric Psychiatry, 2010. **18**(3): p. 256-265.
- 377. Broekman, B.F., et al., *Validation of a brief seven-item response bias-free geriatric depression scale.* The American Journal of Geriatric Psychiatry, 2011. **19**(6): p. 589-596.
- 378. Conradsson, M., et al., *Usefulness of the Geriatric Depression Scale 15-item version among very old people with and without cognitive impairment.* Aging & mental health, 2013. **17**(5): p. 638-645.
- 379. Costa, M.V., et al., Accuracy of three depression screening scales to diagnose major depressive episodes in older adults without neurocognitive disorders. Revista Brasileira de Psiquiatria, 2016. **38**(2): p. 154-156.
- 380. Okimoto, J.T., et al., *Screening for depression in geriatric medical patients*. The American journal of psychiatry, 1982.

- 381. Richardson, C.A. and S.M. Hammond, *A psychometric analysis of a short device for assessing depression in elderly people*. British journal of clinical psychology, 1996. **35**(4): p. 543-551.
- 382. Rovner, B.W. and Y. Shmuely-Dulitzki, *Screening for depression in low-vision elderly*. International journal of geriatric psychiatry, 1997. **12**(9): p. 955-959.
- 383. Garrard, J., et al., *Clinical detection of depression among community-based elderly people with self-reported symptoms of depression.* The Journals of Gerontology Series A: Biological Sciences and Medical Sciences, 1998. **53**(2): p. M92-M101.
- 384. Hoyl, M., et al., *Development and testing of a five-item version of the Geriatric Depression Scale*. Journal of the American Geriatrics Society, 1999. **47**(7): p. 873-878.
- 385. de Craen, A.J., T. Heeren, and J. Gussekloo, *Accuracy of the 15-item geriatric depression scale (GDS-15) in a community sample of the oldest old.* International journal of geriatric psychiatry, 2003. **18**(1): p. 63-66.
- 386. Esiwe, C., et al., Screening for depression in older adults on an acute medical ward: the validity of NICE guidance in using two questions. Age and ageing, 2015. **44**(5): p. 771-775.
- 387. Levin, J.B., et al., *Comparing Patient-Reported Outcomes Measure Information System Depression Scale with Legacy Depression Measures in a Community Sample of Older Adults with Varying Levels of Cognitive Functioning.* The American Journal of Geriatric Psychiatry, 2015. **23**(11): p. 1134-1143.
- 388. Mitchell, M., N. Burns, and D. Dorstyn, *Screening for depression and anxiety in spinal cord injury with DASS-*21. Spinal Cord, 2008. **46**(8): p. 547.
- 389. Abraham, D.S., et al., *The factor structure of the Brief Symptom Inventory-18 (BSI-18) in Parkinson disease patients.* Journal of psychosomatic research, 2017. **96**: p. 21-26.
- 390. HealthMeasures. *PROMIS*. 2019; Available from: <u>http://www.healthmeasures.net/explore-measurement-</u> systems/promis/intro-to-promis/list-of-adult-measures.
- 391. Amtmann, D., et al., *Comparing CESD-10, PHQ-9, and PROMIS depression instruments in individuals with multiple sclerosis.* Rehabil Psychol, 2014. **59**(2): p. 220-229.
- Purvis, T.E., et al., Comparison of PROMIS Anxiety and Depression, PHQ-8, and GAD-7 to screen for anxiety and depression among patients presenting for spine surgery. Journal of Neurosurgery: Spine, 2019. 1(aop): p. 1-8.
- 393. Bernstein, D.N., J.R. Houck, and W.C. Hammert, *A Comparison of PROMIS UE Versus PF: Correlation to PROMIS PI and Depression, Ceiling and Floor Effects, and Time to Completion.* The Journal of hand surgery, 2019.
- 394. Hong, J., et al., *Chronic Cutaneous Lupus Erythematosus: Depression Burden and Associated Factors.* American journal of clinical dermatology, 2019. **20**(3): p. 465-475.
- 395. Kroenke, K., F. Baye, and S.G. Lourens, *Comparative validity and responsiveness of PHQ-ADS and other composite anxiety-depression measures.* Journal of affective disorders, 2019. **246**: p. 437-443.
- 396. Clover, K., et al., *PROMIS depression measures perform similarly to legacy measures relative to a structured diagnostic interview for depression in cancer patients.* Quality of Life Research, 2018. **27**(5): p. 1357-1367.

- 397. van Bebber, J., et al., Application of the Patient-Reported Outcomes Measurement Information System (PROMIS) item parameters for Anxiety and Depression in the Netherlands. Int J Methods Psychiatr Res, 2018.
   27(4): p. e1744.
- 398. Beleckas, C.M., et al., Using Patient-reported Outcomes Measurement Information System Measures to Understand the Relationship Between Improvement in Physical Function and Depressive Symptoms. J Am Acad Orthop Surg, 2018. **26**(24): p. e511-e518.
- 399. HealthMeasures. *NIH Toolbox*. 2019; Available from: <u>http://www.healthmeasures.net/explore-measurement-systems/nih-toolbox/measure-development-and-research</u>.
- 400. Henkel, V., et al., *Screening for depression in primary care: will one or two items suffice?* European archives of psychiatry and clinical neuroscience, 2004. **254**(4): p. 215-223.
- 401. Basso, M., et al., *Neuropsychological correlates of symptom dimensions in inpatients with major depressive disorder.* Psychiatry research, 2013. **207**(1-2): p. 61-67.
- 402. Streit, K., et al., *Clinical correlates of MMPI depression scales.* Journal of personality assessment, 1993. **60**(2): p. 390-396.
- 403. Talarowska, M., et al., *The MMPI-2 neurotic triad subscales and depression levels after pharmacological treatment in patients with depressive disorders-clinical study.* Psychiatria Danubina, 2011. **23**(4.): p. 347-354.
- 404. Nyklíček, I., M.J. Scherders, and V.J. Pop, *Multiple assessments of depressive symptoms as an index of depression in population-based samples*. Psychiatry Research, 2004. **128**(2): p. 111-116.
- 405. Kadouri, A., E. Corruble, and B. Falissard, *The improved Clinical Global Impression Scale (iCGI): development and validation in depression*. BMC psychiatry, 2007. **7**(1): p. 7.
- 406. Lin, C.-C., et al. *The validity of an Internet-based self-assessment program for depression*. in *AMIA Annual Symposium Proceedings*. 2003. American Medical Informatics Association.
- 407. Bromet, E.J., et al., *Long-term reliability of diagnosing lifetime major depression in a community sample.* Archives of General Psychiatry, 1986. **43**(5): p. 435-440.
- 408. Lam, C.L., et al., *Can the Hospital Anxiety and Depression (HAD) Scale be used on Chinese elderly in general practice*? Family Practice, 1995. **12**(2): p. 149-154.
- 409. Gelaye, B., et al., *Diagnostic validity of the composite international diagnostic interview (CIDI) depression module in an East African population.* The International Journal of Psychiatry in Medicine, 2013. **46**(4): p. 387-405.
- 410. Mogge, N.L., et al., *The Assessment of Depression Inventory (ADI): An appraisal of validity in an outpatient sample.* Depression and Anxiety, 2008. **25**(1): p. 64-68.
- 411. Rogers, R., et al., Detection of feigned mental disorders on the Personality Assessment Inventory: A discriminant analysis. Journal of Personality Assessment, 1996. **67**(3): p. 629-640.
- 412. Rogers, R., S.R. Ornduff, and K.W. Sewell, *Feigning specific disorders: A study of the Personality Assessment Inventory (PAI)*. Journal of Personality Assessment, 1993. **60**(3): p. 554-560.

- 413. Boone, D., Internal consistency reliability of the Personality Assessment Inventory with psychiatric inpatients. Journal of Clinical Psychology, 1998. **54**(6): p. 839-843.
- 414. Piersma, H.L., *The MCMI-II as a treatment outcome measure for psychiatric inpatients.* Journal of Clinical Psychology, 1989. **45**(1): p. 87-93.
- 415. Piersma, H.L., *The MCMI-II depression scales: do they assist in the differential prediction of depressive disorders?* Journal of personality assessment, 1991. **56**(3): p. 478-486.
- 416. Cantrell, J.D. and R.H. Dana, *Use of the Millon Clinical Multiaxial Inventory (MCMI) as a screening instrument at a community mental health center.* J Clin Psychol, 1987. **43**(4): p. 366-75.
- 417. Bence, V.M., et al., *Differential sensitivity of the MMPI-2 depression scales and subscales*. J Clin Psychol, 1995. **51**(3): p. 375-7.
- 418. Lubin, B. and R. Van Whitlock, *Levels of depression on the ST-Depression Adjective Check Lists as measured by the MMPI-D Scale, the Beck Depression Inventory, and the Center For Epidemiologic Studies Depression Scale.* J Clin Psychol, 1995. **51**(6): p. 826-31.
- 419. Nyquist, A.C. and J.D. Forbey, *An Investigation of a Computerized Sequential Depression Module of the MMPI-2*. Assessment, 2018. **25**(8): p. 1084-1097.
- 420. Ritsher, J.B., E.B. Slivko-Kolchik, and I.V. Oleichik, *Assessing depression in Russian psychiatric patients:* validity of MMPI and Rorschach. Assessment, 2001. **8**(4): p. 373-89.
- 421. Abedini, H., et al., Antidepressant effects of citalopram on treatment of alopecia areata in patients with major depressive disorder. Journal of Dermatological Treatment, 2014. **25**(2): p. 153-155.
- 422. Bosch, P., et al., *The MMPI-2 in chronic psychiatric illness.* Scandinavian journal of psychology, 2014. **55**(5): p. 513-519.
- 423. Klonsky, E.D. and A.D. Bertelson, *MMPI-2 clinical scale differences between dysthymia and major depression*. Assessment, 2000. **7**(2): p. 143-149.
- 424. Norman, W.H., G.I. Keitner, and I.W. Miller, *MMPI, personality dysfunction and the dexamethasone* suppression test in major depression. Journal of affective disorders, 1985. **9**(1): p. 97-101.
- 425. Sellbom, M., et al., *Diagnostic construct validity of MMPI-2 Restructured Form (MMPI-2-RF) scale scores*. Assessment, 2012. **19**(2): p. 176-186.
- 426. Steffan, J.S., J.R. Clopton, and R.D. Morgan, *An MMPI-2 scale to detect malingered depression (Md scale)*. Assessment, 2003. **10**(4): p. 382-392.
- 427. Wetzler, S., D.B. Marlowe, and W.C. Sanderson, *Assessment of depression: using the MMPI, Millon, and Millon-II.* Psychological reports, 1994. **75**(2): p. 755-768.
- 428. Choca, J.P., L.A. Shanley, and E. Van Denburg, *Interpretative guide to the Millon Clinical Multiaxial Inventory*. Interpretative guide to the Millon Clinical Multiaxial Inventory. 1992, Washington, DC, US: American Psychological Association. xvi, 239-xvi, 239.
- 429. Choca, J.P. and S.D. Grossman, *Evolution of the Millon Clinical Multiaxial Inventory*. J Pers Assess, 2015. **97**(6): p. 541-9.

- 430. Craig, R.J., A selected review of the MCMI empirical literature. 1997.
- 431. Craig, R.J., *Millon Clinical Multiaxial Inventory-III*, in *Personality assessment*. 2008, Routledge/Taylor & Francis Group: New York, NY. p. 133-165.
- 432. Craigie, M.A., L.M. Saulsman, and A.M. Lampard, *MCMI-III personality complexity and depression treatment outcome following group-based cognitive-behavioral therapy*. J Clin Psychol, 2007. **63**(12): p. 1153-70.
- 433. Hsu, L.M., Diagnostic validity statistics and the MCMI-III. Psychol Assess, 2002. 14(4): p. 410-22.
- 434. Overholser, J.C., *Retest reliability of the Millon Clinical Multiaxial Inventory.* J Pers Assess, 1990. **55**(1-2): p. 202-8.
- 435. Rossi, G. and J. Derksen, International Adaptations of the Millon Clinical Multiaxial Inventory: Construct Validity and Clinical Applications. J Pers Assess, 2015. **97**(6): p. 572-90.
- 436. Bagby, R.M., et al., *Can the MMPI-2 validity scales detect depression feigned by experts?* Assessment, 2000. **7**(1): p. 55-62.
- 437. Bagby, R.M., M.B. Marshall, and J.R. Bacchiochi, *The validity and clinical utility of the MMPI-2 Malingering Depression scale*. J Pers Assess, 2005. **85**(3): p. 304-11.
- 438. Butcher, J.N., et al., *Development and use of the MMPI-2 Content Scales*. Development and use of the MMPI-2 Content Scales. 1990, Minneapolis, MN, US: University of Minnesota Press. xiii, 213-xiii, 213.
- 439. Butcher, J.N. and J.R. Graham, *The MMPI-2: A new standard for personality assessment and research in counseling settings*. Measurement and Evaluation in Counseling and Development, 1994. **27**(3): p. 131-150.
- 440. Graham, J.R., *MMPI-2: Assessing personality and psychopathology, 4th ed.* MMPI-2: Assessing personality and psychopathology, 4th ed. 2006, New York, NY, US: Oxford University Press. xvii, 554-xvii, 554.
- 441. Greene, R.L., *The relative efficacy of F-K and the obvious and subtle scales to detect overreporting of psychopathology on the MMPI*. J Clin Psychol, 1988. **44**(2): p. 152-9.
- 442. Greene, R.L., *The MMPI-2: An interpretive manual*. 2000: Allyn & Bacon.
- 443. Gross, K., M.D. Keyes, and R.L. Greene, *Assessing depression with the MMPI and MMPI-2*. J Pers Assess, 2000. **75**(3): p. 464-77.
- 444. Nelson, L.D. and D. Cicchetti, *Validity of the MMPI Depression scale for outpatients*. Psychological Assessment: A Journal of Consulting and Clinical Psychology, 1991. **3**(1): p. 55.
- 445. Nelson, L.D., D. Pham, and C. Uchiyama, *Subtlety of the MMPI—2 Depression Scale: A subject laid to rest?* Psychological Assessment, 1996. **8**(3): p. 331-333.
- 446. Boyle, G.J., J. Ward, and T.J. Lennon, *Personality Assessment Inventory: A confirmatory factor analysis.* Perceptual and Motor Skills, 1994. **79**(3, Pt 2): p. 1441-1442.
- 447. Peterson, C.A., *Review of Clinical application of the Personality Assessment Inventory*. Journal of Personality Assessment, 2010. **92**(6): p. 616.
- 448. Siefert, C.J., et al., *Detecting back irrelevant responding on the Personality Assessment Inventory in a psychiatric inpatient setting*. Psychol Assess, 2007. **19**(4): p. 469-73.

- 449. Wise, E.A., D.L. Streiner, and S. Walfish, *A review and comparison of the reliabilities of the MMPI-2, MCMI-III- and PAI presented in their respective test manuals.* Measurement and Evaluation in Counseling and Development, 2010. **42**(4): p. 246-254.
- 450. Davis, S.E. and L.W. Hays, *An examination of the clinical validity of the MCMI-III Depressive Personality scale.* J Clin Psychol, 1997. **53**(1): p. 15-23.
- 451. Saulsman, L.M., *Depression, anxiety, and the MCMI-III: construct validity and diagnostic efficiency.* J Pers Assess, 2011. **93**(1): p. 76-83.
- 452. Arbisi, P.A. and Y.S. Ben-Porath, An MMPI-2 infrequent response scale for use with psychopathological populations: The Infrequency-Psychopathology Scale, F(p). Psychological Assessment, 1995. **7**(4): p. 424-431.
- 453. Arbisi, P.A., M. Sellbom, and Y.S. Ben-Porath, *Empirical correlates of the MMPI-2 Restructured Clinical (RC)* Scales in psychiatric inpatients. J Pers Assess, 2008. **90**(2): p. 122-8.
- 454. Archer, R.P., R. Griffin, and R. Aiduk, *MMPI-2 clinical correlates for ten common codes.* J Pers Assess, 1995. **65**(3): p. 391-407.
- 455. Bagby, R. and M. Marshall, *Assessing response bias with the MCMI modifying indices*. New Directions in Interpreting the Millon Clinical Multiaxial Inventory-III, 2005: p. 227-247.
- 456. Barthlow, D.L., et al., *The appropriateness of the MMPI-2 K correction*. Assessment, 2002. **9**(3): p. 219-29.
- 457. Ben-Porath, Y.S., J.N. Butcher, and J.R. Graham, *Contribution of the MMPI-2 content scales to the differential diagnosis of schizophrenia and major depression.* Psychological Assessment: A Journal of Consulting and Clinical Psychology, 1991. **3**(4): p. 634-640.
- 458. Ben-Porath, Y.S., *Interpreting the MMPI-2-RF*. Interpreting the MMPI-2-RF. 2012, Minneapolis, MN, US: University of Minnesota Press. xvi, 534-xvi, 534.
- 459. Binford, A. and L. Liljequist, *Behavioral correlates of selected MMPI-2 clinical, content, and restructured clinical scales.* J Pers Assess, 2008. **90**(6): p. 608-14.
- 460. Blasco Saiz, J.L. and L. Pallardó Durá, *Detección de exageración de síntomas mediante el SIMS y el MMPI-2-RF en pacientes diagnosticados de trastorno mixto ansioso-depresivo y adaptativo en el contexto medicolegal: un estudio preliminar.* Clínica y Salud, 2013. **24**(3): p. 177-183.
- 461. Boone, D., *Differential validity of the MMPI-2 Subtle and Obvious scales with psychiatric inpatients: scale 2.* J Clin Psychol, 1995. **51**(4): p. 526-31.
- 462. Egger, J.I., P.A. Delsing, and H.R. De Mey, *Differential diagnosis using the MMPI-2: Goldberg's index revisited.* Eur Psychiatry, 2003. **18**(8): p. 409-11.
- 463. Hersch, P.D. and R.W. Alexander, *MMPI profile patterns of emotional disability claimants*. J Clin Psychol, 1990. **46**(6): p. 795-9.
- 464. McGrath, R.E., D. Powis, and D.L. Pogge, *Code type-specific tables for interpretation of MMPI-2 Harris and Lingoes subscales: consideration of gender and code type definition.* J Clin Psychol, 1998. **54**(5): p. 655-64.
- 465. Tsushima, W.T., O. Geling, and J. Fabrigas, *Comparison of MMPI-2 validity scale scores of personal injury litigants and disability claimants.* Clin Neuropsychol, 2011. **25**(8): p. 1403-14.

- 466. Zalewski, C., et al., *Discriminant Validity of the MMPI Depression Subtle (DS) and Depression Obvious (DO) Scales.* Assessment, 1997. **4**(4): p. 311-319.
- 467. Aikman, G.G. and G.T. Souheaver, *Use of the Personality Assessment Inventory (PAI) in neuropsychological testing of psychiatric outpatients*. Appl Neuropsychol, 2008. **15**(3): p. 176-83.
- 468. Frazier, T.W., R.I. Naugle, and K.A. Haggerty, *Psychometric adequacy and comparability of the short and full forms of the Personality Assessment Inventory*. Psychol Assess, 2006. **18**(3): p. 324-33.
- 469. Gaines, M.V., C.L. Giles, and R.D. Morgan, *The detection of feigning using multiple PAI scale elevations: a new index*. Assessment, 2013. **20**(4): p. 437-47.
- 470. Haggerty, K.A., et al., *Relationships among victoria symptom validity test indices and personality assessment inventory validity scales in a large clinical sample*. Clin Neuropsychol, 2007. **21**(6): p. 917-28.
- 471. Handel, R.W. and R.P. Archer, *An investigation of the psychometric properties of the MMPI-2 Restructured Clinical (RC) scales with mental health inpatients.* J Pers Assess, 2008. **90**(3): p. 239-49.
- 472. Handel, R.W., et al., *Psychometric functioning of the MMPI-2-RF VRIN-r and TRIN-r scales with varying degrees of randomness, acquiescence, and counter-acquiescence.* Psychol Assess, 2010. **22**(1): p. 87-95.
- 473. Hoelzle, J.B. and G.J. Meyer, *The invariant component structure of the Personality Assessment Inventory* (*PAI*) *full scales*. J Pers Assess, 2009. **91**(2): p. 175-86.
- 474. McCredie, M.N. and L.C. Morey, *Evaluating new supplemental indicators for the Personality Assessment Inventory: Standardization and cross-validation*. Psychol Assess, 2018. **30**(10): p. 1292-1299.
- 475. Morey, L.C. and C.J. Hopwood, *Efficiency of a strategy for detecting back random responding on the personality assessment inventory*. Psychol Assess, 2004. **16**(2): p. 197-200.
- 476. Ruiz, M.A. and J.F. Edens, *Recovery and replication of internalizing and externalizing dimensions within the personality assessment inventory*. J Pers Assess, 2008. **90**(6): p. 585-92.
- 477. Siefert, C.J., et al., An item-level psychometric analysis of the personality assessment inventory: clinical scales in a psychiatric inpatient unit. Assessment, 2009. **16**(4): p. 373-83.
- 478. Slavin-Mulford, J., et al., *External validity of the personality assessment inventory (PAI) in a clinical sample.* J Pers Assess, 2012. **94**(6): p. 593-600.
- 479. Whiteside, D., et al., *Relationship between suboptimal cognitive effort and the clinical scales of the Personality Assessment Inventory.* Clin Neuropsychol, 2010. **24**(2): p. 315-25.
- 480. Ortiz-Tallo, M., et al., *Personalidad y síndromes clínicos: un estudio con el MCMI-III basado en una muestra española.* Revista de psicopatología y psicología clínica, 2011. **16**(1): p. 49-59.
- 481. Aaronson, A.L., O.B. Dent, and C.D. Kline, *Cross-validation of MMPI and MMPI-2 predictor scales.* J Clin Psychol, 1996. **52**(3): p. 311-5.
- 482. Ben-Porath, Y.S. and J.N. Butcher, *The comparability of MMPI and MMPI-2 scales and profiles*. Psychological Assessment: A Journal of Consulting and Clinical Psychology, 1989. **1**(4): p. 345-347.
- 483. Pollack, D.R. and T.F. Grainey, *A comparison of MMPI profiles for state and private disability insurance applicants.* J Pers Assess, 1984. **48**(2): p. 121-5.

- 484. A. Weiss, P., K. J. Bell, and W. U. Weiss, *Use of the MMPI-2 Restructured Clinical (RC) Scales in Detecting Criminal Malingering*. Vol. 25. 2010. 49-55.
- 485. Braxton, L.E., et al., Validity rates of the Personality Assessment Inventory and the Minnesota Multiphasic Personality Inventory-2 in a VA Medical Center Setting. J Pers Assess, 2007. **88**(1): p. 5-15.
- 486. Deisinger, J., Exploring the factor structure of the Personality Assessment Inventory. Vol. 2. 1995. 173-179.
- 487. Morey, L.C., et al., *Personality Assessment Inventory profiles of deployed combat troops: an empirical investigation of normative performance*. Psychol Assess, 2011. **23**(2): p. 456-62.
- 488. Brown, K.P., R.J. Iannelli, and D.P. Marganoff, *Use of the Personality Assessment Inventory in Fitness-for-Duty Evaluations of Physicians*. J Pers Assess, 2017. **99**(5): p. 465-471.
- 489. Alexy, W.D. and P.M. Webb, *Utility of the MMPI-2 in Work-Hardening rehabilitation*. Rehabilitation Psychology, 1999. **44**(3): p. 266-273.
- 490. Meyers, J.E., S.R. Millis, and K. Volkert, *A validity index for the MMPI-2.* Arch Clin Neuropsychol, 2002. **17**(2): p. 157-69.
- 491. Arbisi, P.A., Use of the MMPI-2 in Personal Injury and Disability Evaluations, in MMPI-2: A practitioner's guide. 2006, American Psychological Association: Washington, DC, US. p. 407-441.
- 492. Colotla, V.A., M.L. Bowman, and R.J. Shercliffe, *Test-retest stability of injured workers' MMPI-2 profiles*. Psychol Assess, 2001. **13**(4): p. 572-6.
- 493. Fox, D.D., A. Gerson, and P.R. Lees-Haley, *Interrelationship of MMPI-2 validity scales in personal injury claims*. J Clin Psychol, 1995. **51**(1): p. 42-7.
- 494. Gervais, R.O., et al., *Development and validation of a Response Bias Scale (RBS) for the MMPI-2*. Assessment, 2007. **14**(2): p. 196-208.
- 495. Henry, G.K., et al., *The Henry-Heilbronner Index: a 15-item empirically derived MMPI-2 subscale for identifying probable malingering in personal injury litigants and disability claimants.* Clin Neuropsychol, 2006. **20**(4): p. 786-97.
- 496. Lees-Haley, P.R., *MMPI—2 F and F-K scores of personal injury malingerers in vocational neuropsychological and emotional distress claims*. American Journal of Forensic Psychology, 1991. **9**(3): p. 5-14.
- 497. Livingston, R.B., et al., *MMPI--2 Code-Type Congruence of Injured Workers*. Psychol Assess, 2006. **18**(1): p. 126-30.
- 498. Nelson, N.W., J.J. Sweet, and R.L. Heilbronner, *Examination of the new MMPI-2 Response Bias Scale* (*Gervais*): relationship with MMPI-2 validity scales. J Clin Exp Neuropsychol, 2007. **29**(1): p. 67-72.
- 499. Yoxall, J., M. Bahr, and T. O'Neill, Faking Bad in Workers Compensation Psychological Assessments: Elevation Rates of Negative Distortion Scales on the Personality Assessment Inventory in an Australian Sample. Psychiatry, Psychology and Law, 2017. **24**(5): p. 682-693.
- 500. Schutte, J.W., Using the MCMI-III in forensic evaluations. Vol. 19. 2001. 5-20.
- 501. Wygant, D.B., et al., Further validation of the MMPI-2 and MMPI-2-RF Response Bias Scale: findings from disability and criminal forensic settings. Psychol Assess, 2010. **22**(4): p. 745-56.

- 502. Douglas, K.S., S.D. Hart, and P.R. Kropp, *Validity of the Personality Assessment Inventory for forensic assessments*. International Journal of Offender Therapy and Comparative Criminology, 2001. **45**(2): p. 183-197.
- 503. Morey, L.C., M.B. Warner, and C.J. Hopwood, *The Personality Assessment Inventory: Issues in Legal and Forensic Settings*, in *Forensic psychology: Emerging topics and expanding roles*. 2007, John Wiley & Sons Inc: Hoboken, NJ, US. p. 97-126.
- 504. Mullen, K.L. and J.F. Edens, *A case law survey of the Personality Assessment Inventory: examining its role in civil and criminal trials.* J Pers Assess, 2008. **90**(3): p. 300-3.
- 505. Douglas, K.S., et al., *The Personality Assessment Inventory as a proxy for the Psychopathy Checklist Revised: testing the incremental validity and cross-sample robustness of the Antisocial Features Scale.* Assessment, 2007. **14**(3): p. 255-69.
- 506. Kucharski, L.T., et al., *The Utility of the Personality Assessment Inventory in the Assessment of Psychopathy.* Journal of Forensic Psychology Practice, 2008. **8**(4): p. 344-357.
- 507. Rogers, R., K.L. Ustad, and R.T. Salekin, *Convergent validity of the personality assessment inventory: A study of emergency referrals in a correctional setting.* Assessment, 1998. **5**(1): p. 3-12.
- 508. Baer, R.A., et al., Sensitivity of MMPI-2 validity scales to underreporting of symptoms. Psychological Assessment, 1995. **7**(4): p. 419-423.
- 509. Baer, R.A. and G. Sekirnjak, *Detection of underreporting on the MMPI-2 in a clinical population: effects of information about validity scales.* J Pers Assess, 1997. **69**(3): p. 555-67.
- 510. Baer, R.A. and J. Miller, *Underreporting of psychopathology on the MMPI-2: a meta-analytic review*. Psychol Assess, 2002. **14**(1): p. 16-26.
- 511. Bagby, R.M., et al., *Detecting feigned depression and schizophrenia on the MMPI-2*. J Pers Assess, 1997. **68**(3): p. 650-64.
- 512. Burchett, D.L. and Y.S. Ben-Porath, *The impact of overreporting on MMPI-2-RF substantive scale score validity*. Assessment, 2010. **17**(4): p. 497-516.
- 513. Crighton, A.H., et al., Utility of the MMPI-2-RF Validity Scales in Detection of Simulated Underreporting: Implications of Incorporating a Manipulation Check. Assessment, 2017. **24**(7): p. 853-864.
- 514. Sellbom, M. and R.M. Bagby, Validity of the MMPI-2-RF (restructured form) L-r and K-r scales in detecting underreporting in clinical and nonclinical samples. Psychol Assess, 2008. **20**(4): p. 370-6.
- 515. Sellbom, M. and R.M. Bagby, *Detection of overreported psychopathology with the MMPI-2-RF [corrected] validity scales.* Psychol Assess, 2010. **22**(4): p. 757-67.
- 516. Timbrook, R.E., et al., *Comparison of the Wiener-Harmon Subtle-Obvious scales and the standard validity scales in detecting valid and invalid MMPI-2 profiles.* Psychological Assessment, 1993. **5**(1): p. 53.
- 517. Walters, G.L. and J.R. Clopton, *Effect of symptom information and validity scale information on the malingering of depression on the MMPI-2.* J Pers Assess, 2000. **75**(2): p. 183-99.
- 518. Hawes, S.W. and M.T. Boccaccini, *Detection of overreporting of psychopathology on the Personality Assessment Inventory: a meta-analytic review.* Psychol Assess, 2009. **21**(1): p. 112-24.

- 519. Hopwood, C.J., et al., *Malingering on the Personality Assessment Inventory: Identification of Specific Feigned Disorders*. Journal of Personality Assessment, 2007. **88**(1): p. 43-48.
- 520. Griffiths, K.M., et al., *Effect of web-based depression literacy and cognitive–behavioural therapy interventions on stigmatising attitudes to depression: Randomised controlled trial.* The British Journal of Psychiatry, 2004. **185**(4): p. 342-349.
- 521. Hovens, J., et al., *The assessment of posttraumatic stress disorder: with the Clinician Administered PTSD Scale: Dutch results.* Journal of clinical psychology, 1994. **50**(3): p. 325-340.
- 522. Hyer, L., et al., Assessment of older combat veterans with the clinician-administered PTSD scale. J Trauma Stress, 1996. **9**(3): p. 587-93.
- 523. Rundell, J., M. Harmandayan, and J.P. Staab, *Pharmacogenomic testing and outcome among depressed patients in a tertiary care outpatient psychiatric consultation practice.* Translational psychiatry, 2011. **1**(5): p. e6.
- 524. Breitenstein, B., et al., Association of ABCB1 gene variants, plasma antidepressant concentration, and treatment response: results from a randomized clinical study. Journal of psychiatric research, 2016. **73**: p. 86-95.
- 525. Espadaler, J., et al., *Pharmacogenetic testing for the guidance of psychiatric treatment: a multicenter retrospective analysis.* CNS spectrums, 2017. **22**(4): p. 315-324.
- 526. Hall-Flavin, D.K., et al., *Using a pharmacogenomic algorithm to guide the treatment of depression*. Translational psychiatry, 2012. **2**(10): p. e172.
- 527. Winner, J.G., et al., *A prospective, randomized, double-blind study assessing the clinical impact of integrated pharmacogenomic testing for major depressive disorder.* Discovery medicine, 2013. **16**(89): p. 219-227.
- 528. Yeh, Y.-W., et al., *SLC6A2 variants may predict remission from major depression after venlafaxine treatment in Han Chinese population.* Journal of psychiatric research, 2015. **61**: p. 33-39.
- 529. Solomon, H.V., K.W. Cates, and K.J. Li, *Does obtaining CYP2D6 and CYP2C19 pharmacogenetic testing predict antidepressant response or adverse drug reactions?* Psychiatry research, 2018.
- 530. Rosenblat, J.D., Y. Lee, and R.S. McIntyre, *The effect of pharmacogenomic testing on response and remission rates in the acute treatment of major depressive disorder: A meta-analysis.* Journal of Affective Disorders, 2018.
- 531. Groessl, E.J., et al., *Cost-effectiveness of a pharmacogenetic test to guide treatment for major depressive disorder.* Journal of managed care & specialty pharmacy, 2018. **24**(8): p. 726-734.
- 532. McGrath, C.L., et al., *Toward a neuroimaging treatment selection biomarker for major depressive disorder*. JAMA psychiatry, 2013. **70**(8): p. 821-829.
- 533. Pérez, V., et al., *Efficacy of prospective pharmacogenetic testing in the treatment of major depressive disorder: results of a randomized, double-blind clinical trial.* BMC psychiatry, 2017. **17**(1): p. 250.
- 534. Hall-Flavin, D.K., et al., Utility of integrated pharmacogenomic testing to support the treatment of major depressive disorder in a psychiatric outpatient setting. Pharmacogenetics and genomics, 2013. **23**(10): p. 535-548.

- 535. Murphy, G.M., et al., *Effects of the Serotonin Transporter Gene Promoter Polymorphism onMirtazapine and Paroxetine Efficacy and Adverse Events in Geriatric MajorDepression.* Archives of general psychiatry, 2004. **61**(11): p. 1163-1169.
- 536. Maciukiewicz, M., et al., *Genetic variation in IL-18, IL-2, IL-6, TSPO and BDNF and response to duloxetine or placebo treatment in major depressive disorder.* Pharmacogenomics, 2015. **16**(17): p. 1919-1929.
- 537. Steimer, W., et al., Amitriptyline or not, that is the question: pharmacogenetic testing of CYP2D6 and CYP2C19 identifies patients with low or high risk for side effects in amitriptyline therapy. Clinical chemistry, 2005. **51**(2): p. 376-385.
- 538. Paddock, S., et al., *Association of GRIK4 with outcome of antidepressant treatment in the STAR\* D cohort.* American Journal of Psychiatry, 2007. **164**(8): p. 1181-1188.
- 539. Katon, W., et al., *Stepped collaborative care for primary care patients with persistent symptoms of depression: a randomized trial.* Archives of General Psychiatry, 1999. **56**(12): p. 1109-1115.
- 540. Jacob, K., D. Bhugra, and A. Mann, *A randomised controlled trial of an educational intervention for depression among Asian women in primary care in the United Kingdom.* International Journal of Social Psychiatry, 2002. **48**(2): p. 139-148.
- 541. Morokuma, I., et al., *Psychoeducation for major depressive disorders: A randomised controlled trial.* Psychiatry research, 2013. **210**(1): p. 134-139.
- 542. Stangier, U., et al., *Maintenance cognitive-behavioral therapy and manualized psychoeducation in the treatment of recurrent depression: a multicenter prospective randomized controlled trial.* American Journal of Psychiatry, 2013. **170**(6): p. 624-632.
- 543. Aagaard, J., et al., *The efficacy of psychoeducation on recurrent depression: a randomized trial with a 2-year follow-up*. Nordic journal of psychiatry, 2017. **71**(3): p. 223-229.
- 544. Conradi, H.J., et al., *Enhanced treatment for depression in primary care: long-term outcomes of a psychoeducational prevention program alone and enriched with psychiatric consultation or cognitive behavioral therapy.* Psychological medicine, 2007. **37**(6): p. 849-862.
- 545. Katzelnick, D.J., et al., *Randomized trial of a depression management program in high utilizers of medical care*. Archives of Family Medicine, 2000. **9**(4): p. 345.
- 546. Imamura, K., et al., *Effects of web-based stress and depression literacy intervention on improving symptoms and knowledge of depression among workers: A randomized controlled trial.* Journal of affective disorders, 2016. **203**: p. 30-37.
- 547. Chiesa, A., et al., *Mindfulness-based cognitive therapy vs. psycho-education for patients with major depression who did not achieve remission following antidepressant treatment.* Psychiatry research, 2015. **226**(2): p. 474-483.
- 548. Almeida, O.P., et al., *A randomized trial to reduce the prevalence of depression and self-harm behavior in older primary care patients.* The Annals of Family Medicine, 2012. **10**(4): p. 347-356.
- 549. McCusker, J., et al., Adherence to a depression self-care intervention among primary care patients with chronic physical conditions: A randomised controlled trial. Health Education Journal, 2016. **75**(7): p. 767-779.

- 550. Cook, J.A., et al., *A randomized controlled trial of effects of Wellness Recovery Action Planning on depression, anxiety, and recovery.* Psychiatric Services, 2012. **63**(6): p. 541-547.
- 551. Wells, K., et al., *Five-year impact of quality improvement for depression: results of a group-level randomized controlled trial.* Archives of General Psychiatry, 2004. **61**(4): p. 378-386.
- 552. Seeherunwong, A., P. Yuttatri, and S. Chulakadabba, *The effect of a drug adherence enhancement program* on the drug adherence behaviors of patients with major depressive disorder in Thailand: a randomized *clinical trial*. Archives of psychiatric nursing, 2016. **30**(3): p. 322-328.
- 553. Meyer, B., et al., *Effectiveness of a novel integrative online treatment for depression (Deprexis): randomized controlled trial.* Journal of medical Internet research, 2009. **11**(2).
- 554. Wetherell, J.L., et al., *Mindfulness-Based Stress Reduction for Older Adults With Stress Disorders and Neurocognitive Difficulties: A Randomized Controlled Trial.* The Journal of clinical psychiatry, 2017. **78**(7): p. e734-e743.
- 555. Wang, C., et al., *Effects of a mutual recovery intervention on mental health in depressed elderly community-dwelling adults: a pilot study.* BMC public health, 2017. **17**(1): p. 4.
- 556. Kumar, K. and M. Gupta, *Effectiveness of psycho-educational intervention in improving outcome of unipolar depression: Results from a randomised clinical trial.* East Asian Archives of Psychiatry, 2015. **25**(1): p. 29.
- 557. Clarke, G., et al., Overcoming depression on the Internet (ODIN): a randomized controlled trial of an Internet depression skills intervention program. Journal of medical Internet research, 2002. **4**(3).
- 558. Shimazu, K., et al., *Family psychoeducation for major depression: randomised controlled trial.* The British Journal of Psychiatry, 2011. **198**(5): p. 385-390.
- 559. Christensen, H., K.M. Griffiths, and A.F. Jorm, *Delivering interventions for depression by using the internet:* randomised controlled trial. BMJ, 2004. **328**(7434): p. 265.
- 560. Lobello, K., et al., *Patient outcomes with education, drug therapy, and support: a study of venlafaxine ERtreated outpatients with major depressive disorder.* Psychopharmacology bulletin, 2010. **43**(2): p. 28-44.
- 561. Mackinnon, A., K.M. Griffiths, and H. Christensen, *Comparative randomised trial of online cognitive– behavioural therapy and an information website for depression: 12-month outcomes.* The British Journal of Psychiatry, 2008. **192**(2): p. 130-134.
- 562. Sherrill, J.T., *Elderly Patients With Recurrent Major*. Psychiatric Services, 1997. **48**(1): p. 76-81.
- 563. Buntrock, C., et al., *Effect of a web-based guided self-help intervention for prevention of major depression in adults with subthreshold depression: a randomized clinical trial.* Jama, 2016. **315**(17): p. 1854-1863.
- 564. Yeung, A.S., et al., *A Pilot, Randomized Controlled Study of Tai Chi With Passive and Active Controls in the Treatment of Depressed Chinese Americans.* The Journal of clinical psychiatry, 2017. **78**(5): p. e522-e528.
- 565. Krogh, J., et al., *The effect of exercise on hippocampal volume and neurotrophines in patients with major depression--a randomized clinical trial.* J Affect Disord, 2014. **165**: p. 24-30.
- 566. Martiny, K., et al., A 9-week randomized trial comparing a chronotherapeutic intervention (wake and light therapy) to exercise in major depressive disorder patients treated with duloxetine. J Clin Psychiatry, 2012. **73**(9): p. 1234-42.

- 567. Mather, A.S., et al., *Effects of exercise on depressive symptoms in older adults with poorly responsive depressive disorder: randomised controlled trial.* Br J Psychiatry, 2002. **180**: p. 411-5.
- 568. Brenes, G.A., et al., *Treatment of minor depression in older adults: a pilot study comparing sertraline and exercise.* Aging Ment Health, 2007. **11**(1): p. 61-8.
- 569. Singh, N.A., et al., *A randomized controlled trial of high versus low intensity weight training versus general practitioner care for clinical depression in older adults*. J Gerontol A Biol Sci Med Sci, 2005. **60**(6): p. 768-76.
- 570. Belvederi Murri, M., et al., *Physical exercise for late-life major depression*. Br J Psychiatry, 2015. **207**(3): p. 235-42.
- 571. Penninx, B.W., et al., *Exercise and depressive symptoms: a comparison of aerobic and resistance exercise effects on emotional and physical function in older persons with high and low depressive symptomatology.* J Gerontol B Psychol Sci Soc Sci, 2002. **57**(2): p. P124-32.
- 572. Trivedi, M.H., et al., *Exercise as an augmentation treatment for nonremitted major depressive disorder: a randomized, parallel dose comparison.* J Clin Psychiatry, 2011. **72**(5): p. 677-84.
- 573. Greer, T.L., et al., *Dose-dependent changes in cognitive function with exercise augmentation for major depression: results from the TREAD study.* Eur Neuropsychopharmacol, 2015. **25**(2): p. 248-56.
- 574. Blumenthal, J.A., et al., *Effects of exercise training on older patients with major depression*. Arch Intern Med, 1999. **159**(19): p. 2349-56.
- 575. Babyak, M., et al., *Exercise treatment for major depression: maintenance of therapeutic benefit at 10 months.* Psychosom Med, 2000. **62**(5): p. 633-8.
- 576. Huang, T.T., et al., *Physical fitness exercise versus cognitive behavior therapy on reducing the depressive symptoms among community-dwelling elderly adults: A randomized controlled trial.* Int J Nurs Stud, 2015. **52**(10): p. 1542-52.
- 577. Schuch, F.B., et al., *Exercise and severe major depression: effect on symptom severity and quality of life at discharge in an inpatient cohort.* J Psychiatr Res, 2015. **61**: p. 25-32.
- 578. Knubben, K., et al., A randomised, controlled study on the effects of a short-term endurance training programme in patients with major depression. Br J Sports Med, 2007. **41**(1): p. 29-33.
- 579. Ho, C.W., et al., *Effect of aerobic exercise training on chinese population with mild to moderate depression in Hong Kong.* Rehabil Res Pract, 2014. **2014**: p. 627376.
- 580. Pfaff, J.J., et al., *ACTIVEDEP: a randomised, controlled trial of a home-based exercise intervention to alleviate depression in middle-aged and older adults.* Br J Sports Med, 2014. **48**(3): p. 226-32.
- 581. Strom, M., et al., Internet-delivered therapist-guided physical activity for mild to moderate depression: a randomized controlled trial. PeerJ, 2013. **1**: p. e178.
- 582. Martinsen, E.W., A. Hoffart, and O. Solberg, *Comparing aerobic with nonaerobic forms of exercise in the treatment of clinical depression: a randomized trial.* Compr Psychiatry, 1989. **30**(4): p. 324-31.
- 583. Motl, R.W., et al., *Depressive symptoms among older adults: long-term reduction after a physical activity intervention.* J Behav Med, 2005. **28**(4): p. 385-94.

- 584. Kerling, A., et al., *Effects of adjunctive exercise on physiological and psychological parameters in depression: a randomized pilot trial.* J Affect Disord, 2015. **177**: p. 1-6.
- 585. Doyne, E.J., et al., *Running versus weight lifting in the treatment of depression*. J Consult Clin Psychol, 1987. **55**(5): p. 748-54.
- 586. Ossip-Klein, D.J., et al., *Effects of running or weight lifting on self-concept in clinically depressed women.* J Consult Clin Psychol, 1989. **57**(1): p. 158-61.
- 587. Olson, R.L., et al., A randomized trial of aerobic exercise on cognitive control in major depression. Clin Neurophysiol, 2017. **128**(6): p. 903-913.
- 588. Hoffman, B.M., et al., *Exercise fails to improve neurocognition in depressed middle-aged and older adults.* Med Sci Sports Exerc, 2008. **40**(7): p. 1344-52.
- 589. Hoffman, B.M., et al., *Exercise and pharmacotherapy in patients with major depression: one-year follow-up of the SMILE study*. Psychosom Med, 2011. **73**(2): p. 127-33.
- 590. Garcia-Toro, M., et al., Four hygienic-dietary recommendations as add-on treatment in depression: a randomized-controlled trial. J Affect Disord, 2012. **140**(2): p. 200-3.
- 591. Craft, L.L. and D.M. Landers, *The effect of exercise on clinical depression and depression resulting from mental illness: A meta-analysis.* Journal of Sport and Exercise Psychology, 1998. **20**(4): p. 339-357.
- 592. Callaghan, P., et al., *Pragmatic randomised controlled trial of preferred intensity exercise in women living with depression.* BMC Public Health, 2011. **11**: p. 465.
- 593. Helgadottir, B., et al., *Training fast or slow? Exercise for depression: A randomized controlled trial.* Prev Med, 2016. **91**: p. 123-131.
- 594. Gusi, N., et al., *Cost-utility of a walking programme for moderately depressed, obese, or overweight elderly women in primary care: a randomised controlled trial.* BMC Public Health, 2008. **8**: p. 231.
- 595. Doose, M., et al., *Self-selected intensity exercise in the treatment of major depression: A pragmatic RCT.* Int J Psychiatry Clin Pract, 2015. **19**(4): p. 266-75.
- 596. van der Waerden, J.E., et al., *A randomized controlled trial of combined exercise and psycho-education for low-SES women: short- and long-term outcomes in the reduction of stress and depressive symptoms.* Soc Sci Med, 2013. **91**: p. 84-93.
- 597. Veale, D., et al., Aerobic exercise in the adjunctive treatment of depression: a randomized controlled trial. J R Soc Med, 1992. **85**(9): p. 541-4.
- 598. Serrano Ripoll, M.J., et al., *Lifestyle change recommendations in major depression: Do they work?* J Affect Disord, 2015. **183**: p. 221-8.
- 599. Bartholomew, J.B., D. Morrison, and J.T. Ciccolo, *Effects of acute exercise on mood and well-being in patients with major depressive disorder*. Med Sci Sports Exerc, 2005. **37**(12): p. 2032-7.
- 600. Kubesch, S., et al., *Aerobic endurance exercise improves executive functions in depressed patients*. J Clin Psychiatry, 2003. **64**(9): p. 1005-12.

- 601. Partonen, T., et al., *Randomized trial of physical exercise alone or combined with bright light on mood and health-related quality of life.* Psychol Med, 1998. **28**(6): p. 1359-64.
- 602. Krogh, J., et al., *Exercise for patients with major depression: a systematic review with meta-analysis and trial sequential analysis.* BMJ open, 2017. **7**(9): p. e014820.
- 603. Lawlor, D.A. and S.W. Hopker, The effectiveness of exercise as an intervention in the management of depression: systematic review and meta-regression analysis of randomised controlled trials. BMJ, 2001.
   322(7289): p. 763-7.
- 604. Stanton, R. and P. Reaburn, *Exercise and the treatment of depression: a review of the exercise program variables.* J Sci Med Sport, 2014. **17**(2): p. 177-82.
- 605. Silveira, H., et al., *Physical exercise and clinically depressed patients: a systematic review and meta-analysis.* Neuropsychobiology, 2013. **67**(2): p. 61-8.
- 606. Rimer, J., et al., *Exercise for depression*. Cochrane Database Syst Rev, 2012(7): p. CD004366.
- 607. Donaghy, M. and A.H. Taylor, *Should practitioners promote physical activity as a treatment for depression?* J R Coll Physicians Edinb, 2010. **40**(2): p. 132-5.
- 608. Kvam, S., et al., *Exercise as a treatment for depression: A meta-analysis*. J Affect Disord, 2016. **202**: p. 67-86.
- 609. Nystrom, M.B., et al., *Treating Major Depression with Physical Activity: A Systematic Overview with Recommendations.* Cogn Behav Ther, 2015. **44**(4): p. 341-52.
- 610. Catalan-Matamoros, D., et al., *Exercise improves depressive symptoms in older adults: An umbrella review of systematic reviews and meta-analyses.* Psychiatry Res, 2016. **244**: p. 202-9.
- 611. Conn, V.S., *Depressive symptom outcomes of physical activity interventions: meta-analysis findings.* Ann Behav Med, 2010. **39**(2): p. 128-38.
- 612. Cooney, G., K. Dwan, and G. Mead, *Exercise for depression*. JAMA, 2014. **311**(23): p. 2432-3.
- 613. Daley, A., Exercise and depression: a review of reviews. J Clin Psychol Med Settings, 2008. 15(2): p. 140-7.
- 614. Josefsson, T., M. Lindwall, and T. Archer, *Physical exercise intervention in depressive disorders: metaanalysis and systematic review*. Scand J Med Sci Sports, 2014. **24**(2): p. 259-72.
- 615. Krogh, J., et al., *The effect of exercise in clinically depressed adults: systematic review and meta-analysis of randomized controlled trials.* J Clin Psychiatry, 2011. **72**(4): p. 529-38.
- 616. Mead, G.E., et al., *Exercise for depression*. Cochrane Database Syst Rev, 2009(3): p. CD004366.
- 617. Park, S.H., K.S. Han, and C.B. Kang, *Effects of exercise programs on depressive symptoms, quality of life, and self-esteem in older people: a systematic review of randomized controlled trials.* Appl Nurs Res, 2014. **27**(4): p. 219-26.
- 618. Rebar, A.L., et al., *A meta-meta-analysis of the effect of physical activity on depression and anxiety in nonclinical adult populations.* Health Psychol Rev, 2015. **9**(3): p. 366-78.

- 619. Rethorst, C.D., B.M. Wipfli, and D.M. Landers, *The antidepressive effects of exercise: a meta-analysis of randomized trials*. Sports Med, 2009. **39**(6): p. 491-511.
- 620. Schuch, F.B., et al., *Neurobiological effects of exercise on major depressive disorder: A systematic review.* Neurosci Biobehav Rev, 2016. **61**: p. 1-11.
- 621. Sjosten, N. and S.L. Kivela, *The effects of physical exercise on depressive symptoms among the aged: a systematic review*. Int J Geriatr Psychiatry, 2006. **21**(5): p. 410-8.
- 622. Wegner, M., et al., *Effects of exercise on anxiety and depression disorders: review of meta- analyses and neurobiological mechanisms.* CNS Neurol Disord Drug Targets, 2014. **13**(6): p. 1002-14.
- 623. Anderson, S.T., et al., *Working Out the Woes: An Analysis of the Impact of Exercise on Depression.* Plast Surg Nurs, 2015. **35**(4): p. 155-61; quiz 162-3.
- 624. Brondino, N., et al., *A systematic review of cognitive effects of exercise in depression.* Acta Psychiatr Scand, 2017. **135**(4): p. 285-295.
- 625. Perraton, L.G., S. Kumar, and Z. Machotka, *Exercise parameters in the treatment of clinical depression: a systematic review of randomized controlled trials.* J Eval Clin Pract, 2010. **16**(3): p. 597-604.
- 626. Silveira, H., et al., *Effects of exercise on electroencephalographic mean frequency in depressed elderly subjects*. Neuropsychobiology, 2010. **61**(3): p. 141-7.
- 627. Blumenthal, J.A., et al., *Exercise and pharmacotherapy in the treatment of major depressive disorder*. Psychosom Med, 2007. **69**(7): p. 587-96.
- 628. Danielsson, L., et al., *Exercise or basic body awareness therapy as add-on treatment for major depression: a controlled study*. J Affect Disord, 2014. **168**: p. 98-106.
- 629. Chalder, M., et al., *Facilitated physical activity as a treatment for depressed adults: randomised controlled trial.* Bmj, 2012. **344**: p. e2758.
- 630. Imayama, I., et al., Dietary weight loss and exercise interventions effects on quality of life in overweight/obese postmenopausal women: a randomized controlled trial. Int J Behav Nutr Phys Act, 2011.
   8: p. 118.
- 631. Krogh, J., et al., *The DEMO trial: a randomized, parallel-group, observer-blinded clinical trial of strength versus aerobic versus relaxation training for patients with mild to moderate depression.* J Clin Psychiatry, 2009. **70**(6): p. 790-800.
- 632. Martiny, K., et al., *The day-to-day acute effect of wake therapy in patients with major depression using the HAM-D6 as primary outcome measure: results from a randomised controlled trial.* PloS one, 2013. **8**(6): p. e67264.
- 633. Patten, C.A., et al., *Supervised, Vigorous Intensity Exercise Intervention for Depressed Female Smokers: A Pilot Study.* Nicotine Tob Res, 2017. **19**(1): p. 77-86.
- 634. Euteneuer, F., et al., *Immunological effects of behavioral activation with exercise in major depression: an exploratory randomized controlled trial.* Transl Psychiatry, 2017. **7**(5): p. e1132.

- 635. Salehi, I., et al., *Electroconvulsive therapy (ECT) and aerobic exercise training (AET) increased plasma BDNF and ameliorated depressive symptoms in patients suffering from major depressive disorder*. J Psychiatr Res, 2016. **76**: p. 1-8.
- 636. Pentecost, C., et al., *Combining behavioural activation with physical activity promotion for adults with depression: findings of a parallel-group pilot randomised controlled trial (BAcPAc)*. Trials, 2015. **16**: p. 367.
- 637. Schuver, K.J. and B.A. Lewis, *Mindfulness-based yoga intervention for women with depression*. Complement Ther Med, 2016. **26**: p. 85-91.
- 638. Klein, M.H., et al., *A comparative outcome study of group psychotherapy vs. exercise treatments for depression.* International Journal of Mental Health, 1984. **13**(3-4): p. 148-176.
- 639. Streeter, C.C., et al., *Treatment of Major Depressive Disorder with Iyengar Yoga and Coherent Breathing: A Randomized Controlled Dosing Study.* J Altern Complement Med, 2017. **23**(3): p. 201-207.
- 640. Manincor, M., et al., *Individualized yoga for reducing depression and anxiety, and improving well-being: A randomized controlled trial.* Depression and anxiety, 2016. **33**(9): p. 816-828.
- 641. Noradechanunt, C., A. Worsley, and H. Groeller, *Thai Yoga improves physical function and well-being in older adults: A randomised controlled trial.* Journal of science and medicine in sport, 2017. **20**(5): p. 494-501.
- 642. Chu, I.-H., et al., *Effects of yoga on heart rate variability and depressive symptoms in women: A randomized controlled trial.* The Journal of Alternative and Complementary Medicine, 2017. **23**(4): p. 310-316.
- 643. Shahidi, M., et al., *Laughter yoga versus group exercise program in elderly depressed women: a randomized controlled trial.* International journal of geriatric psychiatry, 2011. **26**(3): p. 322-327.
- 644. Falsafi, N., *A randomized controlled trial of mindfulness versus yoga: effects on depression and/or anxiety in college students.* Journal of the American Psychiatric Nurses Association, 2016. **22**(6): p. 483-497.
- 645. Sharma, V., et al., *Effect of Sahaj Yoga on depressive disorders*. Indian Journal of Physiology and Pharmacology, 2005. **49**(4): p. 462.
- 646. Neff, K.D. and C.K. Germer, *A pilot study and randomized controlled trial of the mindful self-compassion program.* Journal of clinical psychology, 2013. **69**(1): p. 28-44.
- 647. Jain, S., et al., A randomized controlled trial of mindfulness meditation versus relaxation training: effects on distress, positive states of mind, rumination, and distraction. Annals of behavioral medicine, 2007. **33**(1): p. 11-21.
- 648. Woolery, A., et al., *A yoga intervention for young adults with elevated symptoms of depression*. Altern Ther Health Med, 2004. **10**(2): p. 60-3.
- 649. Bonura, K.B. and G. Tenenbaum, *Effects of yoga on psychological health in older adults.* Journal of Physical Activity and Health, 2014. **11**(7): p. 1334-1341.
- 650. Javnbakht, M., R.H. Kenari, and M. Ghasemi, *Effects of yoga on depression and anxiety of women*. Complementary therapies in clinical practice, 2009. **15**(2): p. 102-104.

- 651. Lavretsky, H., et al., *Complementary use of tai chi chih augments escitalopram treatment of geriatric depression: a randomized controlled trial.* The American Journal of Geriatric Psychiatry, 2011. **19**(10): p. 839-850.
- 652. Yeung, A., et al., *Tai chi treatment for depression in Chinese Americans: a pilot study.* American journal of physical medicine & rehabilitation, 2012. **91**(10): p. 863-870.
- 653. Hsu, C.-Y., et al., *Seated Tai Chi versus usual activities in older people using wheelchairs: A randomized controlled trial.* Complementary therapies in medicine, 2016. **24**: p. 1-6.
- 654. Sharma, M. and T. Haider, *Tai Chi as an alternative or complementary therapy for patients with depression: a systematic review.* Journal of Evidence-Based Complementary & Alternative Medicine, 2013. **18**(1): p. 43-49.
- 655. Wang, F., et al., *The effects of tai chi on depression, anxiety, and psychological well-being: a systematic review and meta-analysis.* International journal of behavioral medicine, 2014. **21**(4): p. 605-617.
- 656. Chan, J.S., et al., *Effects of qigong exercise on fatigue, anxiety, and depressive symptoms of patients with chronic fatigue syndrome-like illness: a randomized controlled trial.* Evidence-Based Complementary and Alternative Medicine, 2013. **2013**.
- 657. Tsang, H.W., et al., *Effect of a qigong exercise programme on elderly with depression*. International journal of geriatric psychiatry, 2006. **21**(9): p. 890-897.
- 658. Tsang, H.W., L. Cheung, and D.C. Lak, *Qigong as a psychosocial intervention for depressed elderly with chronic physical illnesses.* International journal of geriatric psychiatry, 2002. **17**(12): p. 1146-1154.
- 659. Payne, P. and M.A. Crane-Godreau, *Meditative movement for depression and anxiety*. Frontiers in psychiatry, 2013. **4**: p. 71.
- 660. Roberts, R.E., et al., *Are the obese at greater risk for depression?* American journal of epidemiology, 2000. **152**(2): p. 163-170.
- 661. Luppino, F.S., et al., Overweight, obesity, and depression: a systematic review and meta-analysis of longitudinal studies. Archives of general psychiatry, 2010. **67**(3): p. 220-229.
- 662. Chao, A.M., T.A. Wadden, and R.I. Berkowitz, *Obesity in Adolescents with Psychiatric Disorders*. Current psychiatry reports, 2019. **21**(1): p. 3.
- 663. Busch, A.M., et al., *Reliable change in depression during behavioral weight loss treatment among women with major depression*. Obesity (Silver Spring), 2013. **21**(3): p. E211-8.
- 664. Pagoto, S., et al., *Randomized controlled trial of behavioral treatment for comorbid obesity and depression in women: the Be Active Trial.* Int J Obes (Lond), 2013. **37**(11): p. 1427-34.
- 665. Simon, G.E., et al., *Association between change in depression and change in weight among women enrolled in weight loss treatment*. Gen Hosp Psychiatry, 2010. **32**(6): p. 583-9.
- 666. Linde, J.A., et al., A randomized controlled trial of behavioral weight loss treatment versus combined weight loss/depression treatment among women with comorbid obesity and depression. Ann Behav Med, 2011.
   41(1): p. 119-30.

- 667. Ruusunen, A., et al., *How does lifestyle intervention affect depressive symptoms? Results from the Finnish Diabetes Prevention Study.* Diabet Med, 2012. **29**(7): p. e126-32.
- 668. Naparstek, J., et al., Internet-delivered obesity treatment improves symptoms of and risk for depression. Obesity (Silver Spring), 2017. **25**(4): p. 671-675.
- 669. Crerand, C.E., et al., *Changes in obesity-related attitudes in women seeking weight reduction*. Obesity (Silver Spring), 2007. **15**(3): p. 740-7.
- 670. Klem, M.L., et al., *The psychological consequences of weight gain prevention in healthy, premenopausal women.* Int J Eat Disord, 1997. **21**(2): p. 167-74.
- 671. Stapleton, P., et al., *Depression symptoms improve after successful weight loss with emotional freedom techniques.* ISRN Psychiatry, 2013. **2013**: p. 573532.
- 672. Sanchez-Villegas, A., et al., *Mediterranean diet and depression*. Public Health Nutrition, 2006. **9**(8A): p. 1104-1109.
- 673. Evans, R., S.B. Moss, and C.C. Montoya, *Which nutritional therapies are safe and effective for depression?* Clinical Inquiries, 2011 (MU), 2011.
- 674. Badrasawi, M.M., et al., *Effect of Talbinah food consumption on depressive symptoms among elderly individuals in long term care facilities, randomized clinical trial.* Clinical interventions in aging, 2013. **8**: p. 279.
- 675. Hussin, N., et al., *Efficacy of fasting and calorie restriction (FCR) on mood and depression among ageing men.* The journal of nutrition, health & aging, 2013. **17**(8): p. 674-680.
- 676. Quirk, S.E., et al., *The association between diet quality, dietary patterns and depression in adults: a systematic review.* BMC psychiatry, 2013. **13**(1): p. 175.
- 677. Psaltopoulou, T., et al., *Mediterranean diet, stroke, cognitive impairment, and depression: a meta-analysis.* Annals of neurology, 2013. **74**(4): p. 580-591.
- 678. Opie, R.S., et al., *The impact of whole-of-diet interventions on depression and anxiety: a systematic review of randomised controlled trials.* Public health nutrition, 2015. **18**(11): p. 2074-2093.
- 679. Elkin, I., et al., *National Institute of Mental Health treatment of depression collaborative research program: General effectiveness of treatments.* Archives of general psychiatry, 1989. **46**(11): p. 971-982.
- 680. Paykel, E.S., et al., *Prevention of relapse in residual depression by cognitive therapy: a controlled trial.* Archives of General Psychiatry, 1999. **56**(9): p. 829-835.
- 681. Tsang, H.W., et al., A pilot evaluation on a stress management programme using a combined approach of cognitive behavioural therapy (CBT) and complementary and alternative medicine (CAM) for elementary school teachers. Stress and Health, 2015. **31**(1): p. 35-43.
- 682. Quilty, L.C., et al., *Relationships among alexithymia, therapeutic alliance, and psychotherapy outcome in major depressive disorder.* Psychiatry research, 2017. **254**: p. 75-79.
- 683. Simon, S.S., T.A. Cordás, and C. Bottino, *Cognitive Behavioral Therapies in older adults with depression and cognitive deficits: a systematic review.* International journal of geriatric psychiatry, 2015. **30**(3): p. 223-233.

- 684. Richards, D.A., et al., *Cost and Outcome of Behavioural Activation versus Cognitive Behavioural Therapy for Depression (COBRA): a randomised, controlled, non-inferiority trial.* The Lancet, 2016. **388**(10047): p. 871-880.
- 685. Jakobsen, J.C., et al., *Third-wave cognitive therapy versus mentalisation-based treatment for major depressive disorder: a randomised clinical trial.* BMJ open, 2014. **4**(8): p. e004903.
- 686. Schlögelhofer, M., et al., *Clinical study results from a randomized controlled trial of cognitive behavioural guided self-help in patients with partially remitted depressive disorder*. Psychology and Psychotherapy: Theory, Research and Practice, 2014. **87**(2): p. 178-190.
- 687. Weitz, E., et al., *Do depression treatments reduce suicidal ideation? The effects of CBT, IPT, pharmacotherapy, and placebo on suicidality.* J Affect Disord, 2014. **167**: p. 98-103.
- 688. Stiles-Shields, C., et al., *Comorbid Anxiety as a Differential Treatment Predictor for Telephone versus Faceto-Face administered Cognitive Behavioral Therapy for Depression.* Depression and Anxiety, 2014. **31**: p. 934-940.
- 689. Chatwin, H., et al., *The Effectiveness of Cognitive Behavioral Therapy and Emotional Freedom Techniques in Reducing Depression and Anxiety Among Adults: A Pilot Study.* Integrative Medicine: A Clinician's Journal, 2016. **15**(2): p. 27.
- 690. Gibbons, M.B.C., et al., *Comparative effectiveness of cognitive therapy and dynamic psychotherapy for major depressive disorder in a community mental health setting: a randomized clinical noninferiority trial.* JAMA psychiatry, 2016. **73**(9): p. 904-912.
- 691. Hollon, S.D., *The efficacy and acceptability of psychological interventions for depression: where we are now and where we are going.* Epidemiol Psychiatr Sci, 2016. **25**(4): p. 295-300.
- 692. Paykel, E., et al., Duration of relapse prevention after cognitive therapy in residual depression: follow-up of controlled trial. Psychological Medicine, 2005. **35**(1): p. 59-68.
- 693. Perlis, R.H., et al., *Effects of adding cognitive therapy to fluoxetine dose increase on risk of relapse and residual depressive symptoms in continuation treatment of major depressive disorder*. Journal of Clinical Psychopharmacology, 2002. **22**(5): p. 474-480.
- 694. Gallagher-Thompson, D. and A.M. Steffen, *Comparative effects of cognitive-behavioral and brief psychodynamic psychotherapies for depressed family caregivers.* Journal of consulting and clinical psychology, 1994. **62**(3): p. 543.
- 695. Shapiro, D.A., et al., *Effects of treatment duration and severity of depression on the effectiveness of cognitive-behavioral and psychodynamic-interpersonal psychotherapy*. J Consult Clin Psychol, 1994. **62**(3): p. 522-34.
- 696. Thompson, L.W., et al., *Comparison of desipramine and cognitive/behavioral therapy in the treatment of elderly outpatients with mild-to-moderate depression*. The American journal of geriatric psychiatry, 2001. **9**(3): p. 225-240.
- 697. Dimidjian, S., et al., Randomized trial of behavioral activation, cognitive therapy, and antidepressant medication in the acute treatment of adults with major depression. Journal of consulting and clinical psychology, 2006. **74**(4): p. 658.

- 698. Omidi, A., et al. *Efficacy of combined mindfulness based cognitive therapy with CBT and traditional cognitive behaviour therapy in reduction of global severity index (GSI) of patients with major depressive disorder*. In *Psychology & Health*. Abingdon, UK: Taylor & Francis; 2010.
- 699. Cramer, H., et al., *Group cognitive behavioural therapy for women with depression: pilot and feasibility study for a randomised controlled trial using mixed methods.* BMC psychiatry, 2011. **11**(1): p. 82.
- 700. Garnefski, N., V. Kraaij, and M. Schroevers, *Effects of a cognitive behavioral self-help program on depressed mood for people with acquired chronic physical impairments: A pilot randomized controlled trial.* Patient Education and Counseling, 2011. **85**(2): p. 304-307.
- 701. Mohr, D.C., et al., *Effect of telephone-administered vs face-to-face cognitive behavioral therapy on adherence to therapy and depression outcomes among primary care patients: a randomized trial.* JAMA, 2012. **307**(21): p. 2278-2285.
- 702. Furukawa, T.A., et al., *Telephone cognitive-behavioral therapy for subthreshold depression and presenteeism in workplace: a randomized controlled trial.* PloS one, 2012. **7**(4): p. e35330.
- 703. Wiles, N., et al., *Cognitive behavioural therapy as an adjunct to pharmacotherapy for primary care based patients with treatment resistant depression: results of the CoBalT randomised controlled trial.* The Lancet, 2013. **381**(9864): p. 375-384.
- 704. Berking, M., et al., *Emotion regulation skills training enhances the efficacy of inpatient cognitive behavioral therapy for major depressive disorder: a randomized controlled trial.* Psychotherapy and psychosomatics, 2013. **82**(4): p. 234-245.
- 705. Driessen, E., et al., *The efficacy of cognitive-behavioral therapy and psychodynamic therapy in the outpatient treatment of major depression: a randomized clinical trial.* American Journal of Psychiatry, 2013.
   170(9): p. 1041-1050.
- 706. Wuthrich, V., et al., *Randomized controlled trial of group cognitive behavioral therapy compared to a discussion group for co-morbid anxiety and depression in older adults*. Psychological Medicine, 2016. **46**(4): p. 785-795.
- 707. Stiles-Shields, C., et al., *Predictors of outcome for telephone and face-to-face administered cognitive behavioral therapy for depression.* Psychological medicine, 2015. **45**(15): p. 3205.
- 708. Nakagawa, A., et al., *Effectiveness of Supplementary Cognitive-Behavioral Therapy for Pharmacotherapy-Resistant Depression: A Randomized Controlled Trial.* The Journal of clinical psychiatry, 2017. **78**(8): p. 1126-1135.
- 709. Zagorscak, P., et al., *Benefits of Individualized Feedback in Internet-Based Interventions for Depression: A Randomized Controlled Trial.* Psychotherapy and psychosomatics, 2018. **87**(1): p. 32-45.
- 710. Cristea, I.A., et al., *The effects of cognitive behavior therapy for adult depression on dysfunctional thinking: A meta-analysis.* Clinical psychology review, 2015. **42**: p. 62-71.
- 711. DeRubeis, R.J., et al., *Medications versus cognitive behavior therapy for severely depressed outpatients: mega-analysis of four randomized comparisons.* American Journal of Psychiatry, 1999. **156**(7): p. 1007-1013.
- 712. Furukawa, T., et al., *Waiting list may be a nocebo condition in psychotherapy trials: A contribution from network meta-analysis.* Acta Psychiatrica Scandinavica, 2014. **130**(3): p. 181-192.

- 713. Jayasekara, R., et al., *Cognitive behavioural therapy for older adults with depression: a review.* Journal of Mental Health, 2015. **24**(3): p. 168-171.
- 714. Johnsen, T.J. and O. Friborg, *The effects of cognitive behavioral therapy as an anti-depressive treatment is falling: A meta-analysis.* Psychological Bulletin, 2015. **141**(4): p. 747.
- 715. Lynch, D., K. Laws, and P. McKenna, *Cognitive behavioural therapy for major psychiatric disorder: does it really work? A meta-analytical review of well-controlled trials.* Psychological Medicine, 2010. **40**(1): p. 9-24.
- 716. Peng, X., et al., *Cognitive behavioural therapy and reminiscence techniques for the treatment of depression in the elderly: a systematic review.* Journal of International Medical Research, 2009. **37**(4): p. 975-982.
- 717. Tan, L., et al., *Preventing the development of depression at work: a systematic review and meta-analysis of universal interventions in the workplace.* BMC medicine, 2014. **12**(1): p. 74.
- 718. Vittengl, J.R., et al., *Divergent outcomes in cognitive-behavioral therapy and pharmacotherapy for adult depression*. American Journal of Psychiatry, 2016. **173**(5): p. 481-490.
- 719. Weitz, E.S., et al., *Baseline depression severity as moderator of depression outcomes between cognitive behavioral therapy vs pharmacotherapy: an individual patient data meta-analysis.* JAMA psychiatry, 2015. **72**(11): p. 1102-1109.
- 720. Hensley, P.L., D. Nadiga, and E. Uhlenhuth, *Long-term effectiveness of cognitive therapy in major depressive disorder.* Depression and Anxiety, 2004. **20**(1): p. 1-7.
- 721. Hundt, N.E., et al., *A systematic review of cognitive behavioral therapy for depression in Veterans*. Military medicine, 2014. **179**(9): p. 942-949.
- 722. Rohan, K.J., et al., *Randomized trial of cognitive-behavioral therapy versus light therapy for seasonal affective disorder: acute outcomes.* American Journal of Psychiatry, 2015. **172**(9): p. 862-869.
- 723. Rohan, K.J., et al., *Outcomes one and two winters following cognitive-behavioral therapy or light therapy for seasonal affective disorder*. American Journal of Psychiatry, 2015. **173**(3): p. 244-251.
- 724. Meyerhoff, J. and K.J. Rohan, *Treatment expectations for cognitive-behavioral therapy and light therapy for seasonal affective disorder: Change across treatment and relation to outcome.* Journal of consulting and clinical psychology, 2016. **84**(10): p. 898.
- 725. Rohan, K.J., et al., A randomized controlled trial of cognitive-behavioral therapy, light therapy, and their combination for seasonal affective disorder. Journal of consulting and clinical psychology, 2007. **75**(3): p. 489.
- 726. Rohan, K.J., et al., *Cognitive-behavioral therapy, light therapy, and their combination in treating seasonal affective disorder.* Journal of affective disorders, 2004. **80**(2): p. 273-283.
- 727. Lam, R.W., et al., *Effects of combined pharmacotherapy and psychotherapy for improving work functioning in major depressive disorder*. The British Journal of Psychiatry, 2013. **203**(5): p. 358-365.
- 728. Jarrett, R.B., et al., *Treatment of atypical depression with cognitive therapy or phenelzine: a double-blind, placebo-controlled trial.* Arch Gen Psychiatry, 1999. **56**(5): p. 431-7.
- 729. Schramm, E., et al., *Cognitive behavioral analysis system of psychotherapy versus escitalopram in chronic major depression*. Psychotherapy and psychosomatics, 2015. **84**(4): p. 227-240.

- 730. Lemmens, L.H., et al., *Clinical effectiveness of cognitive therapy v. interpersonal psychotherapy for depression: results of a randomized controlled trial.* Psychol Med, 2015. **45**(10): p. 2095-110.
- 731. Andersson, G., et al., *A 3.5-year follow-up of Internet-delivered cognitive behavior therapy for major depression.* Journal of Mental Health, 2013. **22**(2): p. 155-164.
- 732. DeRubeis, R.J., et al., *Cognitive therapy vs medications in the treatment of moderate to severe depression.* Arch Gen Psychiatry, 2005. **62**(4): p. 409-16.
- 733. Hollon, S.D., et al., *Prevention of relapse following cognitive therapy vs medications in moderate to severe depression*. Arch Gen Psychiatry, 2005. **62**(4): p. 417-22.
- 734. Dunlop, B.W., et al., *Effects of patient preferences on outcomes in the Predictors of Remission in Depression to Individual and Combined Treatments (PReDICT) study.* American Journal of Psychiatry, 2017. **174**(6): p. 546-556.
- 735. Lemmens, L.H., et al., *Long-term outcomes of acute treatment with cognitive therapy v. interpersonal psychotherapy for adult depression: follow-up of a randomized controlled trial.* Psychological medicine, 2018: p. 1-9.
- 736. Maddux, R.E., et al., Select comorbid personality disorders and the treatment of chronic depression with nefazodone, targeted psychotherapy, or their combination. Journal of Affective Disorders, 2009. **117**(3): p. 174-179.
- 737. Preschl, B., A. Maercker, and B. Wagner, *The working alliance in a randomized controlled trial comparing online with face-to-face cognitive-behavioral therapy for depression.* BMC psychiatry, 2011. **11**(1): p. 189.
- 738. Forman, E.M., et al., A randomized controlled effectiveness trial of acceptance and commitment therapy and cognitive therapy for anxiety and depression. Behav Modif, 2007. **31**(6): p. 772-99.
- 739. Forman, E.M., et al., Long-term follow-up of a randomized controlled trial comparing acceptance and commitment therapy and standard cognitive behavior therapy for anxiety and depression. Behavior therapy, 2012. **43**(4): p. 801-811.
- 740. Hegerl, U., et al., *Effects of pharmacotherapy and psychotherapy in depressed primary-care patients: a randomized, controlled trial including a patients' choice arm.* International Journal of Neuropsychopharmacology, 2010. **13**(1): p. 31-44.
- 741. Mergl, R., et al., One-year follow-up of a randomized controlled trial of sertraline and cognitive behavior group therapy in depressed primary care patients (MIND study). Journal of Affective Disorders, 2018.
- 742. Murphy, G.E., A.D. Simons, and R.D. Wetzel, *Plasma nortriptyline and clinical response in depression*. Journal of affective disorders, 1985. **8**(2): p. 123-129.
- 743. Fournier, J.C., et al., *Differential change in specific depressive symptoms during antidepressant medication or cognitive therapy.* Behav Res Ther, 2013. **51**(7): p. 392-8.
- 744. Fournier, J.C., et al., *Gains in employment status following antidepressant medication or cognitive therapy for depression.* Br J Psychiatry, 2015. **206**(4): p. 332-8.
- 745. Tadić, A., et al., *Early improvement is a predictor of treatment outcome in patients with mild major, minor or subsyndromal depression*. Journal of Affective Disorders, 2010. **120**(1): p. 86-93.

- 746. Hoorelbeke, K. and E.H. Koster, *Internet-delivered cognitive control training as a preventive intervention for remitted depressed patients: Evidence from a double-blind randomized controlled trial study.* Journal of consulting and clinical psychology, 2017. **85**(2): p. 135.
- 747. Andersson, G., et al., *Internet-based self-help for depression: randomised controlled trial.* The British Journal of Psychiatry, 2005. **187**(5): p. 456-461.
- 748. Andersson, G., et al., *Randomised controlled non-inferiority trial with 3-year follow-up of internet-delivered versus face-to-face group cognitive behavioural therapy for depression.* Journal of affective disorders, 2013. **151**(3): p. 986-994.
- 749. Klein, J.P., et al., *Effects of a psychological internet intervention in the treatment of mild to moderate depressive symptoms: results of the EVIDENT study, a randomized controlled trial.* Psychotherapy and psychosomatics, 2016. **85**(4): p. 218-228.
- 750. Montero-Marín, J., et al., *An internet-based intervention for depression in primary Care in Spain: a randomized controlled trial.* Journal of medical Internet research, 2016. **18**(8).
- 751. Gilbody, S., et al., *Computerised cognitive behaviour therapy (cCBT) as treatment for depression in primary care (REEACT trial): large scale pragmatic randomised controlled trial.* Bmj, 2015. **351**: p. h5627.
- 752. Buntrock, C., et al., *Effectiveness of a web-based cognitive behavioural intervention for subthreshold depression: pragmatic randomised controlled trial.* Psychotherapy and psychosomatics, 2015. **84**(6): p. 348-358.
- 753. Buntrock, C., et al., *Preventing depression in adults with subthreshold depression: health-economic evaluation alongside a pragmatic randomized controlled trial of a web-based intervention.* Journal of medical Internet research, 2017. **19**(1).
- 754. Titov, N., et al., *Clinical and cost-effectiveness of therapist-guided internet-delivered cognitive behavior therapy for older adults with symptoms of depression: a randomized controlled trial.* Behavior therapy, 2015. **46**(2): p. 193-205.
- 755. Buhrman, M., et al., *Individualized guided internet-delivered cognitive-behavior therapy for chronic pain patients with comorbid depression and anxiety.* The Clinical journal of pain, 2015. **31**(6): p. 504-516.
- 756. Proudfoot, J., et al., *Computerized, interactive, multimedia cognitive-behavioural program for anxiety and depression in general practice.* Psychological medicine, 2003. **33**(2): p. 217-227.
- 757. Proudfoot, J., et al., *Clinical efficacy of computerised cognitive-behavioural therapy for anxiety and depression in primary care: randomised controlled trial.* The British Journal of Psychiatry, 2004. **185**(1): p. 46-54.
- 758. Newby, J.M., A.D. Williams, and G. Andrews, *Reductions in negative repetitive thinking and metacognitive beliefs during transdiagnostic internet cognitive behavioural therapy (iCBT) for mixed anxiety and depression*. Behaviour research and therapy, 2014. **59**: p. 52-60.
- 759. Richards, D., et al., *A randomized controlled trial of an internet-delivered treatment: its potential as a low-intensity community intervention for adults with symptoms of depression.* Behaviour Research and Therapy, 2015. **75**: p. 20-31.

- 760. Phillips, R., et al., *Randomized controlled trial of computerized cognitive behavioural therapy for depressive symptoms: effectiveness and costs of a workplace intervention*. Psychological medicine, 2014. **44**(4): p. 741-752.
- 761. Høifødt, R.S., et al., *The clinical effectiveness of web-based cognitive behavioral therapy with face-to-face therapist support for depressed primary care patients: randomized controlled trial.* Journal of medical Internet research, 2013. **15**(8).
- 762. Calkins, A.W., et al., *The effects of computerized cognitive control training on community adults with depressed mood.* Behavioural and cognitive psychotherapy, 2015. **43**(5): p. 578-589.
- 763. De Graaf, L., et al., *Clinical effectiveness of online computerised cognitive–behavioural therapy without support for depression in primary care: randomised trial.* The British Journal of Psychiatry, 2009. **195**(1): p. 73-80.
- 764. De Graaf, L., et al., One-year follow-up results of unsupported online computerized cognitive behavioural therapy for depression in primary care: A randomized trial. Journal of Behavior Therapy and Experimental Psychiatry, 2011. **42**(1): p. 89-95.
- 765. Johansson, R., et al., *Tailored vs. standardized internet-based cognitive behavior therapy for depression and comorbid symptoms: a randomized controlled trial.* PloS one, 2012. **7**(5): p. e36905.
- 766. Noguchi, R., et al., *Effects of five-minute internet-based cognitive behavioral therapy and simplified emotion-focused mindfulness on depressive symptoms: a randomized controlled trial.* BMC psychiatry, 2017. **17**(1): p. 85.
- 767. Christensen, H., et al., Online randomized controlled trial of brief and full cognitive behaviour therapy for *depression*. Psychological medicine, 2006. **36**(12): p. 1737-1746.
- 768. Moritz, S., et al., *A randomized controlled trial of internet-based therapy in depression*. Behaviour research and therapy, 2012. **50**(7-8): p. 513-521.
- 769. Kessler, D., et al., *Therapist-delivered Internet psychotherapy for depression in primary care: a randomised controlled trial.* The Lancet, 2009. **374**(9690): p. 628-634.
- 770. Button, K.S., et al., *Factors associated with differential response to online cognitive behavioural therapy*. Social psychiatry and psychiatric epidemiology, 2012. **47**(5): p. 827-833.
- 771. Terides, M.D., et al., Increased skills usage statistically mediates symptom reduction in self-guided internetdelivered cognitive-behavioural therapy for depression and anxiety: a randomised controlled trial. Cognitive behaviour therapy, 2018. **47**(1): p. 43-61.
- 772. Imamura, K., et al., *Does Internet-based cognitive behavioral therapy (iCBT) prevent major depressive episode for workers? A 12-month follow-up of a randomized controlled trial.* Psychological Medicine, 2015. **45**(9): p. 1907-1917.
- 773. Mira, A., et al., *An Internet-based program for depressive symptoms using human and automated support: a randomized controlled trial.* Neuropsychiatric disease and treatment, 2017. **13**: p. 987.
- 774. Eriksson, M.C., et al., *Long-term effects of Internet-delivered cognitive behavioral therapy for depression in primary care—the PRIM-NET controlled trial.* Scandinavian journal of primary health care, 2017. **35**(2): p. 126-136.

- Hadjistavropoulos, H., et al., Randomized controlled trial of internet-delivered cognitive behaviour therapy comparing standard weekly versus optional weekly therapist support. Journal of anxiety disorders, 2017.
   52: p. 15-24.
- 776. Vernmark, K., et al., Internet administered guided self-help versus individualized e-mail therapy: A randomized trial of two versions of CBT for major depression. Behav Res Ther, 2010. **48**(5): p. 368-76.
- 777. Gerhards, S., et al., *Economic evaluation of online computerised cognitive–behavioural therapy without support for depression in primary care: randomised trial.* The British Journal of Psychiatry, 2010. **196**(4): p. 310-318.
- 778. Holländare, F., et al., *Randomized trial of Internet-based relapse prevention for partially remitted depression*. Acta Psychiatrica Scandinavica, 2011. **124**(4): p. 285-294.
- 779. Holländare, F., et al., *Two-year outcome of internet-based relapse prevention for partially remitted depression*. Behaviour Research and Therapy, 2013. **51**(11): p. 719-722.
- 780. Spek, V., et al., Internet-based cognitive behavioural therapy for subthreshold depression in people over 50 years old: a randomized controlled clinical trial. Psychological medicine, 2007. **37**(12): p. 1797-1806.
- 781. Spek, V., et al., One-year follow-up results of a randomized controlled clinical trial on internet-based cognitive behavioural therapy for subthreshold depression in people over 50 years. Psychological medicine, 2008. **38**(5): p. 635-639.
- 782. Clarke, G., et al., Overcoming Depression on the Internet (ODIN)(2): a randomized trial of a self-help depression skills program with reminders. Journal of medical Internet research, 2005. **7**(2).
- 783. Clarke, G., et al., *Randomized effectiveness trial of an Internet, pure self-help, cognitive behavioral intervention for depressive symptoms in young adults.* Cognitive behaviour therapy, 2009. **38**(4): p. 222-234.
- 784. Farrer, L., et al., Internet-based CBT for depression with and without telephone tracking in a national helpline: randomised controlled trial. PloS one, 2011. 6(11): p. e28099.
- 785. Wright, J.H., et al., *Computer-assisted cognitive therapy for depression: maintaining efficacy while reducing therapist time*. American Journal of Psychiatry, 2005. **162**(6): p. 1158-1164.
- 786. Dear, B.F., et al., The Pain Course: a randomised controlled trial of a clinician-guided Internet-delivered cognitive behaviour therapy program for managing chronic pain and emotional well-being. PAIN<sup>®</sup>, 2013. 154(6): p. 942-950.
- 787. Wagner, B., A.B. Horn, and A. Maercker, *Internet-based versus face-to-face cognitive-behavioral intervention for depression: a randomized controlled non-inferiority trial.* Journal of affective disorders, 2014. **152**: p. 113-121.
- 788. McBride, C., et al., Attachment as moderator of treatment outcome in major depression: A randomized control trial of interpersonal psychotherapy versus cognitive behavior therapy. Journal of consulting and clinical psychology, 2006. **74**(6): p. 1041.
- 789. Luty, S.E., et al., *Randomised controlled trial of interpersonal psychotherapy and cognitive–behavioural therapy for depression.* The British Journal of Psychiatry, 2007. **190**(6): p. 496-502.

- 790. Ekeblad, A., et al., *Randomized Trial of Interpersonal Psychotherapy and Cognitive Behavioral Therapy for Major Depressive Disorder in a Community-based Psychiatric Outpatient Clinic.* Depression and anxiety, 2016. **33**(12): p. 1090-1098.
- 791. Warmerdam, L., et al., Internet-based treatment for adults with depressive symptoms: randomized controlled trial. Journal of medical Internet research, 2008. **10**(4).
- 792. Warmerdam, L., et al., Online cognitive behavioral therapy and problem-solving therapy for depressive symptoms: Exploring mechanisms of change. Journal of behavior therapy and experimental psychiatry, 2010. **41**(1): p. 64-70.
- 793. Hardy, G.E., et al., *Credibility and outcome of cognitive—behavioural and psychodynamic—interpersonal psychotherapy*. British Journal of Clinical Psychology, 1995. **34**(4): p. 555-569.
- 794. Barkham, M., et al., *Psychotherapy in two-plus-one sessions: Outcomes of a randomized controlled trial of cognitive–behavioral and psychodynamic–interpersonal therapy for subsyndromal depression.* Journal of Consulting and Clinical Psychology, 1999. **67**(2): p. 201.
- 795. Kelders, S.M., et al., *Comparing human and automated support for depression: Fractional factorial randomized controlled trial.* Behaviour research and therapy, 2015. **72**: p. 72-80.
- 796. Smith, J., et al., *Help from home for depression: A randomised controlled trial comparing internet-delivered cognitive behaviour therapy with bibliotherapy for depression.* Internet Interventions, 2017. **9**: p. 25-37.
- 797. Joling, K.J., et al., *How effective is bibliotherapy for very old adults with subthreshold depression? A randomized controlled trial.* The American Journal of Geriatric Psychiatry, 2011. **19**(3): p. 256-265.
- 798. Jamison, C. and F. Scogin, *The outcome of cognitive bibliotherapy with depressed adults*. Journal of consulting and clinical psychology, 1995. **63**(4): p. 644.
- 799. Moldovan, R., O. Cobeanu, and D. David, *Cognitive bibliotherapy for mild depressive symptomatology: randomized clinical trial of efficacy and mechanisms of change.* Clinical psychology & psychotherapy, 2013. **20**(6): p. 482-493.
- 800. Songprakun, W. and T. McCann, *Evaluation of a cognitive behavioural self-help manual for reducing depression: a randomized controlled trial.* Journal of psychiatric and mental health nursing, 2012. **19**(7): p. 647-653.
- 801. Songprakun, W. and T.V. McCann, *Evaluation of a bibliotherapy manual for reducing psychological distress in people with depression: a randomized controlled trial.* Journal of advanced nursing, 2012. **68**(12): p. 2674-2684.
- 802. Songprakun, W. and T.V. McCann, Using bibliotherapy to assist people to recover from depression in *Thailand: Relationship between resilience, depression and psychological distress.* International journal of nursing practice, 2015. **21**(6): p. 716-724.
- Scogin, F., C. Jamison, and K. Gochneaur, *Comparative efficacy of cognitive and behavioral bibliotherapy for mildly and moderately depressed older adults.* Journal of consulting and clinical psychology, 1989. 57(3): p. 403.
- 804. Bilich, L.L., et al., *Effectiveness of bibliotherapy self-help for depression with varying levels of telephone helpline support.* Clinical Psychology & Psychotherapy, 2008. **15**(2): p. 61-74.

- 805. Naylor, E.V., et al., *Bibliotherapy as a treatment for depression in primary care*. Journal of clinical psychology in medical settings, 2010. **17**(3): p. 258-271.
- 806. Cuijpers, P., *Bibliotherapy in unipolar depression: a meta-analysis.* Journal of behavior therapy and experimental psychiatry, 1997. **28**(2): p. 139-147.
- 807. Fanner, D. and C. Urquhart, *Bibliotherapy for mental health service users Part 1: a systematic review.* Health Information & Libraries Journal, 2008. **25**(4): p. 237-252.
- 808. Marrs, R.W., *A meta-analysis of bibliotherapy studies*. American journal of community psychology, 1995. **23**(6): p. 843-870.
- 809. A-tjak, J.G., et al., *A meta-analysis of the efficacy of acceptance and commitment therapy for clinically relevant mental and physical health problems.* Psychotherapy and Psychosomatics, 2015. **84**(1): p. 30-36.
- 810. Twohig, M.P. and M.E. Levin, Acceptance and Commitment Therapy as a Treatment for Anxiety and Depression: A Review. Psychiatr Clin North Am, 2017. **40**(4): p. 751-770.
- 811. Carlbring, P., et al., Internet-based behavioral activation and acceptance-based treatment for depression: a randomized controlled trial. Journal of Affective Disorders, 2013. **148**(2-3): p. 331-337.
- 812. Kohtala, A., et al., *A four-session acceptance and commitment therapy based intervention for depressive symptoms delivered by masters degree level psychology students: A preliminary study.* Behavioural and cognitive psychotherapy, 2015. **43**(3): p. 360-373.
- Folke, F., T. Parling, and L. Melin, Acceptance and commitment therapy for depression: A preliminary randomized clinical trial for unemployed on long-term sick leave. Cognitive and Behavioral Practice, 2012. 19(4): p. 583-594.
- 814. Lang, A.J., et al., *Randomized controlled trial of acceptance and commitment therapy for distress and impairment in OEF/OIF/OND veterans*. Psychol Trauma, 2017. **9**(Suppl 1): p. 74-84.
- 815. Lappalainen, P., et al., *Web-based acceptance and commitment therapy for depressive symptoms with minimal support: a randomized controlled trial.* Behavior modification, 2015. **39**(6): p. 805-834.
- 816. Bohlmeijer, E.T., et al., *Efficacy of an early intervention based on acceptance and commitment therapy for adults with depressive symptomatology: Evaluation in a randomized controlled trial.* Behaviour research and therapy, 2011. **49**(1): p. 62-67.
- 817. Fledderus, M., et al., Acceptance and commitment therapy as guided self-help for psychological distress and positive mental health: a randomized controlled trial. Psychological medicine, 2012. **42**(3): p. 485-495.
- 818. Dindo, L., et al., *One-day behavioral treatment for patients with comorbid depression and migraine: a pilot study.* Behaviour research and therapy, 2012. **50**(9): p. 537-543.
- 819. Pots, W.T., et al., Acceptance and commitment therapy as a web-based intervention for depressive symptoms: randomised controlled trial. The British Journal of Psychiatry, 2016. **208**(1): p. 69-77.
- 820. Souza, L.H., et al., Interpersonal psychotherapy as add-on for treatment-resistant depression: A pragmatic randomized controlled trial. J Affect Disord, 2016. **193**: p. 373-80.

- 821. Schramm, E., et al., *An intensive treatment program of interpersonal psychotherapy plus pharmacotherapy for depressed inpatients: acute and long-term results.* American Journal of Psychiatry, 2007. **164**(5): p. 768-777.
- 822. Schramm, E., et al., Cognitive behavioral analysis system of psychotherapy versus interpersonal psychotherapy for early-onset chronic depression: a randomized pilot study. Journal of Affective Disorders, 2011. **129**(1): p. 109-116.
- 823. Zobel, I., et al., *Long-term effect of combined interpersonal psychotherapy and pharmacotherapy in a randomized trial of depressed patients.* Acta Psychiatrica Scandinavica, 2011. **123**(4): p. 276-282.
- 824. Reynolds, C.F., 3rd, et al., Nortriptyline and interpersonal psychotherapy as maintenance therapies for recurrent major depression: a randomized controlled trial in patients older than 59 years. Jama, 1999. **281**(1): p. 39-45.
- 825. Reynolds, C.F., 3rd, et al., *Treating depression to remission in older adults: a controlled evaluation of combined escitalopram with interpersonal psychotherapy versus escitalopram with depression care management.* Int J Geriatr Psychiatry, 2010. **25**(11): p. 1134-41.
- 826. van Schaik, A., et al., *Interpersonal Psychotherapy for Elderly Patients in Primary Care*. The American Journal of Geriatric Psychiatry, 2006. **14**(9): p. 777-786.
- 827. Toth, S.L., et al., *The efficacy of interpersonal psychotherapy for depression among economically disadvantaged mothers.* Dev Psychopathol, 2013. **25**(4 Pt 1): p. 1065-78.
- 828. Schulberg, H.C., et al., *Treating major depression in primary care practice*. Arch Gen Psychiatry, 1998. **55**(1121): p. 7.
- 829. Schulberg, H.C., et al., *Treating late-life depression with interpersonal psychotherapy in the primary care sector.* Int J Geriatr Psychiatry, 2007. **22**(2): p. 106-14.
- 830. Brown, C., et al., *Treatment outcomes for primary care patients with major depression and lifetime anxiety disorders*. The American journal of psychiatry, 1996. **153**(10): p. 1293.
- 831. Miller, L. and M. Weissman, Interpersonal psychotherapy delivered over the telephone to recurrent depressives. A pilot study. Depress Anxiety, 2002. **16**(3): p. 114-7.
- 832. Rucci, P., et al., *Treatment-emergent suicidal ideation during 4 months of acute management of unipolar major depression with SSRI pharmacotherapy or interpersonal psychotherapy in a randomized clinical trial.* Depress Anxiety, 2011. **28**(4): p. 303-9.
- 833. de Mello, M.F., L.M. Myczcowisk, and P.R. Menezes, *A randomized controlled trial comparing moclobemide and moclobemide plus interpersonal psychotherapy in the treatment of dysthymic disorder*. The Journal of psychotherapy practice and research, 2001. **10**(2): p. 117.
- 834. DiMascio, A., et al., *Differential symptom reduction by drugs and psychotherapy in acute depression*. Archives of General Psychiatry, 1979. **36**(13): p. 1450-1456.
- 835. Cuijpers, P., et al., *Interpersonal psychotherapy for depression: a meta-analysis*. American Journal of Psychiatry, 2011. **168**(6): p. 581-592.
- 836. Cuijpers, P., et al., Interpersonal psychotherapy for mental health problems: A comprehensive metaanalysis. American Journal of Psychiatry, 2016. **173**(7): p. 680-687.

- 837. de Mello, M.F., et al., *A systematic review of research findings on the efficacy of interpersonal therapy for depressive disorders*. European archives of psychiatry and clinical neuroscience, 2005. **255**(2): p. 75-82.
- 838. Jakobsen, J.C., et al., *The effect of interpersonal psychotherapy and other psychodynamic therapies versus 'treatment as usual'in patients with major depressive disorder*. PLoS One, 2011. **6**(4): p. e19044.
- 839. Jakobsen, J.C., et al., *Effects of cognitive therapy versus interpersonal psychotherapy in patients with major depressive disorder: a systematic review of randomized clinical trials with meta-analyses and trial sequential analyses.* Psychological medicine, 2012. **42**(7): p. 1343-1357.
- 840. Koehn, C.V. and J.R. Cutcliffe, *Hope and interpersonal psychiatric/mental health nursing: a systematic review of the literature–part one.* Journal of Psychiatric and Mental Health Nursing, 2007. **14**(2): p. 134-140.
- 841. Miller, M.D., Using interpersonal therapy (IPT) with older adults today and tomorrow: a review of the literature and new developments. Current psychiatry reports, 2008. **10**(1): p. 16-22.
- 842. Van Hees, M.L., et al., *The effectiveness of individual interpersonal psychotherapy as a treatment for major depressive disorder in adult outpatients: a systematic review.* BMC psychiatry, 2013. **13**(1): p. 22.
- 843. Post, E.P., M.D. Miller, and H.C. Schulberg, *Using interpersonal psychotherapy (IPT) to treat depression in older primary care patients.* Geriatrics, 2008. **63**(3): p. 18-28.
- Zhou, S.-G., et al., Effect of cognitive behavioral therapy versus interpersonal psychotherapy in patients with major depressive disorder: a meta-analysis of randomized controlled trials. Chinese medical journal, 2017.
   130(23): p. 2844.
- 845. Markowitz, J.C., *Interpersonal psychotherapy for chronic depression*. Journal of clinical psychology, 2003. **59**(8): p. 847-858.
- 846. Knekt, P. and O. Lindfors, A randomized trial of the effect of four forms of psychotherapy on depressive and anxiety disorders. Design, methods, and results on the effectiveness of short-term psychodynamic psychotherapy and solution-focused therapy during a one-year follow-up. Studies in Social Security and Health, 2004: **77**.
- 847. Lindfors, O., et al., Social support as a predictor of the outcome of depressive and anxiety disorder in shortterm and long-term psychotherapy. Psychiatry research, 2014. **216**(1): p. 44-51.
- 848. Knekt, P., et al., *The outcome of short-and long-term psychotherapy 10 years after start of treatment*. Psychological medicine, 2016. **46**(6): p. 1175-1188.
- 849. Schatzberg, A.F., et al., *Chronic depression: medication (nefazodone) or psychotherapy (CBASP) is effective when the other is not.* Archives of General Psychiatry, 2005. **62**(5): p. 513-520.
- 850. Bastos, A.G., L.S.P. Guimaraes, and C.M. Trentini, *The efficacy of long-term psychodynamic psychotherapy, fluoxetine and their combination in the outpatient treatment of depression*. Psychotherapy Research, 2015. **25**(5): p. 612-624.
- 851. Guthrie, E., et al., *Cost-effectiveness of brief psychodynamic-interpersonal therapy in high utilizers of psychiatric services.* Archives of General Psychiatry, 1999. **56**(6): p. 519-526.
- 852. De Jonghe, F., et al., *Combining psychotherapy and antidepressants in the treatment of depression*. Journal of affective disorders, 2001. **64**(2): p. 217-229.

- 853. De Jonghe, F., et al., *Psychotherapy alone and combined with pharmacotherapy in the treatment of depression*. The British Journal of Psychiatry, 2004. **185**(1): p. 37-45.
- 854. Dekker, J., et al., *Dose–effect relations in time-limited combined psycho-pharmacological treatment for depression*. Psychological medicine, 2005. **35**(1): p. 47-58.
- 855. Bressi, C., et al., *Short-term psychodynamic psychotherapy versus treatment as usual for depressive and anxiety disorders: a randomized clinical trial of efficacy.* The Journal of nervous and mental disease, 2010. **198**(9): p. 647-652.
- 856. Rosso, G., B. Martini, and G. Maina, *Brief dynamic therapy and depression severity: A single-blind, randomized study.* Journal of affective disorders, 2013. **147**(1): p. 101-106.
- 857. de Roten, Y., et al., *Efficacy of an adjunctive brief psychodynamic psychotherapy to usual inpatient treatment of depression: Results of a randomized controlled trial.* Journal of affective disorders, 2017. **209**: p. 105-113.
- 858. Sicras-Mainar, A., et al., *Comparison of escitalopram vs. citalopram and venlafaxine in the treatment of major depression in Spain: clinical and economic consequences.* Current medical research and opinion, 2010. **26**(12): p. 2757-2764.
- Zilcha-Mano, S., et al., Changes in well-being and quality of life in a randomized trial comparing dynamic psychotherapy and pharmacotherapy for major depressive disorder. Journal of affective disorders, 2014.
   152: p. 538-542.
- 860. Maina, G., G. Rosso, and F. Bogetto, *Brief dynamic therapy combined with pharmacotherapy in the treatment of major depressive disorder: long-term results.* Journal of affective disorders, 2009. **114**(1): p. 200-207.
- 861. Johansson, R., et al., *Psychodynamic guided self-help for adult depression through the internet: a randomised controlled trial.* PloS one, 2012. **7**(5): p. e38021.
- 862. Burnand, Y., et al., *Psychodynamic psychotherapy and clomipramine in the treatment of major depression.* Psychiatric Services, 2002. **53**(5): p. 585-590.
- 863. Maina, G., et al., *Combined brief dynamic therapy and pharmacotherapy in the treatment of major depressive disorder: a pilot study.* Psychotherapy and psychosomatics, 2007. **76**(5): p. 298-305.
- 864. Salminen, J.K., et al., *Short-term psychodynamic psychotherapy and fluoxetine in major depressive disorder: a randomized comparative study*. Psychotherapy and psychosomatics, 2008. **77**(6): p. 351-357.
- 865. Thompson, L.W., D. Gallagher, and J.S. Breckenridge, *Comparative effectiveness of psychotherapies for depressed elders*. Journal of Consulting and Clinical Psychology, 1987. **55**(3): p. 385.
- 866. Gallagher-Thompson, D., P. Hanley-Peterson, and L.W. Thompson, *Maintenance of gains versus relapse following brief psychotherapy for depression*. Journal of Consulting and Clinical Psychology, 1990. 58(3): p. 371.
- 867. Dekker, J., et al., What is the best sequential treatment strategy in the treatment of depression? Adding pharmacotherapy to psychotherapy or vice versa? Psychotherapy and psychosomatics, 2013. **82**(2): p. 89-98.

- 868. Barkham, M., et al., *Outcomes of time-limited psychotherapy in applied settings: replicating the Second Sheffield Psychotherapy Project.* Journal of Consulting and Clinical Psychology, 1996. **64**(5): p. 1079.
- 869. Høglend, P., et al., *Analysis of the patient-therapist relationship in dynamic psychotherapy: An experimental study of transference interpretations.* American Journal of Psychiatry, 2006. **163**(10): p. 1739-1746.
- 870. Høglend, P., et al., *Transference interpretations in dynamic psychotherapy: do they really yield sustained effects?* American Journal of Psychiatry, 2008. **165**(6): p. 763-771.
- 871. Ulberg, R., A. Marble, and P. Høglend, *Do gender and level of relational functioning influence the long-term treatment response in dynamic psychotherapy?* Nordic journal of psychiatry, 2009. **63**(5): p. 412-419.
- 872. Ahola, P., et al., *Effects of scheduled waiting for psychotherapy in patients with major depression*. The Journal of nervous and mental disease, 2017. **205**(8): p. 611-617.
- 873. Driessen, E., et al., *The efficacy of short-term psychodynamic psychotherapy for depression: a meta-analysis.* Clinical psychology review, 2010. **30**(1): p. 25-36.
- 874. de Maat, S., et al., Short Psychodynamic Supportive Psychotherapy, antidepressants, and their combination in the treatment of major depression: a mega-analysis based on three Randomized Clinical Trials. Depression and Anxiety, 2008. **25**(7): p. 565-574.
- 875. Kivlighan, D.M., 3rd, et al., *The enduring effects of psychodynamic treatments vis-a-vis alternative treatments: A multilevel longitudinal meta-analysis.* Clin Psychol Rev, 2015. **40**: p. 1-14.
- 876. Lewis, A.J., M. Dennerstein, and P.M. Gibbs, *Short-term psychodynamic psychotherapy: review of recent process and outcome studies.* Australian & New Zealand Journal of Psychiatry, 2008. **42**(6): p. 445-455.
- 877. Lilliengren, P., et al., *Efficacy of experiential dynamic therapy for psychiatric conditions: A meta-analysis of randomized controlled trials.* Psychotherapy, 2016. **53**(1): p. 90.
- 878. Sandoval, L.R., et al., *Randomized controlled trial of a computerized interactive media-based problem solving treatment for depression.* Behavior therapy, 2017. **48**(3): p. 413-425.
- 879. Kleiboer, A., et al., A randomized controlled trial on the role of support in Internet-based problem solving therapy for depression and anxiety. Behaviour research and therapy, 2015. **72**: p. 63-71.
- 880. Ebert, D.D., et al., *Efficacy of an internet-based problem-solving training for teachers: results of a randomized controlled trial.* Scandinavian journal of work, environment & health, 2014: p. 582-596.
- 881. Bell, A.C. and T.J. D'Zurilla, *Problem-solving therapy for depression: a meta-analysis*. Clinical psychology review, 2009. **29**(4): p. 348-353.
- 882. González, F.L.V., et al., A brief problem-solving indicated-prevention intervention for prevention of depression in nonprofessional caregivers. Psicothema, 2013. **25**(1): p. 87-92.
- 883. van Straten, A., P. Cuijpers, and N. Smits, *Effectiveness of a web-based self-help intervention for symptoms of depression, anxiety, and stress: randomized controlled trial.* J Med Internet Res, 2008. **10**(1): p. e7.
- 884. Mynors-Wallis, L.M., et al., Randomised controlled trial of problem solving treatment, antidepressant medication, and combined treatment for major depression in primary care. Bmj, 2000. **320**(7226): p. 26-30.

- 885. Geraedts, A.S., et al., *Long-term results of a web-based guided self-help intervention for employees with depressive symptoms: randomized controlled trial.* Journal of medical Internet research, 2014. **16**(7).
- 886. Geraedts, A.S., et al., *Short-term effects of a web-based guided self-help intervention for employees with depressive symptoms: randomized controlled trial.* Journal of medical Internet research, 2014. **16**(5).
- 887. Mynors-Wallis, L., et al., *Randomised controlled trial comparing problem solving treatment with amitriptyline and placebo for major depression in primary care*. Bmj, 1995. **310**(6977): p. 441-445.
- 888. Kenter, R.M.F., et al., *Effectiveness of a web-based guided self-help intervention for outpatients with a depressive disorder: short-term results from a randomized controlled trial.* Journal of medical Internet research, 2016. **18**(3).
- 889. Mynors-Wallis, L., *Does problem-solving treatment work through resolving problems*? Psychol Med, 2002. **32**(7): p. 1315-9.
- 890. Arean, P.A., et al., *Comparative effectiveness of social problem-solving therapy and reminiscence therapy as treatments for depression in older adults*. J Consult Clin Psychol, 1993. **61**(6): p. 1003-10.
- 891. Dowrick, C., et al., Problem solving treatment and group psychoeducation for depression: multicentre randomised controlled trial. Bmj, 2000. **321**(7274): p. 1450.
- 892. Kirkham, J., D. Seitz, and N.G. Choi, *Meta-analysis of problem solving therapy for the treatment of depression in older adults.* The American Journal of Geriatric Psychiatry, 2015. **23**(3): p. S129-S130.
- 893. Malouff, J.M., E.B. Thorsteinsson, and N.S. Schutte, *The efficacy of problem solving therapy in reducing mental and physical health problems: a meta-analysis.* Clin Psychol Rev, 2007. **27**(1): p. 46-57.
- 894. Gellis, Z.D. and B. Kenaley, *Problem-solving therapy for depression in adults: a systematic review.* Research on Social Work Practice, 2008. **18**(2): p. 117-131.
- 895. Rubin, A. and M. Yu, *Within-group effect-size benchmarks for problem-solving therapy for depression in adults*. Research on Social Work Practice, 2017. **27**(5): p. 552-560.
- 896. Pfeiffer, P.N., et al., *Efficacy of peer support interventions for depression: a meta-analysis.* General hospital psychiatry, 2011. **33**(1): p. 29-36.
- 897. Lloyd-Evans, B., et al., A systematic review and meta-analysis of randomised controlled trials of peer support for people with severe mental illness. BMC psychiatry, 2014. **14**(1): p. 39.
- 898. Cook, J.A., et al., *Results of a randomized controlled trial of mental illness self-management using Wellness Recovery Action Planning.* Schizophrenia bulletin, 2011. **38**(4): p. 881-891.
- 899. Fuhr, D.C., et al., *Effectiveness of peer-delivered interventions for severe mental illness and depression on clinical and psychosocial outcomes: a systematic review and meta-analysis.* Social psychiatry and psychiatric epidemiology, 2014. **49**(11): p. 1691-1702.
- 900. Jonikas, J.A., et al., Improving propensity for patient self-advocacy through wellness recovery action planning: results of a randomized controlled trial. Community Mental Health Journal, 2013. **49**(3): p. 260-269.
- 901. Bryan, A.E. and H. Arkowitz, *Meta-analysis of the effects of peer-administered psychosocial interventions on symptoms of depression*. American journal of community psychology, 2015. **55**(3-4): p. 455-471.

- 902. Valenstein, M., et al., Augmenting ongoing depression care with a mutual peer support intervention versus self-help materials alone: A randomized trial. Psychiatric Services, 2015. **67**(2): p. 236-239.
- 903. Brown, G.K., et al., *Cognitive therapy for the prevention of suicide attempts: a randomized controlled trial.* JAMA, 2005. **294**(5): p. 563-570.
- 904. Julie Pullen, D., A Quality Improvement Project with the Aim of Improving Suicide Prevention in Long-Term *Care.* Annals of Long-Term Care, 2016.
- 905. Moutier, C., et al., *The suicide prevention and depression awareness program at the University of California, San Diego School of Medicine*. Academic medicine, 2012. **87**(3): p. 320-326.
- 906. Liang, C.S., et al., Superior anti-suicidal effects of electroconvulsive therapy in unipolar disorder and bipolar depression. Bipolar disorders, 2017.
- 907. Brådvik, L. and M. Berglund, *Treatment and suicide in severe depression: a case-control study of antidepressant therapy at last contact before suicide.* The journal of ECT, 2000. **16**(4): p. 399-408.
- 908. Rombold, F., et al., Adjunctive lithium treatment in the prevention of suicidal behavior in patients with depression and comorbid personality disorders. International journal of psychiatry in clinical practice, 2014.
   18(4): p. 300-303.
- 909. Lauterbach, E., et al., Adjunctive lithium treatment in the prevention of suicidal behaviour in depressive disorders: a randomised, placebo-controlled, 1-year trial. Acta Psychiatrica Scandinavica, 2008. **118**(6): p. 469-479.
- 910. Barraclough, B., *Suicide prevention, recurrent affective disorder and lithium.* The British Journal of Psychiatry, 1972. **121**(563): p. 391-392.
- 911. Sahraian, A., A. Ghanizadeh, and F. Kazemeini, *Vitamin C as an adjuvant for treating major depressive disorder and suicidal behavior, a randomized placebo-controlled clinical trial.* Trials, 2015. **16**(1): p. 94.
- 912. Gysin-Maillart, A., et al., A novel brief therapy for patients who attempt suicide: A 24-months follow-up randomized controlled study of the attempted suicide short intervention program (ASSIP). PLoS medicine, 2016. **13**(3): p. e1001968.
- 913. Celano, C., et al., *Psychological interventions to reduce suicidality in high-risk patients with major depression: a randomized controlled trial.* Psychological medicine, 2017. **47**(5): p. 810-821.
- 914. Bruce, M.L., et al., *Clinical effectiveness of integrating depression care management into medicare home health: the Depression CAREPATH Randomized trial.* JAMA internal medicine, 2015. **175**(1): p. 55-64.
- 915. Lohman, M.C., et al., *Reducing suicidal ideation in home health care: results from the CAREPATH depression care management trial.* International journal of geriatric psychiatry, 2016. **31**(7): p. 708-715.
- 916. Bruce, M.L., et al., *Reducing suicidal ideation and depressive symptoms in depressed older primary care patients: a randomized controlled trial.* Jama, 2004. **291**(9): p. 1081-1091.
- 917. Currier, G.W., S.G. Fisher, and E.D. Caine, *Mobile crisis team intervention to enhance linkage of discharged suicidal emergency department patients to outpatient psychiatric services: a randomized controlled trial.* Academic emergency medicine, 2010. **17**(1): p. 36-43.

- 918. Alexopoulos, G.S., et al., *Reducing suicidal ideation and depression in older primary care patients: 24-month outcomes of the PROSPECT study*. American Journal of Psychiatry, 2009. **166**(8): p. 882-890.
- 919. Gallo, J.J., et al., *Multimorbidity, depression, and mortality in primary care: randomized clinical trial of an evidence-based depression care management program on mortality risk.* Journal of general internal medicine, 2016. **31**(4): p. 380-386.
- 920. D'Silva, S., et al., *Mind-body medicine therapies for a range of depression severity: a systematic review.* Psychosomatics, 2012. **53**(5): p. 407-423.
- 921. National Center for Complementary and Integrative Health. *Mind and Body Practices*. 2017; Available from: https://nccih.nih.gov/health/mindbody.
- 922. Strauss, C., et al., *Mindfulness-based interventions for people diagnosed with a current episode of an anxiety or depressive disorder: a meta-analysis of randomised controlled trials.* PLoS One, 2014. **9**(4): p. e96110.
- 923. Lo, H.H., et al., *The Chinese medicine construct "stagnation" in mind–body connection mediates the effects of mindfulness training on depression and anxiety.* Complementary therapies in medicine, 2013. **21**(4): p. 348-357.
- 924. Watkins, E., et al., *Guided self-help concreteness training as an intervention for major depression in primary care: A phase II randomized controlled trial.* Psychological medicine, 2012. **42**(7): p. 1359-1371.
- 925. Sreevani, R., et al., *Effectiveness of integrated body–mind–spirit group intervention on the well-being of Indian patients with depression: a pilot study.* Journal of Nursing Research, 2013. **21**(3): p. 179-186.
- 926. Chan, A.S., et al., *A Chinese Chan-based mind-body intervention improves sleep on patients with depression: a randomized controlled trial.* The Scientific World Journal, 2012. **2012**.
- 927. Chan, C.H., et al., *Effects of the integrative mind-body intervention on depression, sleep disturbances and plasma IL-6.* Psychotherapy and psychosomatics, 2017. **86**(1): p. 54-56.
- 928. Rentala, S., et al., *Effectiveness of body–mind–spirit intervention on well-being, functional impairment and quality of life among depressive patients–a randomized controlled trial.* Journal of advanced nursing, 2015. **71**(9): p. 2153-2163.
- 929. Piet, J. and E. Hougaard, *The effect of mindfulness-based cognitive therapy for prevention of relapse in recurrent major depressive disorder: a systematic review and meta-analysis.* Clinical psychology review, 2011. **31**(6): p. 1032-1040.
- 930. Driessen, E., et al., *Does pretreatment severity moderate the efficacy of psychological treatment of adult outpatient depression? A meta-analysis.* Journal of consulting and clinical psychology, 2010. **78**(5): p. 668.
- 931. Williams, J.M.G., et al., *Mindfulness-based cognitive therapy for preventing relapse in recurrent depression: a randomized dismantling trial.* Journal of consulting and clinical psychology, 2014. **82**(2): p. 275.
- 932. Segal, Z.V. and K.M. Walsh, *Mindfulness Based Cognitive Therapy for Residual Depressive Symptoms and Relapse Prophylaxis*. Current opinion in psychiatry, 2016. **29**(1): p. 7.
- 933. Meadows, G. and F. Shawyer, *Mindfulness-based cognitive therapy delays depressive relapse across demographic subgroups*. Evidence-based mental health, 2017. **20**(1): p. e5.

- 934. Spinhoven, P., et al., Improvement of mindfulness skills during Mindfulness-Based Cognitive Therapy predicts long-term reductions of neuroticism in persons with recurrent depression in remission. Journal of affective disorders, 2017. **213**: p. 112-117.
- 935. Brennan, K., et al., *Memory specificity and mindfulness jointly moderate the effect of reflective pondering* on depressive symptoms in individuals with a history of recurrent depression. Journal of abnormal psychology, 2015. **124**(2): p. 246.
- 936. Manicavasgar, V., G. Parker, and T. Perich, *Mindfulness-based cognitive therapy vs cognitive behaviour therapy as a treatment for non-melancholic depression.* Journal of affective disorders, 2011. **130**(1): p. 138-144.
- 937. Jansen, P., et al., *Effects of karate training versus mindfulness training on emotional well-being and cognitive performance in later life.* Research on aging, 2017. **39**(10): p. 1118-1144.
- 938. Kuyken, W., et al., *Effectiveness and cost-effectiveness of mindfulness-based cognitive therapy compared with maintenance antidepressant treatment in the prevention of depressive relapse or recurrence (PREVENT): a randomised controlled trial.* The Lancet, 2015. **386**(9988): p. 63-73.
- 939. Meadows, G.N., et al., *Mindfulness-based cognitive therapy for recurrent depression: A translational research study with 2-year follow-up.* Australian & New Zealand Journal of Psychiatry, 2014. **48**(8): p. 743-755.
- 940. Kearns, N.P., et al., *Does rumination mediate the relationship between mindfulness and depressive relapse?* Psychology and Psychotherapy: Theory, Research and Practice, 2016. **89**(1): p. 33-49.
- 941. Pots, W.T., et al., *The efficacy of mindfulness-based cognitive therapy as a public mental health intervention for adults with mild to moderate depressive symptomatology: A randomized controlled trial.* PloS one, 2014. **9**(10): p. e109789.
- 942. Michalak, J., et al., A randomized controlled trial on the efficacy of mindfulness-based cognitive therapy and a group version of cognitive behavioral analysis system of psychotherapy for chronically depressed patients. Journal of consulting and clinical psychology, 2015. **83**(5): p. 951.
- 943. Shallcross, A.J., et al., *Relapse prevention in major depressive disorder: Mindfulness-based cognitive therapy versus an active control condition.* Journal of consulting and clinical psychology, 2015. **83**(5): p. 964.
- 944. Eisendrath, S.J., et al., *A randomized controlled trial of mindfulness-based cognitive therapy for treatmentresistant depression*. Psychotherapy and psychosomatics, 2016. **85**(2): p. 99-110.
- 945. Ma, S.H. and J.D. Teasdale, *Mindfulness-based cognitive therapy for depression: replication and exploration of differential relapse prevention effects.* Journal of consulting and clinical psychology, 2004. **72**(1): p. 31.
- 946. Teasdale, J.D., et al., *Prevention of relapse/recurrence in major depression by mindfulness-based cognitive therapy*. Journal of consulting and clinical psychology, 2000. **68**(4): p. 615.
- 947. Forkmann, T., et al., *Effects of mindfulness-based cognitive therapy on self-reported suicidal ideation: results from a randomised controlled trial in patients with residual depressive symptoms.* Comprehensive psychiatry, 2014. **55**(8): p. 1883-1890.
- 948. Teismann, T., et al., A randomized controlled trial on the effectiveness of a rumination-focused group treatment for residual depression. Psychotherapy Research, 2014. **24**(1): p. 80-90.

- 949. Huijbers, M.J., et al., Adding mindfulness-based cognitive therapy to maintenance antidepressant medication for prevention of relapse/recurrence in major depressive disorder: randomised controlled trial. Journal of affective disorders, 2015. **187**: p. 54-61.
- 950. Huijbers, M.J., et al., *Discontinuation of antidepressant medication after mindfulness-based cognitive therapy for recurrent depression: randomised controlled non-inferiority trial.* The British Journal of Psychiatry, 2016: p. bjp. bp. 115.168971.
- 951. Huijbers, M.J., et al., Patients with a preference for medication do equally well in mindfulness-based cognitive therapy for recurrent depression as those preferring mindfulness. Journal of affective disorders, 2016. **195**: p. 32-39.
- 952. Geschwind, N., et al., *Efficacy of mindfulness-based cognitive therapy in relation to prior history of depression: randomised controlled trial.* The British Journal of Psychiatry, 2012. **201**(4): p. 320-325.
- 953. Godfrin, K.A. and C. Van Heeringen, *The effects of mindfulness-based cognitive therapy on recurrence of depressive episodes, mental health and quality of life: A randomized controlled study.* Behaviour research and therapy, 2010. **48**(8): p. 738-746.
- 954. Ly, K.H., et al., *Behavioural activation versus mindfulness-based guided self-help treatment administered through a smartphone application: a randomised controlled trial.* BMJ open, 2014. **4**(1): p. e003440.
- 955. Barnhofer, T., et al., *Mindfulness-based cognitive therapy (MBCT) reduces the association between depressive symptoms and suicidal cognitions in patients with a history of suicidal depression.* Journal of consulting and clinical psychology, 2015. **83**(6): p. 1013.
- 956. Gallegos, A.M., et al., *Emotional benefits of mindfulness-based stress reduction in older adults: the moderating roles of age and depressive symptom severity.* Aging & mental health, 2013. **17**(7): p. 823-829.
- 957. Sundquist, J., et al., *Mindfulness group therapy in primary care patients with depression, anxiety and stress and adjustment disorders: randomised controlled trial.* The British Journal of Psychiatry, 2015. **206**(2): p. 128-135.
- 958. Manicavasagar, V., T. Perich, and G. Parker, *Cognitive predictors of change in cognitive behaviour therapy and mindfulness-based cognitive therapy for depression*. Behavioural and Cognitive Psychotherapy, 2012.
   40(2): p. 227-232.
- 959. Franca, R.D. and B. Milbourn, *A meta-analysis of Mindfulness Based Interventions (MBI s) show that MBI s are effective in reducing acute symptoms of depression but not anxiety.* Australian occupational therapy journal, 2015. **62**(2): p. 147-148.
- 960. Khoury, B., et al., *Mindfulness-based therapy: a comprehensive meta-analysis.* Clinical psychology review, 2013. **33**(6): p. 763-771.
- 961. Khusid, M.A. and M. Vythilingam, *The emerging role of mindfulness meditation as effective selfmanagement strategy, part 1: clinical implications for depression, post-traumatic stress disorder, and anxiety.* Military medicine, 2016. **181**(9): p. 961-968.
- 962. Hazlett-Stevens, H., *Mindfulness-based stress reduction for comorbid anxiety and depression: case report and clinical considerations.* The Journal of nervous and mental disease, 2012. **200**(11): p. 999-1003.

- 963. van der Velden, A.M., et al., *A systematic review of mechanisms of change in mindfulness-based cognitive therapy in the treatment of recurrent major depressive disorder*. Clinical psychology review, 2015. **37**: p. 26-39.
- 964. Lenz, A.S., J. Hall, and L. Bailey Smith, *Meta-analysis of group mindfulness-based cognitive therapy for decreasing symptoms of acute depression*. The Journal for Specialists in Group Work, 2016. **41**(1): p. 44-70.
- 965. Polusny, M.A., et al., *Mindfulness-based stress reduction for posttraumatic stress disorder among veterans: a randomized clinical trial.* Jama, 2015. **314**(5): p. 456-465.
- 966. Nakamura, Y., et al., Two sessions of sleep-focused mind-body bridging improve self-reported symptoms of sleep and PTSD in veterans: A pilot randomized controlled trial. Journal of psychosomatic research, 2011.
   70(4): p. 335-345.
- 967. Wang, X., et al., *Creative arts program as an intervention for PTSD: a randomized clinical trial with motor vehicle accident survivors*. International journal of clinical and experimental medicine, 2015. **8**(8): p. 13585.
- 968. Badamgarav, E., et al., *Effectiveness of disease management programs in depression: a systematic review.* American Journal of Psychiatry, 2003. **160**(12): p. 2080-2090.
- 969. Neumeyer-Gromen, A., et al., *Disease management programs for depression: a systematic review and meta-analysis of randomized controlled trials*. Medical care, 2004. **42**(12): p. 1211-1221.
- 970. Unützer, J. and M. Park, *Strategies to improve the management of depression in primary care.* Primary Care: Clinics in Office Practice, 2012. **39**(2): p. 415-431.
- 971. Unützer, J., et al., Collaborative care management of late-life depression in the primary care setting: a randomized controlled trial. Jama, 2002. **288**(22): p. 2836-2845.
- 972. Smit, A., et al., Short-term effects of enhanced treatment for depression in primary care: results from a randomized controlled trial. Psychological Medicine, 2006. **36**(1): p. 15-26.
- 973. Kroenke, K., et al., *Optimized antidepressant therapy and pain self-management in primary care patients with depression and musculoskeletal pain: a randomized controlled trial.* Jama, 2009. **301**(20): p. 2099-2110.
- 974. Hansen, H.V., et al., *The effects of centralised and specialised intervention in the early course of severe unipolar depressive disorder: a randomised clinical trial.* PloS one, 2012. **7**(3): p. e32950.
- 975. Aragonès, E., et al., *Effectiveness of a multi-component programme for managing depression in primary care: a cluster randomized trial. The INDI project.* Journal of affective disorders, 2012. **142**(1): p. 297-305.
- 976. Simon, G.E., et al., *Telephone psychotherapy and telephone care management for primary care patients starting antidepressant treatment: a randomized controlled trial.* Jama, 2004. **292**(8): p. 935-42.
- 977. Ludman, E.J., et al., *A pilot study of telephone care management and structured disease self-management groups for chronic depression*. Psychiatric Services, 2007. **58**(8): p. 1065-1072.
- 978. Murray, G., et al., *Relief of Chronic or Resistant Depression (Re-ChORD): A pragmatic, randomized, opentreatment trial of an integrative program intervention for chronic depression.* Journal of affective disorders, 2010. **123**(1): p. 243-248.
- 979. Damush, T., et al., *Pain self-management training increases self-efficacy, self-management behaviours and pain and depression outcomes.* European Journal of Pain, 2016. **20**(7): p. 1070-1078.

- 980. Bartels, S.J., et al., Long-term outcomes of a randomized trial of integrated skills training and preventive healthcare for older adults with serious mental illness. The American Journal of Geriatric Psychiatry, 2014.
   22(11): p. 1251-1261.
- 981. Berger, T., et al., *Internet-based treatment of depression: a randomized controlled trial comparing guided with unguided self-help.* Cognitive behaviour therapy, 2011. **40**(4): p. 251-266.
- 982. Katon, W., et al., *A multifaceted intervention to improve treatment of depression in primary care*. Archives of general psychiatry, 1996. **53**(10): p. 924-932.
- 983. Lin, E.H., et al., *Can enhanced acute-phase treatment of depression improve long-term outcomes? A report of randomized trials in primary care.* American Journal of Psychiatry, 1999. **156**(4): p. 643-645.
- 984. Perini, S., N. Titov, and G. Andrews, *Clinician-assisted Internet-based treatment is effective for depression: randomized controlled trial.* Australian & New Zealand Journal of Psychiatry, 2009. **43**(6): p. 571-578.
- 985. Simon, G.E., et al., *Randomised trial of monitoring, feedback, and management of care by telephone to improve treatment of depression in primary care.* Bmj, 2000. **320**(7234): p. 550-554.
- 986. Wang, P.S., et al., *Telephone screening, outreach, and care management for depressed workers and impact on clinical and work productivity outcomes: a randomized controlled trial.* Jama, 2007. **298**(12): p. 1401-1411.
- 987. Simon, G., E. Ludman, and S. Tutty, *Telephone Psychotherapy and Telephone Care Management for Primary Care Patients Starting Antidepressant Treatment.* Year Book of Psychiatry & Applied Mental Health, 2006. 2006: p. 125-126.
- 988. Katon, W., et al., *A randomized trial of relapse prevention of depression in primary care.* Archives of general psychiatry, 2001. **58**(3): p. 241-247.
- 989. Wells, K., et al., *Quality improvement for depression in primary care: do patients with subthreshold depression benefit in the long run?* American Journal of Psychiatry, 2005. **162**(6): p. 1149-1157.
- 990. Simon, G.E., et al., *Randomized trial of depression follow-up care by online messaging*. Journal of general internal medicine, 2011. **26**(7): p. 698-704.
- 991. Dwight-Johnson, M., et al., *Can quality improvement programs for depression in primary care address patient preferences for treatment?* Medical care, 2001. **39**(9): p. 934-944.
- 992. Rost, K., et al., *Improving depression outcomes in community primary care practice*. Journal of General Internal Medicine, 2001. **16**(3): p. 143-149.
- 993. Berghöfer, A., et al., *Efficacy of a systematic depression management program in high utilizers of primary care: a randomized trial.* BMC health services research, 2012. **12**(1): p. 298.
- 994. Hunkeler, E.M., et al., *A web-delivered care management and patient self-management program for recurrent depression: a randomized trial.* Psychiatric Services, 2012. **63**(11): p. 1063-1071.
- 995. Kordy, H., et al., Supportive monitoring and disease management through the internet: An internetdelivered intervention strategy for recurrent depression. Contemporary clinical trials, 2013. **36**(2): p. 327-337.

- 996. Kordy, H., et al., *Internet-delivered disease management for recurrent depression: a multicenter randomized controlled trial.* Psychotherapy and psychosomatics, 2016. **85**(2): p. 91-98.
- 997. Goracci, A., et al., *Development, acceptability and efficacy of a standardized healthy lifestyle intervention in recurrent depression.* Journal of affective disorders, 2016. **196**: p. 20-31.
- 998. Zanjani, F., H. Bush, and D. Oslin, *Telephone-based psychiatric referral-care management intervention health outcomes.* Telemedicine and e-Health, 2010. **16**(5): p. 543-550.
- 999. Mavandadi, S., et al., A telephone-based program to provide symptom monitoring alone vs symptom monitoring plus care management for late-life depression and anxiety: a randomized clinical trial. JAMA psychiatry, 2015. **72**(12): p. 1211-1218.
- 1000. Aburizik, A., et al., A pilot randomized controlled trial of a depression and disease management program delivered by phone. Journal of affective disorders, 2013. **151**(2): p. 769-774.
- 1001. Ludman, E.J., et al., *A randomized trial of telephone psychotherapy and pharmacotherapy for depression: continuation and durability of effects.* Journal of consulting and clinical psychology, 2007. **75**(2): p. 257.
- 1002. Oslin, D.W., et al., *Disease management for depression and at-risk drinking via telephone in an older population of veterans*. Psychosomatic medicine, 2003. **65**(6): p. 931-937.
- 1003. Katon, W., et al., *Collaborative management to achieve treatment guidelines: impact on depression in primary care.* Jama, 1995. **273**(13): p. 1026-1031.
- 1004. Simon, G.E., E.J. Ludman, and B.H. Operskalski, *Randomized trial of a telephone care management program for outpatients starting antidepressant treatment*. Psychiatric Services, 2006. **57**(10): p. 1441-1445.
- 1005. Church, D., *Reductions in pain, depression, and anxiety symptoms after PTSD remediation in veterans.* Explore: The Journal of Science and Healing, 2014. **10**(3): p. 162-169.
- 1006. Nelms, J.A. and L. Castel, A Systematic Review and Meta-Analysis of Randomized and Nonrandomized Trials of Clinical Emotional Freedom Techniques (EFT) for the Treatment of Depression. Explore: The Journal of Science and Healing, 2016. **12**(6): p. 416-426.
- 1007. Holmgren, H.G. and S.M. Coyne, *Can't stop scrolling!: pathological use of social networking sites in emerging adulthood.* Addiction Research & Theory, 2017. **25**(5): p. 375-382.
- 1008. Lin, L.Y., et al., Association between social media use and depression among US young adults. Depression and anxiety, 2016. **33**(4): p. 323-331.
- 1009. Yoo, J.H. and E.J. Jeong, *Psychosocial effects of SNS use: A longitudinal study focused on the moderation effect of social capital.* Computers in Human Behavior, 2017. **69**: p. 108-119.
- 1010. Baker, D.A. and G.P. Algorta, *The relationship between online social networking and depression: a systematic review of quantitative studies.* Cyberpsychology, Behavior, and Social Networking, 2016. **19**(11): p. 638-648.
- 1011. Shensa, A., et al., *Problematic social media use and depressive symptoms among US young adults: A nationally-representative study*. Social Science & Medicine, 2017. **182**: p. 150-157.
- 1012. Zimmerman, F.J., D.A. Christakis, and A. Vander Stoep, *Tinker, tailor, soldier, patient: work attributes and depression disparities among young adults.* Soc Sci Med, 2004. **58**(10): p. 1889-901.

- 1013. Cipriani, A., et al., Comparative efficacy and acceptability of 21 antidepressant drugs for the acute treatment of adults with major depressive disorder: a systematic review and network meta-analysis. The Lancet, 2018.
   391(10128): p. 1357-1366.
- 1014. Therapeutics, T.M.L.o.D.a., *Drugs for Depression*. The Medical Letter, 2016. **58**(1498): p. 85-90.
- 1015. WebMD. *Fluvoxamine MALEATE: Side Effects*. 2019 Available from: https://www.webmd.com/drugs/2/drug-1049-7095/fluvoxamine-oral/fluvoxamine-oral/details.
- 1016. Therapeutics, *Drugs for Depression*. The Medical Letter, 2016. **58**(1498): p. 85-90.
- 1017. Therapeutics, Nonopioid Drugs for Pain. The Medical Letter 2018. 60(1540): p. 24-32.
- 1018. Therapeutics, Drugs for Chronic Insomnia. The Medical Letter, 2018. 60(1562): p. 201-205.
- 1019. Therapeutics, *Drugs for Migraine*. The Medical Letter, 2017. **59**(1514): p. 27-32.
- 1020. WebMD. *Clomipramine HCL: Side Effects*. 2019; Available from: <u>https://www.webmd.com/drugs/2/drug-1305/clomipramine-oral/details</u>.
- 1021. WebMD. *Desipramine HCL: Side Effects*. 2019; Available from: <u>https://www.webmd.com/drugs/2/drug-8323/desipramine-oral/details</u>.
- 1022. Marshall, H. *Dosulepin (eg Prothiaden)*. 2018 July 3, 2018; Available from: https://www.netdoctor.co.uk/medicines/antidepressants/a7418/dosulepin-prothiaden/.
- 1023. WebMD. *Maprotiline HCL: Side Effects*. 2019; Available from: <u>https://www.webmd.com/drugs/2/drug-8672/maprotiline-oral/details</u>.
- 1024. Wakeling, A., *Efficacy and side effects of mianserin, a tetracyclic antidepressant.* Postgraduate medical journal, 1983. **59**(690): p. 229.
- 1025. Wheatley, D., *Minaprine: An Anticholinergic-Free Antidepressant?: Results of a Controlled Trial of Mianserin.* The British Journal of Psychiatry, 1989. **155**(1): p. 106-107.
- 1026. La Pia, S., et al., *Evaluation of the efficacy, tolerability, and therapeutic profile of fluoxetine versus mianserin in the treatment of depressive disorders in the elderly.* Current therapeutic research, 1992. **52**(6): p. 847-858.
- 1027. Ahlfors, U.G., et al., *Clinical multicentre study of citalopram compared double-blindly with mianserin in depressed patients in Finland*. Nordisk Psykiatrisk Tidsskrift, 1988. **42**(3): p. 201-210.
- 1028. WebMD. *Protriptyline HCL: Side Effects*. 2019; Available from: <u>https://www.webmd.com/drugs/2/drug-12167/protriptyline-oral/details</u>.
- 1029. Radmayr, E., K. Biziere, and U. Bentel, *Minaprine And Maprotiline In Endogenous-Depression-A Double-Blind Controlled-Study*. Clinical Trials Journal, 1986. **23**(2): p. 100-109.
- 1030. Mayo Clinic. *MAOIs and diet: Is it necessary to restrict tyramine?* 2018 Dec. 18, 2018; Available from: https://www.mayoclinic.org/diseases-conditions/depression/expert-answers/maois/faq-20058035.
- 1031. Mayo Clinic. *Moclobemide (Oral Route): Side Effects*. 2019; Available from: https://www.mayoclinic.org/drugs-supplements/moclobemide-oral-route/side-effects/drg-20064888.

- 1032. WebMD. *Phenelzine SULFATE: Side Effects*. 2019; Available from: <u>https://www.webmd.com/drugs/2/drug-8827/phenelzine-oral/details</u>.
- 1033. Boyer, P., et al., *Amisulpride versus amineptine and placebo for the treatment of dysthymia*. Neuropsychobiology, 1999. **39**(1): p. 25-32.
- 1034. Loo, H., A. Hale, and H. D'haenen, *Determination of the dose of agomelatine, a melatoninergic agonist and selective 5-HT2C antagonist, in the treatment of major depressive disorder: a placebo-controlled dose range study.* International clinical psychopharmacology, 2002. **17**(5): p. 239-247.
- 1035. Zupancic, M. and C. Guilleminault, Agomelatine. CNS drugs, 2006. 20(12): p. 981-992.
- 1036. Kennedy, S. and R. Emsley, *Placebo-controlled trial of agomelatine in the treatment of major depressive disorder.* European Neuropsychopharmacology, 2006. **16**(2): p. 93-100.
- 1037. Therapeutics, Drugs for Psychotic Disorders. The Medical Letter, 2016. 58(1510): p. 160-164.
- 1038. Therapeutics, Drugs for Bipolar Disorder. The Medical Letter, 2016. 58(1501): p. 103-106.
- 1039. WebMD, Trazodone HCL: Side Effects. 2019.
- 1040. Jakubovski, E., et al., *Systematic review and meta-analysis: dose-response relationship of selective serotonin reuptake inhibitors in major depressive disorder.* American Journal of Psychiatry, 2015. **173**(2): p. 174-183.
- 1041. Rink, L., et al., Dose increase versus unchanged continuation of antidepressants after initial antidepressant treatment failure in patients with major depressive disorder: A systematic review and meta-analysis of randomized, double-blind trials. 2018.
- 1042. Meyers, B.S., et al., A double-blind randomized controlled trial of olanzapine plus sertraline vs olanzapine plus placebo for psychotic depression: the study of pharmacotherapy of psychotic depression (STOP-PD). Archives of general psychiatry, 2009. **66**(8): p. 838-847.
- 1043. Spiker, D.G., et al., *The pharmacological treatment of delusional depression*. Am J Psychiatry, 1985. **142**(4): p. 430-436.
- 1044. Suppes, T., et al., Lurasidone for the treatment of major depressive disorder with mixed features: a randomized, double-blind, placebo-controlled study. American Journal of Psychiatry, 2015. **173**(4): p. 400-407.
- 1045. Patkar, A., et al., A 6 week randomized double-blind placebo-controlled trial of ziprasidone for the acute depressive mixed state. PloS one, 2012. **7**(4): p. e34757.
- 1046. Berman, R.M., et al., *The efficacy and safety of aripiprazole as adjunctive therapy in major depressive disorder: a multicenter, randomized, double-blind, placebo-controlled study.* J Clin Psychiatry, 2007. **68**(6): p. 843-53.
- 1047. Berman, R.M., et al., Aripiprazole augmentation in major depressive disorder: a double-blind, placebocontrolled study in patients with inadequate response to antidepressants. CNS Spectr, 2009. **14**(4): p. 197-206.
- 1048. Berman, R.M., et al., Long-term safety and tolerability of open-label aripiprazole augmentation of antidepressant therapy in major depressive disorder. Neuropsychiatr Dis Treat, 2011. **7**: p. 303-12.

- 1049. Lin, C.H., S.H. Lin, and F.L. Jang, *Adjunctive low-dose aripiprazole with standard-dose sertraline in treating fresh major depressive disorder: a randomized, double-blind, controlled study.* J Clin Psychopharmacol, 2011. **31**(5): p. 563-8.
- 1050. Han, C., et al., Aripiprazole augmentation versus antidepressant switching for patients with major depressive disorder: A 6-week, randomized, rater-blinded, prospective study. J Psychiatr Res, 2015. **66-67**: p. 84-94.
- 1051. Mohamed, S., et al., *Effect of antidepressant switching vs augmentation on remission among patients with major depressive disorder unresponsive to antidepressant treatment: the VAST-D randomized clinical trial.* Jama, 2017. **318**(2): p. 132-145.
- 1052. Marcus, R.N., et al., *The efficacy and safety of aripiprazole as adjunctive therapy in major depressive disorder: a second multicenter, randomized, double-blind, placebo-controlled study.* J Clin Psychopharmacol, 2008. **28**(2): p. 156-65.
- 1053. Kamijima, K., et al., *Double-blind, comparative study of milnacipran and paroxetine in Japanese patients with major depression.* Neuropsychiatr Dis Treat, 2013. **9**: p. 555-65.
- 1054. Fava, M., et al., A double-blind, placebo-controlled study of aripiprazole adjunctive to antidepressant therapy among depressed outpatients with inadequate response to prior antidepressant therapy (ADAPT-A Study). Psychother Psychosom, 2012. **81**(2): p. 87-97.
- 1055. Cheon, E.J., et al., Comparison of the Efficacy and Safety of Aripiprazole Versus Bupropion Augmentation in Patients With Major Depressive Disorder Unresponsive to Selective Serotonin Reuptake Inhibitors: A Randomized, Prospective, Open-Label Study. J Clin Psychopharmacol, 2017. **37**(2): p. 193-199.
- 1056. Hsu, J.H., et al., Impact of Prior Treatment on Remission of Late-Life Depression with Venlafaxine and Subsequent Aripiprazole or Placebo Augmentation. Am J Geriatr Psychiatry, 2016. **24**(10): p. 918-22.
- 1057. Nelson, J.C. and G.I. Papakostas, *Atypical antipsychotic augmentation in major depressive disorder: a metaanalysis of placebo-controlled randomized trials.* American Journal of Psychiatry, 2009. **166**(9): p. 980-991.
- 1058. Thase, M.E., et al., *Examining the efficacy of adjunctive aripiprazole in major depressive disorder: a pooled analysis of 2 studies.* Prim Care Companion J Clin Psychiatry, 2008. **10**(6): p. 440-7.
- 1059. Casey, D.E., et al., *Response and remission rates with adjunctive aripiprazole in patients with major depressive disorder who exhibit minimal or no improvement on antidepressant monotherapy.* Int J Clin Pract, 2014. **68**(11): p. 1301-8.
- Corya, S.A., et al., A randomized, double-blind comparison of olanzapine/fluoxetine combination, olanzapine, fluoxetine, and venlafaxine in treatment-resistant depression. Depression and anxiety, 2006.
   23(6): p. 364-372.
- 1061. Shelton, R.C., et al., *Olanzapine/fluoxetine combination for treatment-resistant depression: a controlled study of SSRI and nortriptyline resistance.* The Journal of clinical psychiatry, 2005. **66**(10): p. 1289-1297.
- 1062. Brunner, E., et al., *Efficacy and safety of olanzapine/fluoxetine combination vs fluoxetine monotherapy following successful combination therapy of treatment-resistant major depressive disorder.* Neuropsychopharmacology, 2014. **39**(11): p. 2549.

- 1063. Rothschild, A.J., et al., A double-blind, randomized study of olanzapine and olanzapine/fluoxetine combination for major depression with psychotic features. Journal of Clinical Psychopharmacology, 2004. 24(4): p. 365-373.
- 1064. Bauer, M., et al., *Extended-release quetiapine as adjunct to an antidepressant in patients with major depressive disorder: results of a randomized, placebo-controlled, double-blind study.* The Journal of clinical psychiatry, 2009. **70**(4): p. 540-549.
- 1065. Weisler, R., et al., *Extended release quetiapine fumarate monotherapy for major depressive disorder: results of a double-blind, randomized, placebo-controlled study.* Cns Spectrums, 2009. **14**(6): p. 299-313.
- 1066. Wijkstra, J., et al., *Treatment of unipolar psychotic depression: a randomized, double-blind study comparing imipramine, venlafaxine, and venlafaxine plus quetiapine.* Acta Psychiatrica Scandinavica, 2010. **121**(3): p. 190-200.
- 1067. McIntyre, A., A. Gendron, and A. McIntyre, *Quetiapine adjunct to selective serotonin reuptake inhibitors or venlafaxine in patients with major depression, comorbid anxiety, and residual depressive symptoms: a randomized, placebo-controlled pilot study.* Depression and Anxiety, 2007. **24**(7): p. 487-494.
- 1068. El-Khalili, N., et al., *Extended-release quetiapine fumarate (quetiapine XR) as adjunctive therapy in major depressive disorder (MDD) in patients with an inadequate response to ongoing antidepressant treatment: a multicentre, randomized, double-blind, placebo-controlled study.* International Journal of Neuropsychopharmacology, 2010. **13**(7): p. 917-932.
- 1069. Thase, M.E., et al., *Efficacy and safety of adjunctive brexpiprazole 2 mg in major depressive disorder: a phase 3, randomized, placebo-controlled study in patients with inadequate response to antidepressants.* The Journal of clinical psychiatry, 2015. **76**(9): p. 1224-1231.
- 1070. Feet, P., S. Larsen, and O. Robak, *A double blind study in out-patients with primary non-agitated depression treated with imipramine in combination with placebo, diazepam or dixyrazine.* Acta Psychiatrica Scandinavica, 1985. **72**(4): p. 334-340.
- 1071. Mahmoud, R.A., et al., *Risperidone for treatment-refractory major depressive disorder: a randomized trial.* Annals of internal medicine, 2007. **147**(9): p. 593-602.
- 1072. Rapaport, M.H., et al., Effects of risperidone augmentation in patients with treatment-resistant depression: results of open-label treatment followed by double-blind continuation. Neuropsychopharmacology, 2006.
   31(11): p. 2505.
- 1073. Keitner, G.I., et al., A randomized, placebo-controlled trial of risperidone augmentation for patients with difficult-to-treat unipolar, non-psychotic major depression. Journal of psychiatric research, 2009. **43**(3): p. 205-214.
- 1074. Alexopoulos, G.S., et al., *Placebo-controlled study of relapse prevention with risperidone augmentation in older patients with resistant depression*. The American journal of geriatric psychiatry, 2008. **16**(1): p. 21-30.
- 1075. Papakostas, G.I., et al., *Ziprasidone augmentation of escitalopram for major depressive disorder: efficacy results from a randomized, double-blind, placebo-controlled study*. American Journal of Psychiatry, 2015. **172**(12): p. 1251-1258.
- 1076. Cutler, A.J., et al., *Extended release quetiapine fumarate monotherapy in major depressive disorder: a placebo-and duloxetine-controlled study.* The Journal of clinical psychiatry, 2009.

- 1077. Wang, G., et al., A randomized, double-blind study of the efficacy and tolerability of extended-release quetiapine fumarate (quetiapine XR) monotherapy in patients with major depressive disorder. Neuropsychiatric disease and treatment, 2014. **10**: p. 201.
- 1078. McIntyre, A., et al., Quetiapine fumarate extended-release for the treatment of major depression with comorbid fibromyalgia syndrome: a double-blind, randomized, placebo-controlled study. Arthritis & rheumatology, 2014. **66**(2): p. 451-461.
- 1079. Bortnick, B., et al., *Efficacy and tolerability of extended release quetiapine fumarate (quetiapine XR) monotherapy in major depressive disorder: a placebo-controlled, randomized study.* Journal of Affective Disorders, 2011. **128**(1-2): p. 83-94.
- 1080. Soares, C.N., et al., *A pilot, 8-week, placebo lead-in trial of quetiapine extended release for depression in midlife women: impact on mood and menopause-related symptoms.* Journal of clinical psychopharmacology, 2010. **30**(5): p. 612-615.
- 1081. Young, J., W. Hughes, and M. Lader, *A controlled comparison of flupenthixol and amitriptyline in depressed outpatients*. Br Med J, 1976. **1**(6018): p. 1116-1118.
- 1082. Uchida, H., et al., *Combined treatment with sulpiride and paroxetine for accelerated response in patients with major depressive disorder.* Journal of clinical psychopharmacology, 2005. **25**(6): p. 545-551.
- 1083. Papakostas, G.I., et al., A 12-week, randomized, double-blind, placebo-controlled, sequential parallel comparison trial of ziprasidone as monotherapy for major depressive disorder. J Clin Psychiatry, 2012. 73(12): p. 1541-7.
- 1084. Liebowitz, M., et al., *Efficacy and tolerability of extended release quetiapine fumarate monotherapy as maintenance treatment of major depressive disorder: a randomized, placebo-controlled trial.* Depression and Anxiety, 2010. **27**(10): p. 964-976.
- 1085. Amore, M. and M. Jori, *Faster response on amisulpride 50 mg versus sertraline 50-100 mg in patients with dysthymia or double depression: a randomized, double-blind, parallel group study.* International clinical psychopharmacology, 2001. **16**(6): p. 317-324.
- 1086. Boyer, P. and Y. Lecrubier, *Atypical antipsychotic drugs in dysthymia: placebo controlled studies of amisulpride versus imipramine, versus amineptine.* European Psychiatry, 1996. **11**: p. 135s-140s.
- 1087. Lecrubier, Y., et al., *Clinical efficacy of milnacipran: placebo-controlled trials*. International clinical psychopharmacology, 1996. **11**: p. 29-33.
- 1088. Cassano, G. and M. Jori, *Efficacy and safety of amisulpride 50 mg versus paroxetine 20 mg in major depression: a randomized, double-blind, parallel group study.* International clinical psychopharmacology, 2002. **17**(1): p. 27-32.
- 1089. Smeraldi, E., Amisulpride versus fluoxetine in patients with dysthymia or major depression in partial remission: a double-blind, comparative study. Journal of affective disorders, 1998. **48**(1): p. 47-56.
- 1090. Reeves, H., et al., *Efficacy of risperidone augmentation to antidepressants in the management of suicidality in major depressive disorder: a randomized, double-blind, placebo-controlled pilot study.* The Journal of clinical psychiatry, 2008.

- 1091. Thase, M.E., et al., *Adjunctive brexpiprazole 1 and 3 mg for patients with major depressive disorder following inadequate response to antidepressants: a phase 3, randomized, double-blind study.* The Journal of clinical psychiatry, 2015. **76**(9): p. 1232-1240.
- 1092. Nagele, P., et al., *Nitrous oxide for treatment-resistant major depression: a proof-of-concept trial.* Biological psychiatry, 2015. **78**(1): p. 10-18.
- 1093. Mathew, S.J., et al., *Ketamine for treatment-resistant unipolar depression*. CNS drugs, 2012. **26**(3): p. 189-204.
- 1094. Irwin, S.A., et al., *Daily oral ketamine for the treatment of depression and anxiety in patients receiving hospice care: a 28-day open-label proof-of-concept trial.* J Palliat Med, 2013. **16**(8): p. 958-65.
- 1095. Murrough, J.W., et al., Antidepressant efficacy of ketamine in treatment-resistant major depression: a twosite randomized controlled trial. Am J Psychiatry, 2013. **170**(10): p. 1134-42.
- 1096. Price, R.B., et al., *Effects of ketamine on explicit and implicit suicidal cognition: a randomized controlled trial in treatment-resistant depression*. Depress Anxiety, 2014. **31**(4): p. 335-43.
- 1097. Lapidus, K.A., et al., *A randomized controlled trial of intranasal ketamine in major depressive disorder*. Biological psychiatry, 2014. **76**(12): p. 970-976.
- 1098. Murrough, J.W., et al., *Neurocognitive effects of ketamine and association with antidepressant response in individuals with treatment-resistant depression: a randomized controlled trial*. Neuropsychopharmacology, 2015. **40**(5): p. 1084-90.
- 1099. Singh, J.B., et al., *A Double-Blind, Randomized, Placebo-Controlled, Dose-Frequency Study of Intravenous Ketamine in Patients With Treatment-Resistant Depression.* Am J Psychiatry, 2016. **173**(8): p. 816-26.
- 1100. Ionescu, D.F., et al., *A single infusion of ketamine improves depression scores in patients with anxious bipolar depression*. Bipolar Disord, 2015. **17**(4): p. 438-43.
- 1101. Zarate, C.A., Jr., et al., *A randomized trial of an N-methyl-D-aspartate antagonist in treatment-resistant major depression.* Arch Gen Psychiatry, 2006. **63**(8): p. 856-64.
- 1102. Zarate, C.A., Jr., et al., *Relationship of ketamine's plasma metabolites with response, diagnosis, and side effects in major depression.* Biol Psychiatry, 2012. **72**(4): p. 331-8.
- 1103. Li, L. and P.E. Vlisides, *Ketamine: 50 Years of Modulating the Mind*. Front Hum Neurosci, 2016. **10**: p. 612.
- 1104. Jafarinia, M., et al., *Efficacy and safety of oral ketamine versus diclofenac to alleviate mild to moderate depression in chronic pain patients: A double-blind, randomized, controlled trial.* J Affect Disord, 2016. **204**: p. 1-8.
- 1105. Canuso, C.M., et al., *Efficacy and Safety of Intranasal Esketamine for the Rapid Reduction of Symptoms of Depression and Suicidality in Patients at Imminent Risk for Suicide: Results of a Double-Blind, Randomized, Placebo-Controlled Study.* Am J Psychiatry, 2018. **175**(7): p. 620-630.
- 1106. Daly, E.J., et al., *Efficacy and Safety of Intranasal Esketamine Adjunctive to Oral Antidepressant Therapy in Treatment-Resistant Depression: A Randomized Clinical Trial.* JAMA Psychiatry, 2018. **75**(2): p. 139-148.

- 1107. Targum, S.D., et al., Comparability of blinded remote and site-based assessments of response to adjunctive esketamine or placebo nasal spray in patients with treatment resistant depression. J Psychiatr Res, 2019. **111**: p. 68-73.
- 1108. Popova, V., et al., *S111. Randomized, Double-Blind Study of Flexibly-Dosed Intranasal Esketamine Plus Oral Antidepressant Vs. Active Control in Treatment-Resistant Depression.* Biological Psychiatry, 2018. **83**(9): p. S390.
- 1109. Machado-Vieira, R., *Trial of the Rapid Antisuicidal Effects of Intranasal Ketamine in Comorbid Depression and Alcohol Abuse.* n/a.
- 1110. Segev, A., Intra-nasal vs. Intra-venous Ketamine Administration. n/a.
- 1111. Müller, N., et al., *The cyclooxygenase-2 inhibitor celecoxib has therapeutic effects in major depression: results of a double-blind, randomized, placebo controlled, add-on pilot study to reboxetine.* Molecular psychiatry, 2006. **11**(7): p. 680.
- 1112. Akhondzadeh, S., et al., *Clinical trial of adjunctive celecoxib treatment in patients with major depression: a double blind and placebo controlled trial.* Depress Anxiety, 2009. **26**(7): p. 607-11.
- 1113. Abbasi, S.H., et al., *Effect of celecoxib add-on treatment on symptoms and serum IL-6 concentrations in patients with major depressive disorder: randomized double-blind placebo-controlled study.* J Affect Disord, 2012. **141**(2-3): p. 308-14.
- 1114. Majd, M., et al., A Randomized, Double-blind, Placebo-controlled Trial of Celecoxib Augmentation of Sertraline in Treatment of Drug-naive Depressed Women: A Pilot Study. Iran J Pharm Res, 2015. **14**(3): p. 891-9.
- 1115. Jafari, S., et al., Celecoxib for the treatment of mild-to-moderate depression due to acute brucellosis: a double-blind, placebo-controlled, randomized trial. Journal of clinical pharmacy and therapeutics, 2015. 40(4): p. 441-446.
- 1116. Nery, F.G., et al., *Celecoxib as an adjunct in the treatment of depressive or mixed episodes of bipolar disorder: a double-blind, randomized, placebo-controlled study.* Hum Psychopharmacol, 2008. **23**(2): p. 87-94.
- 1117. Alamdarsaravi, M., et al., *Efficacy and safety of celecoxib monotherapy for mild to moderate depression in patients with colorectal cancer: A randomized double-blind, placebo controlled trial.* Psychiatry research, 2017. **255**: p. 59-65.
- 1118. Dean, O.M., et al., *Adjunctive minocycline treatment for major depressive disorder: A proof of concept trial.* Aust N Z J Psychiatry, 2017. **51**(8): p. 829-840.
- 1119. Block, T., et al., *Mifepristone Plasma Level and Glucocorticoid Receptor Antagonism Associated With Response in Patients With Psychotic Depression*. J Clin Psychopharmacol, 2017. **37**(5): p. 505-511.
- 1120. El-Haggar, S.M., et al., *The Phosphodiesterase Inhibitor Pentoxifylline as a Novel Adjunct to Antidepressants in Major Depressive Disorder Patients: A Proof-of-Concept, Randomized, Double-Blind, Placebo-Controlled Trial.* Psychother Psychosom, 2018. **87**(6): p. 331-339.
- 1121. Gougol, A., et al., *Simvastatin as an adjuvant therapy to fluoxetine in patients with moderate to severe major depression: A double-blind placebo-controlled trial.* Journal of Psychopharmacology, 2015. **29**(5): p. 575-581.

- 1122. Husain, M.I., et al., *Minocycline as an adjunct for treatment-resistant depressive symptoms: a pilot randomised placebo-controlled trial.* Journal of Psychopharmacology, 2017. **31**(9): p. 1166-1175.
- 1123. Sepanjnia, K., et al., *Pioglitazone adjunctive therapy for moderate-to-severe major depressive disorder: randomized double-blind placebo-controlled trial.* Neuropsychopharmacology, 2012. **37**(9): p. 2093.
- 1124. Moreira, F.P., et al., *The effect of proinflammatory cytokines in Cognitive Behavioral Therapy*. Journal of neuroimmunology, 2015. **285**: p. 143-146.
- 1125. Berk, L.S., et al., *Effects of religious vs. conventional cognitive-behavioral therapy on inflammatory markers and stress hormones in major depression and chronic medical illness: A randomized clinical trial.* Open Journal of Psychiatry, 2015. **5**(03): p. 238.
- 1126. Raison, C.L., et al., A randomized controlled trial of the tumor necrosis factor antagonist infliximab for treatment-resistant depression: the role of baseline inflammatory biomarkers. JAMA Psychiatry, 2013. **70**(1): p. 31-41.
- 1127. Tyring, S., et al., *Etanercept and clinical outcomes, fatigue, and depression in psoriasis: double-blind placebocontrolled randomised phase III trial.* The Lancet, 2006. **367**(9504): p. 29-35.
- 1128. Mehta, D., et al., *Transcriptional signatures related to glucose and lipid metabolism predict treatment response to the tumor necrosis factor antagonist infliximab in patients with treatment-resistant depression.* Brain, behavior, and immunity, 2013. **31**: p. 205-215.
- 1129. Ertenli, I., et al., *Infliximab, a TNF-alpha antagonist treatment in patients with ankylosing spondylitis: the impact on depression, anxiety and quality of life level.* Rheumatology international, 2012. **32**(2): p. 323-330.
- 1130. Gordon, K.B., et al., Anxiety and depression in patients with moderate-to-severe psoriasis and comparison of change from baseline after treatment with guselkumab vs. adalimumab: results from the Phase 3 VOYAGE 2 study. J Eur Acad Dermatol Venereol, 2018. **32**(11): p. 1940-1949.
- 1131. Feldman, S.R., et al., Infliximab improves health-related quality of life in the presence of comorbidities among patients with moderate-to-severe psoriasis. Br J Dermatol, 2008. **159**(3): p. 704-10.
- 1132. Al-Karawi, D. and L. Jubair, *Bright light therapy for nonseasonal depression: meta-analysis of clinical trials.* Journal of affective disorders, 2016. **198**: p. 64-71.
- 1133. Bergman, J., et al., *Curcumin as an add-on to antidepressive treatment: a randomized, double-blind, placebo-controlled, pilot clinical study.* Clin Neuropharmacol, 2013. **36**(3): p. 73-7.
- 1134. Lopresti, A.L., et al., *Curcumin for the treatment of major depression: a randomised, double-blind, placebo controlled study.* J Affect Disord, 2014. **167**: p. 368-75.
- 1135. Panahi, Y., et al., *Investigation of the efficacy of adjunctive therapy with bioavailability-boosted curcuminoids in major depressive disorder.* Phytother Res, 2015. **29**(1): p. 17-21.
- 1136. Sanmukhani, J., et al., *Efficacy and safety of curcumin in major depressive disorder: a randomized controlled trial.* Phytother Res, 2014. **28**(4): p. 579-85.
- 1137. Yu, J.J., et al., Chronic Supplementation of Curcumin Enhances the Efficacy of Antidepressants in Major Depressive Disorder: A Randomized, Double-Blind, Placebo-Controlled Pilot Study. J Clin Psychopharmacol, 2015. **35**(4): p. 406-10.

- 1138. Brenner, R., et al., *Comparison of an extract of hypericum (LI 160) and sertraline in the treatment of depression: a double-blind, randomized pilot study.* Clinical therapeutics, 2000. **22**(4): p. 411-419.
- 1139. Kasper, S. and A. Dienel, *Cluster analysis of symptoms during antidepressant treatment with Hypericum extract in mildly to moderately depressed out-patients. A meta-analysis of data from three randomized, placebo-controlled trials.* Psychopharmacology, 2002. **164**(3): p. 301-308.
- 1140. Linde, K., et al., *St John's wort for depression*. Cochrane Database Syst Rev, 2005. **2**.
- 1141. Hammerness, P., et al., *St. John's wort: a systematic review of adverse effects and drug interactions for the consultation psychiatrist.* Psychosomatics, 2003. **44**(4): p. 271-282.
- 1142. Gaster, B. and J. Holroyd, *St John's wort for depression: a systematic review*. Archives of Internal Medicine, 2000. **160**(2): p. 152-156.
- 1143. Whiskey, E., U. Werneke, and D. Taylor, *A systematic review and meta-analysis of Hypericum perforatum in depression: a comprehensive clinical review.* International clinical psychopharmacology, 2001. **16**(5): p. 239-252.
- 1144. Apaydin, E.A., et al., *A systematic review of St. John's wort for major depressive disorder.* Systematic reviews, 2016. **5**(1): p. 148.
- 1145. Papakostas, G.I., et al., *Timing of clinical improvement and symptom resolution in the treatment of major depressive disorder*. Psychiatry Research, 2007. **149**(1): p. 195-200.
- 1146. Vitiello, B., et al., *Hyperforin plasma level as a marker of treatment adherence in the National Institutes of Health Hypericum Depression Trial.* Journal of clinical psychopharmacology, 2005. **25**(3): p. 243-249.
- 1147. Lecrubier, Y., et al., *Efficacy of St. John's wort extract WS 5570 in major depression: a double-blind, placebo-controlled trial.* American Journal of Psychiatry, 2002. **159**(8): p. 1361-1366.
- 1148. Kalb, R., R. Trautmann-Sponsel, and M. Kieser, *Efficacy and tolerability of hypericum extract WS 5572 versus placebo in mildly to moderately depressed patients.* Pharmacopsychiatry, 2001. **34**(03): p. 96-103.
- 1149. Philipp, M., et al., *Hypericum extract versus imipramine or placebo in patients with moderate depression: randomised multicentre study of treatment for eight weeksCommentary: Has hypericum found its place in antidepressant treatment?* Bmj, 1999. **319**(7224): p. 1534-1539.
- 1150. Shelton, R.C., et al., *Effectiveness of St John's wort in major depression: a randomized controlled trial.* Jama, 2001. **285**(15): p. 1978-1986.
- 1151. Group, H.D.T.S., *Effect of Hypericum perforatum (St John's wort) in major depressive disorder: a randomized controlled trial.* Jama, 2002. **287**(14): p. 1807-1814.
- 1152. Sarris, J., et al., St John's wort (Hypericum perforatum) versus sertraline and placebo in major depressive disorder: continuation data from a 26-week RCT. Pharmacopsychiatry, 2012. **45**(07): p. 275-278.
- 1153. Vorbach, E.-U., W.-D. Hübner, and K.-H. Arnoldt, *Effectiveness and tolerance of the hypericum extract LI 160 in comparison with imipramine: randomized double-blind study with 135 outpatients.* Journal of geriatric psychiatry and neurology, 1994. **7**(1\_suppl): p. 19-23.

- 1154. Szegedi, A., et al., Acute treatment of moderate to severe depression with hypericum extract WS 5570 (St John's wort): randomised controlled double blind non-inferiority trial versus paroxetine. Bmj, 2005. **330**(7490): p. 503.
- 1155. Woelk, H., *Comparison of St John's wort and imipramine for treating depression: randomised controlled trial.* Bmj, 2000. **321**(7260): p. 536-539.
- 1156. Gastpar, M., A. Singer, and K. Zeller, *Efficacy and tolerability of hypericum extract STW3 in long-term treatment with a once-daily dosage in comparison with sertraline*. Pharmacopsychiatry, 2005. **38**(02): p. 78-86.
- 1157. Van Gurp, G., et al., *St John's wort or sertraline? Randomized controlled trial in primary care.* Canadian Family Physician, 2002. **48**(5): p. 905-912.
- 1158. Harrer, G., et al., *Comparison of equivalence between the St. John's wort extract LoHyp-57 and fluoxetine.* Arzneimittelforschung, 1999. **49**(04): p. 289-296.
- 1159. Schrader, E., *Equivalence of St John's wort extract (Ze 117) and fluoxetine: a randomized, controlled study in mild-moderate depression.* International clinical psychopharmacology, 2000.
- 1160. Rogers, P.J., et al., No effect of n-3 long-chain polyunsaturated fatty acid (EPA and DHA) supplementation on depressed mood and cognitive function: a randomised controlled trial. British Journal of Nutrition, 2008. 99(2): p. 421-431.
- 1161. Antypa, N., et al., *Effects of omega-3 fatty acid supplementation on mood and emotional information processing in recovered depressed individuals.* Journal of Psychopharmacology, 2012. **26**(5): p. 738-743.
- 1162. Mischoulon, D., et al., A double-blind, randomized controlled clinical trial comparing eicosapentaenoic acid versus docosahexaenoic acid for depression. J Clin Psychiatry, 2015. **76**(1): p. 54-61.
- 1163. Duffy, S.L., et al., The effect of 12-wk  $\omega$ -3 fatty acid supplementation on in vivo thalamus glutathione concentration in patients "at risk" for major depression. Nutrition, 2015. **31**(10): p. 1247-1254.
- 1164. Gertsik, L., et al., Omega-3 fatty acid augmentation of citalopram treatment for patients with major depressive disorder. Journal of clinical psychopharmacology, 2012. **32**(1): p. 61.
- 1165. Silvers, K.M., et al., *Randomised double-blind placebo-controlled trial of fish oil in the treatment of depression*. Prostaglandins, Leukotrienes and Essential Fatty Acids, 2005. **72**(3): p. 211-218.
- 1166. Marangell, L.B., et al., *A double-blind, placebo-controlled study of the omega-3 fatty acid docosahexaenoic acid in the treatment of major depression.* American Journal of Psychiatry, 2003. **160**(5): p. 996-998.
- 1167. Jazayeri, S., et al., *Comparison of therapeutic effects of omega-3 fatty acid eicosapentaenoic acid and fluoxetine, separately and in combination, in major depressive disorder*. Australian & New Zealand Journal of Psychiatry, 2008. **42**(3): p. 192-198.
- 1168. Tajalizadekhoob, Y., et al., *The effect of low-dose omega 3 fatty acids on the treatment of mild to moderate depression in the elderly: a double-blind, randomized, placebo-controlled study.* European archives of psychiatry and clinical neuroscience, 2011. **261**(8): p. 539-549.
- 1169. Appleton, K.M., et al., *Effects of n–3 long-chain polyunsaturated fatty acids on depressed mood: systematic review of published trials–.* The American journal of clinical nutrition, 2006. **84**(6): p. 1308-1316.

- 1170. Appleton, K.M., et al., *ω-3 Fatty acids for major depressive disorder in adults: an abridged Cochrane review.* BMJ open, 2016. **6**(3): p. e010172.
- 1171. Bloch, M.H. and J. Hannestad, *Omega-3 fatty acids for the treatment of depression: systematic review and meta-analysis.* Molecular psychiatry, 2012. **17**(12): p. 1272.
- 1172. Grosso, G., et al., *Role of omega-3 fatty acids in the treatment of depressive disorders: a comprehensive meta-analysis of randomized clinical trials.* PloS one, 2014. **9**(5): p. e96905.
- 1173. Grosso, G., et al., *Dietary n-3 PUFA, fish consumption and depression: A systematic review and meta-analysis of observational studies.* Journal of affective disorders, 2016. **205**: p. 269-281.
- 1174. Lin, P.-Y. and K.-P. Su, *A meta-analytic review of double-blind, placebo-controlled trials of antidepressant efficacy of omega-3 fatty acids.* Journal of Clinical Psychiatry, 2007. **68**(7): p. 1056-1061.
- 1175. Martins, J.G., *EPA but not DHA appears to be responsible for the efficacy of omega-3 long chain polyunsaturated fatty acid supplementation in depression: evidence from a meta-analysis of randomized controlled trials.* Journal of the American College of Nutrition, 2009. **28**(5): p. 525-542.
- 1176. Mocking, R.J., et al., Meta-analysis and meta-regression of omega-3 polyunsaturated fatty acid supplementation for major depressive disorder. Transl Psychiatry, 2016. **6**: p. e756.
- 1177. Ortega, R., E. Rodríguez-Rodríguez, and A. López-Sobaler, *Effects of omega 3 fatty acids supplementation in behavior and non-neurodegenerative neuropsychiatric disorders*. British Journal of Nutrition, 2012. 107(S2): p. S261-S270.
- 1178. Sublette, M.E., et al., *Meta-analysis: effects of eicosapentaenoic acid in clinical trials in depression*. The Journal of clinical psychiatry, 2011. **72**(12): p. 1577.
- 1179. Ross, B.M., J. Seguin, and L.E. Sieswerda, *Omega-3 fatty acids as treatments for mental illness: which disorder and which fatty acid?* Lipids in health and disease, 2007. **6**(1): p. 21.
- 1180. Bertone-Johnson, E.R., et al., *Vitamin D supplementation and depression in the women's health initiative calcium and vitamin D trial*. American journal of epidemiology, 2012. **176**(1): p. 1-13.
- 1181. Almeida, O.P., et al., *Vitamin D concentration and its association with past, current and future depression in older men: The Health In Men Study.* Maturitas, 2015. **81**(1): p. 36-41.
- 1182. Leedahl, D.D., et al., *Hypovitaminosis D in psychiatric inpatients: clinical correlation with depressive symptoms, cognitive impairment, and prescribing practices.* Psychosomatics, 2013. **54**(3): p. 257-262.
- 1183. Black, L.J., et al., *Low vitamin D levels are associated with symptoms of depression in young adult males.* Australian & New Zealand Journal of Psychiatry, 2014. **48**(5): p. 464-471.
- 1184. Li, G., et al., *Efficacy of vitamin D supplementation in depression in adults: a systematic review.* The Journal of Clinical Endocrinology & Metabolism, 2014. **99**(3): p. 757-767.
- 1185. Spedding, S., Vitamin D and depression: a systematic review and meta-analysis comparing studies with and without biological flaws. Nutrients, 2014. **6**(4): p. 1501-1518.
- 1186. Gowda, U., et al., *Vitamin D supplementation to reduce depression in adults: meta-analysis of randomized controlled trials.* Nutrition, 2015. **31**(3): p. 421-429.

- 1187. Brouwer-Brolsma, E., et al., *Low vitamin D status is associated with more depressive symptoms in Dutch older adults.* European journal of nutrition, 2016. **55**(4): p. 1525-1534.
- 1188. Kjærgaard, M., et al., Effect of vitamin D supplement on depression scores in people with low levels of serum 25-hydroxyvitamin D: nested case-control study and randomised clinical trial. The British Journal of Psychiatry, 2012. **201**(5): p. 360-368.
- 1189. Mozaffari-Khosravi, H., et al., *The effect of 2 different single injections of high dose of vitamin D on improving the depression in depressed patients with vitamin D deficiency: a randomized clinical trial.* Journal of clinical psychopharmacology, 2013. **33**(3): p. 378-385.
- 1190. Sepehrmanesh, Z., et al., Vitamin D Supplementation Affects the Beck Depression Inventory, Insulin Resistance, and Biomarkers of Oxidative Stress in Patients with Major Depressive Disorder: A Randomized, Controlled Clinical Trial, 2. The Journal of nutrition, 2015. **146**(2): p. 243-248.
- 1191. Frandsen, T.B., et al., Vitamin D supplementation for treatment of seasonal affective symptoms in healthcare professionals: a double-blind randomised placebo-controlled trial. BMC research notes, 2014.
   7(1): p. 528.
- 1192. Khoraminya, N., et al., *Therapeutic effects of vitamin D as adjunctive therapy to fluoxetine in patients with major depressive disorder*. Australian & New Zealand Journal of Psychiatry, 2013. **47**(3): p. 271-275.
- 1193. Almeida, O.P., et al., *B vitamins to enhance treatment response to antidepressants in middle-aged and older adults: results from the B-VITAGE randomised, double-blind, placebo-controlled trial.* The British Journal of Psychiatry, 2014. **205**(6): p. 450-457.
- 1194. Almeida, O.P., A.H. Ford, and L. Flicker, *Systematic review and meta-analysis of randomized placebo-controlled trials of folate and vitamin B12 for depression*. International psychogeriatrics, 2015. **27**(5): p. 727-737.
- 1195. Nordqvist, C. *Vitamins: What are they, and how do they work?* 2017; Available from: <u>https://www.medicalnewstoday.com/articles/195878.php</u>.
- 1196. Coppen, A. and J. Bailey, *Enhancement of the antidepressant action of fluoxetine by folic acid: a randomised, placebo controlled trial.* Journal of affective disorders, 2000. **60**(2): p. 121-130.
- 1197. Ghaleiha, A., et al., *Adjuvant thiamine improved standard treatment in patients with major depressive disorder: results from a randomized, double-blind, and placebo-controlled clinical trial.* European archives of psychiatry and clinical neuroscience, 2016. **266**(8): p. 695-702.
- 1198. Ford, A.H., et al., *Vitamins B12, B6, and folic acid for onset of depressive symptoms in older men: results from a 2-year placebo-controlled randomized trial.* The Journal of clinical psychiatry, 2008. **69**(8): p. 1203-1209.
- 1199. Long, S.-J. and D. Benton, *Effects of vitamin and mineral supplementation on stress, mild psychiatric symptoms, and mood in nonclinical samples: a meta-analysis.* Psychosomatic medicine, 2013. **75**(2): p. 144-153.
- 1200. Schefft, C., et al., *Efficacy of adding nutritional supplements in unipolar depression: A systematic review and meta-analysis.* European Neuropsychopharmacology, 2017. **27**(11): p. 1090-1109.
- 1201. Hvas, A.-M., et al., *No effect of vitamin B-12 treatment on cognitive function and depression: a randomized placebo controlled study.* Journal of affective disorders, 2004. **81**(3): p. 269-273.

- 1202. Hvas, A.-M., J. Ellegaard, and E. Nexø, Vitamin B12 treatment normalizes metabolic markers but has limited clinical effect: a randomized placebo-controlled study. Clinical chemistry, 2001. **47**(8): p. 1396-1404.
- 1203. Betthauser, K., J. Pilz, and L.E. Vollmer, *Use and effects of cannabinoids in military veterans with posttraumatic stress disorder.* Am J Health Syst Pharm, 2015. **72**(15): p. 1279-84.
- 1204. Bonn-Miller, M.O., et al., *Prospective investigation of the impact of cannabis use disorders on posttraumatic stress disorder symptoms among veterans in residential treatment.* Psychological Trauma: Theory, Research, Practice, and Policy, 2013. **5**(2): p. 193.
- 1205. Steenkamp, M.M., et al., Marijuana and other cannabinoids as a treatment for posttraumatic stress disorder: A literature review. Depression and anxiety, 2017.
- 1206. Bricker, J.B., et al., *Does occasional cannabis use impact anxiety and depression treatment outcomes?: results from a randomized effectiveness trial.* Depression and Anxiety, 2007. **24**(6): p. 392-398.
- 1207. Danielsson, A.-K., et al., *Cannabis use, depression and anxiety: A 3-year prospective population-based study.* Journal of affective disorders, 2016. **193**: p. 103-108.
- 1208. Kotin, J., R.M. Post, and F.K. Goodwin, Δ9-Tetrahydrocannabinol in depressed patients. Archives of General Psychiatry, 1973. **28**(3): p. 345-348.
- 1209. Lev-Ran, S., et al., *The association between cannabis use and depression: a systematic review and metaanalysis of longitudinal studies.* Psychological medicine, 2014. **44**(4): p. 797-810.
- 1210. Smolkina, M., et al., *Cannabis and depression: a twin model approach to co-morbidity*. Behavior genetics, 2017. **47**(4): p. 394-404.
- 1211. Whiting, P.F., et al., *Cannabinoids for medical use: a systematic review and meta-analysis.* Jama, 2015. **313**(24): p. 2456-2473.
- 1212. Rouse, B.A. and J.A. Ewing, *Marijuana and other drug use by graduate and professional students*. American Journal of Psychiatry, 1972. **129**(4): p. 415-420.
- 1213. Bares, M., et al., Low frequency (1-Hz), right prefrontal repetitive transcranial magnetic stimulation (rTMS) compared with venlafaxine ER in the treatment of resistant depression: a double-blind, single-centre, randomized study. J Affect Disord, 2009. **118**(1-3): p. 94-100.
- 1214. Fitzgerald, P.B., et al., *Transcranial magnetic stimulation in the treatment of depression: a double-blind, placebo-controlled trial.* Arch Gen Psychiatry, 2003. **60**(10): p. 1002-8.
- 1215. Fitzgerald, P.B., et al., *A randomized, controlled trial of sequential bilateral repetitive transcranial magnetic stimulation for treatment-resistant depression.* Am J Psychiatry, 2006. **163**(1): p. 88-94.
- 1216. Fitzgerald, P.B., et al., A randomized trial of low-frequency right-prefrontal-cortex transcranial magnetic stimulation as augmentation in treatment-resistant major depression. Int J Neuropsychopharmacol, 2006.
   9(6): p. 655-66.
- 1217. Fitzgerald, P.B., et al., A randomized trial of the anti-depressant effects of low- and high-frequency transcranial magnetic stimulation in treatment-resistant depression. Depress Anxiety, 2009. **26**(3): p. 229-34.

- 1218. Fitzgerald, P.B., et al., A double blind randomized trial of unilateral left and bilateral prefrontal cortex transcranial magnetic stimulation in treatment resistant major depression. J Affect Disord, 2012. **139**(2): p. 193-8.
- 1219. Schutter, D.J., et al., *Partial clinical response to 2 weeks of 2 Hz repetitive transcranial magnetic stimulation to the right parietal cortex in depression.* International Journal of Neuropsychopharmacology, 2009. **12**(5): p. 643-650.
- 1220. Brunelin, J., et al., *The efficacy and safety of low frequency repetitive transcranial magnetic stimulation for treatment-resistant depression: the results from a large multicenter French RCT.* Brain Stimul, 2014. **7**(6): p. 855-63.
- 1221. Rossini, D., et al., *Transcranial magnetic stimulation in treatment-resistant depressed patients: a double-blind, placebo-controlled trial.* Psychiatry Research, 2005. **137**(1): p. 1-10.
- 1222. Avery, D.H., et al., *A controlled study of repetitive transcranial magnetic stimulation in medication-resistant major depression.* Biol Psychiatry, 2006. **59**(2): p. 187-94.
- 1223. O'Reardon, J.P., et al., *Efficacy and safety of transcranial magnetic stimulation in the acute treatment of major depression: a multisite randomized controlled trial.* Biological psychiatry, 2007. **62**(11): p. 1208-1216.
- 1224. Lisanby, S.H., et al., *Daily left prefrontal repetitive transcranial magnetic stimulation in the acute treatment of major depression: clinical predictors of outcome in a multisite, randomized controlled clinical trial.* Neuropsychopharmacology, 2009. **34**(2): p. 522-34.
- 1225. Solvason, H., et al., *Improvement in quality of life with left prefrontal transcranial magnetic stimulation in patients with pharmacoresistant major depression: acute and six month outcomes.* Brain Stimulation: Basic, Translational, and Clinical Research in Neuromodulation, 2014. **7**(2): p. 219-225.
- 1226. Wang, Y.-M., et al., Randomized controlled trial of repetitive transcranial magnetic stimulation combined with paroxetine for the treatment of patients with first-episode major depressive disorder. Psychiatry research, 2017. **254**: p. 18-23.
- 1227. George, M.S., et al., Daily left prefrontal transcranial magnetic stimulation therapy for major depressive disorder: a sham-controlled randomized trial. Arch Gen Psychiatry, 2010. **67**(5): p. 507-16.
- 1228. Borckardt, J.J., et al., *The painfulness of active, but not sham, transcranial magnetic stimulation decreases rapidly over time: results from the double-blind phase of the OPT-TMS Trial.* Brain stimulation, 2013. **6**(6): p. 925-928.
- 1229. Aguirre, I., et al., *Age predicts low-frequency transcranial magnetic stimulation efficacy in major depression*. J Affect Disord, 2011. **130**(3): p. 466-9.
- 1230. Huang, M.-I., et al., *Repetitive transcranial magnetic stimulation in combination with citalopram in young patients with first-episode major depressive disorder: a double-blind, randomized, sham-controlled trial.* Australian & New Zealand Journal of Psychiatry, 2012. **46**(3): p. 257-264.
- 1231. Theleritis, C., et al., *Two versus one high-frequency repetitive transcranial magnetic stimulation session per day for treatment-resistant depression: a randomized sham-controlled trial.* The journal of ECT, 2017. **33**(3): p. 190-197.

- 1232. Grunhaus, L., et al., A randomized controlled comparison of electroconvulsive therapy and repetitive transcranial magnetic stimulation in severe and resistant nonpsychotic major depression. Biological Psychiatry, 2003. **53**(4): p. 324-331.
- 1233. Prasser, J., et al., Bilateral prefrontal rTMS and theta burst TMS as an add-on treatment for depression: a randomized placebo controlled trial. The World Journal of Biological Psychiatry, 2015. **16**(1): p. 57-65.
- 1234. Mogg, A., et al., A randomized controlled trial with 4-month follow-up of adjunctive repetitive transcranial magnetic stimulation of the left prefrontal cortex for depression. Psychological Medicine, 2008. **38**(3): p. 323-333.
- 1235. Blumberger, D.M., et al., Unilateral and bilateral MRI-targeted repetitive transcranial magnetic stimulation for treatment-resistant depression: a randomized controlled study. Journal of psychiatry & neuroscience: JPN, 2016. **41**(4): p. E58.
- 1236. Rosa, M.A., et al., *Comparison of repetitive transcranial magnetic stimulation and electroconvulsive therapy in unipolar non-psychotic refractory depression: a randomized, single-blind study.* International Journal of Neuropsychopharmacology, 2006. **9**(6): p. 667-676.
- 1237. Loo, C.K. and P.B. Mitchell, A review of the efficacy of transcranial magnetic stimulation (TMS) treatment for depression, and current and future strategies to optimize efficacy. Journal of affective disorders, 2005. 88(3): p. 255-267.
- 1238. Wajdik, C., et al., *No Change in Neuropsychological Functioning After Receiving Repetitive Transcranial Magnetic Stimulation (TMS) Treatment for Major Depression.* The journal of ECT, 2014. **30**(4): p. 320.
- 1239. Pallanti, S., et al., Unilateral low frequency versus sequential bilateral repetitive transcranial magnetic stimulation: is simpler better for treatment of resistant depression? Neuroscience, 2010. **167**(2): p. 323-8.
- 1240. Galletly, C., et al., A randomized trial comparing repetitive transcranial magnetic stimulation given 3 days/week and 5 days/week for the treatment of major depression: is efficacy related to the duration of treatment or the number of treatments? Psychological medicine, 2012. **42**(5): p. 981-988.
- 1241. Eranti, S., et al., A randomized, controlled trial with 6-month follow-up of repetitive transcranial magnetic stimulation and electroconvulsive therapy for severe depression. American Journal of Psychiatry, 2007. **164**(1): p. 73-81.
- 1242. Hansen, P.E.B., et al., *Low-frequency repetitive transcranial magnetic stimulation inferior to electroconvulsive therapy in treating depression.* The journal of ECT, 2011. **27**(1): p. 26-32.
- 1243. Koerselman, F., D.M. Laman, and M. Willems, *A 3-month, follow-up, randomized, placebo-controlled study of repetitive transcranial magnetic stimulation in depression.* The Journal of clinical psychiatry, 2004. **65**(10): p. 1323-1328.
- 1244. Levkovitz, Y., et al., *Deep transcranial magnetic stimulation over the prefrontal cortex: evaluation of antidepressant and cognitive effects in depressive patients.* Brain Stimulation: Basic, Translational, and Clinical Research in Neuromodulation, 2009. **2**(4): p. 188-200.
- 1245. Herbsman, T., et al., *More lateral and anterior prefrontal coil location is associated with better repetitive transcranial magnetic stimulation antidepressant response*. Biol Psychiatry, 2009. **66**(5): p. 509-15.

- 1246. Keshtkar, M., A. Ghanizadeh, and A. Firoozabadi, *Repetitive transcranial magnetic stimulation versus electroconvulsive therapy for the treatment of major depressive disorder, a randomized controlled clinical trial.* The journal of ECT, 2011. **27**(4): p. 310-314.
- 1247. Philip, N.S., et al., *Can medication free, treatment-resistant, depressed patients who initially respond to TMS be maintained off medications? A prospective, 12-month multisite randomized pilot study.* Brain Stimulation: Basic, Translational, and Clinical Research in Neuromodulation, 2016. **9**(2): p. 251-257.
- 1248. Triggs, W.J., et al., *Right and left dorsolateral pre-frontal rTMS treatment of refractory depression: a randomized, sham-controlled trial.* Psychiatry research, 2010. **178**(3): p. 467-474.
- 1249. McLoughlin, D.M., et al., *The clinical effectiveness and cost of repetitive transcranial magnetic stimulation versus electroconvulsive therapy in severe depression: a multicentre pragmatic randomised controlled trial and economic analysis.* Health technology assessment (Winchester, England), 2007. **11**(24): p. 1-54.
- 1250. Chistyakov, A.V., et al., *Effect of electroconvulsive therapy on cortical excitability in patients with major depression: a transcranial magnetic stimulation study.* Clin Neurophysiol, 2005. **116**(2): p. 386-92.
- 1251. Rosenquist, P.B., et al., *What predicts patients' expressed likelihood of choosing electroconvulsive therapy as a future treatment option?* The journal of ECT, 2006. **22**(1): p. 33-37.
- 1252. U.S. Food and Drug Administration. *Brainsway Deep Transcranial Magnetic Stimulation System*. 2018; Available from: <u>https://www.accessdata.fda.gov/cdrh\_docs/pdf17/DEN170078.pdf</u>.
- 1253. Fitzgerald, P.B., et al., A randomized trial of unilateral and bilateral prefrontal cortex transcranial magnetic stimulation in treatment-resistant major depression. Psychol Med, 2011. **41**(6): p. 1187-96.
- 1254. Bewernick, B.H., et al., Long-term effects of nucleus accumbens deep brain stimulation in treatmentresistant depression: evidence for sustained efficacy. Neuropsychopharmacology, 2012. **37**(9): p. 1975.
- 1255. Puigdemont, D., et al., A randomized double-blind crossover trial of deep brain stimulation of the subcallosal cingulate gyrus in patients with treatment-resistant depression: a pilot study of relapse prevention. Journal of psychiatry & neuroscience: JPN, 2015. **40**(4): p. 224.
- 1256. Holtzheimer, P.E., et al., *Subcallosal cingulate deep brain stimulation for treatment-resistant unipolar and bipolar depression.* Archives of general psychiatry, 2012. **69**(2): p. 150-158.
- 1257. Ramasubbu, R., et al., *Double-blind optimization of subcallosal cingulate deep brain stimulation for treatment-resistant depression: a pilot study.* Journal of psychiatry & neuroscience: JPN, 2013. **38**(5): p. 325.
- 1258. Berlim, M.T., et al., *Effectiveness and acceptability of deep brain stimulation (DBS) of the subgenual cingulate cortex for treatment-resistant depression: a systematic review and exploratory meta-analysis.* Journal of affective disorders, 2014. **159**: p. 31-38.
- 1259. Fitzgerald, P.B. and R.A. Segrave, *Deep brain stimulation in mental health: Review of evidence for clinical efficacy.* Australian & New Zealand Journal of Psychiatry, 2015. **49**(11): p. 979-993.
- 1260. Morishita, T., et al., *Deep brain stimulation for treatment-resistant depression: systematic review of clinical outcomes.* Neurotherapeutics, 2014. **11**(3): p. 475-484.
- 1261. Mosley, P.E., R. Marsh, and A. Carter, *Deep brain stimulation for depression: Scientific issues and future directions.* Australian & New Zealand Journal of Psychiatry, 2015. **49**(11): p. 967-978.

- 1262. Naesström, M., P. Blomstedt, and O. Bodlund, *A systematic review of psychiatric indications for deep brain stimulation, with focus on major depressive and obsessive-compulsive disorder.* Nordic Journal of Psychiatry, 2016. **70**(7): p. 483-491.
- 1263. Sun, Y., et al., *Deep brain stimulation modulates gamma oscillations and theta–gamma coupling in treatment resistant depression*. Brain Stimulation: Basic, Translational, and Clinical Research in Neuromodulation, 2015. **8**(6): p. 1033-1042.
- 1264. Bergfeld, I.O., et al., *Deep Brain Stimulation of the Ventral Anterior Limb of the Internal Capsule for Treatment-Resistant Depression: A Randomized Clinical Trial.* JAMA Psychiatry, 2016. **73**(5): p. 456-64.
- 1265. Dougherty, D.D., et al., A Randomized Sham-Controlled Trial of Deep Brain Stimulation of the Ventral Capsule/Ventral Striatum for Chronic Treatment-Resistant Depression. Biol Psychiatry, 2015. **78**(4): p. 240-8.
- 1266. Rush, A.J., et al., *Vagus nerve stimulation for treatment-resistant depression: a randomized, controlled acute phase trial.* Biological psychiatry, 2005. **58**(5): p. 347-354.
- 1267. Rush, A.J., et al., *Effects of 12 months of vagus nerve stimulation in treatment-resistant depression: a naturalistic study.* Biological psychiatry, 2005. **58**(5): p. 355-363.
- 1268. Aaronson, S.T., et al., *Vagus nerve stimulation therapy randomized to different amounts of electrical charge for treatment-resistant depression: acute and chronic effects.* Brain Stimulation: Basic, Translational, and Clinical Research in Neuromodulation, 2013. **6**(4): p. 631-640.
- 1269. Nierenberg, A.A., et al., *Vagus nerve stimulation: 2-year outcomes for bipolar versus unipolar treatmentresistant depression*. Biological psychiatry, 2008. **64**(6): p. 455-460.
- 1270. Martin, J. and E. Martin-Sanchez, *Systematic review and meta-analysis of vagus nerve stimulation in the treatment of depression: variable results based on study designs.* European Psychiatry, 2012. **27**(3): p. 147-155.
- 1271. Andrade, P., et al., *Neurostimulatory and ablative treatment options in major depressive disorder: a systematic review*. Acta neurochirurgica, 2010. **152**(4): p. 565-577.
- 1272. Daban, C., et al., Safety and efficacy of Vagus Nerve Stimulation in treatment-resistant depression. A systematic review. Journal of affective disorders, 2008. **110**(1): p. 1-15.
- 1273. Müller, H.H., et al., Vagus Nerve Stimulation (VNS) and Other Augmentation Strategies for Therapy-Resistant Depression (TRD): Review of the Evidence and Clinical Advice for Use. Frontiers in neuroscience, 2018. **12**: p. 239.
- 1274. Folkerts, H., et al., *Electroconvulsive therapy vs. paroxetine in treatment-resistant depression—a randomized study.* Acta Psychiatrica Scandinavica, 1997. **96**(5): p. 334-342.
- 1275. Mayur, P.M., et al., *Discontinuation of antidepressant drugs during electroconvulsive therapy: a controlled study.* Journal of affective disorders, 2000. **58**(1): p. 37-41.
- 1276. Sackeim, H.A., et al., *A prospective, randomized, double-blind comparison of bilateral and right unilateral electroconvulsive therapy at different stimulus intensities.* Archives of General Psychiatry, 2000. **57**(5): p. 425-434.

- 1277. Birkenhäger, T., et al., *Imipramine is effective in preventing relapse in electroconvulsive therapy-responsive depressed inpatients with prior pharmacotherapy treatment failure: a randomized, placebo-controlled trial.* The Journal of clinical psychiatry, 2006. **67**(2): p. 263-268.
- 1278. Knapp, M., et al., *Cost-effectiveness of transcranial magnetic stimulation vs. electroconvulsive therapy for severe depression: a multi-centre randomised controlled trial.* Journal of affective disorders, 2008. **109**(3): p. 273-285.
- 1279. Loo, C.K., et al., *Neuropsychological and mood effects of ketamine in electroconvulsive therapy: a randomised controlled trial.* Journal of affective disorders, 2012. **142**(1): p. 233-240.
- 1280. Jelovac, A., E. Kolshus, and D.M. McLoughlin, *Relapse following successful electroconvulsive therapy for major depression: a meta-analysis.* Neuropsychopharmacology, 2013. **38**(12): p. 2467.
- 1281. Brown, E.D., et al., *Efficacy of continuation/maintenance electroconvulsive therapy for the prevention of recurrence of a major depressive episode in adults with unipolar depression: a systematic review.* The journal of ECT, 2014. **30**(3): p. 195-202.
- 1282. Kellner, C., et al., *A systematic review of left unilateral electroconvulsive therapy.* Acta Psychiatrica Scandinavica, 2017.
- 1283. Geretsegger, C., et al., *Propofol and methohexital as anesthetic agents for electroconvulsive therapy: a randomized, double-blind comparison of electroconvulsive therapy seizure quality, therapeutic efficacy, and cognitive performance.* The journal of ECT, 2007. **23**(4): p. 239-243.
- 1284. Sackeim, H.A., et al., *Continuation pharmacotherapy in the prevention of relapse following electroconvulsive therapy: a randomized controlled trial.* Jama, 2001. **285**(10): p. 1299-1307.
- 1285. Bjølseth, T.M., et al., *Clinical efficacy of formula-based bifrontal versus right unilateral electroconvulsive therapy (ECT) in the treatment of major depression among elderly patients: a pragmatic, randomized, assessor-blinded, controlled trial.* Journal of affective disorders, 2015. **175**: p. 8-17.
- 1286. Mayur, P., K. Byth, and A. Harris, *Acute antidepressant effects of right unilateral ultra-brief ECT: a double-blind randomised controlled trial.* Journal of affective disorders, 2013. **149**(1): p. 426-429.
- 1287. Stoppe, A., et al., *Fixed high-dose electroconvulsive therapy in the elderly with depression: a double-blind, randomized comparison of efficacy and tolerability between unilateral and bilateral electrode placement.* The journal of ECT, 2006. **22**(2): p. 92-99.
- 1288. Quante, A., et al., *Effects of 3 different stimulus intensities of ultrabrief stimuli in right unilateral electroconvulsive therapy in major depression: a randomized, double-blind pilot study.* Journal of Psychiatric Research, 2011. **45**(2): p. 174-178.
- 1289. Purtuloglu, T., et al., *Effect of propofol versus sodium thiopental on electroconvulsive therapy in major depressive disorder: a randomized double-blind controlled clinical trial.* The journal of ECT, 2013. **29**(1): p. 37-40.
- 1290. Brunoni, A.R., et al., *Trial of electrical direct-current therapy versus escitalopram for depression*. New England Journal of Medicine, 2017. **376**(26): p. 2523-2533.
- 1291. Coleman, E.A., et al., *Subjective memory complaints prior to and following electroconvulsive therapy*. Biological Psychiatry, 1996. **39**(5): p. 346-356.

- 1292. Eschweiler, G.W., et al., *Clinical efficacy and cognitive side effects of bifrontal versus right unilateral electroconvulsive therapy (ECT): a short-term randomised controlled trial in pharmaco-resistant major depression.* Journal of affective disorders, 2007. **101**(1): p. 149-157.
- 1293. Bauer, J., et al., *Comparison of propofol and thiopental as anesthetic agents for electroconvulsive therapy: a randomized, blinded comparison of seizure duration, stimulus charge, clinical effect, and cognitive side effects.* The Journal of ECT, 2009. **25**(2): p. 85-90.
- 1294. Freeman, C., J. Basson, and A. Crighton, *Double-blind controlled trial of electroconvulsive therapy (ECT) and simulated ECT in depressive illness*. The Lancet, 1978. **311**(8067): p. 738-740.
- 1295. Dybedal, G.S., et al., Cognitive effects of bifrontal versus right unilateral electroconvulsive therapy in the treatment of major depression in elderly patients: a randomized, controlled trial. The Journal of ECT, 2016. 32(3): p. 151-158.
- 1296. Sackeim, H.A., et al., *Effects of stimulus intensity and electrode placement on the efficacy and cognitive effects of electroconvulsive therapy*. N Engl J Med, 1993. **328**(12): p. 839-46.
- 1297. Thiery, M., Clinical Trial of the Treatment of Depressive Illness. Report To The Medical Research Council By Its Clinical Psychiatry Committee. Br Med J, 1965. 1(5439): p. 881-6.
- 1298. Bailine, S., et al., *Electroconvulsive therapy is equally effective in unipolar and bipolar depression*. Acta Psychiatrica Scandinavica, 2010. **121**(6): p. 431-436.
- 1299. Navarro, V., et al., *Continuation/maintenance treatment with nortriptyline versus combined nortriptyline and ECT in late-life psychotic depression: a two-year randomized study.* The American Journal of Geriatric Psychiatry, 2008. **16**(6): p. 498-505.
- 1300. Brunoni, A.R., et al., *The sertraline vs electrical current therapy for treating depression clinical study: results from a factorial, randomized, controlled trial.* JAMA psychiatry, 2013. **70**(4): p. 383-391.
- 1301. Mohagheghi, A., et al., *Preventive effect of liothyronine on electroconvulsive therapy-induced memory deficit in patients with major depressive disorder: A double-blind controlled clinical trial.* BioMed research international, 2015. **2015**.
- 1302. Arfwidsson, L., et al., *Chlorpromazine And The Anti-Depressive Efficacy Of Electroconvulsive Therapy*. Acta Psychiatrica Scandinavica, 1973. **49**(5): p. 580-587.
- 1303. Abdollahi, M.H., et al., Effect of etomidate versus thiopental on major depressive disorder in electroconvulsive therapy, a randomized double-blind controlled clinical trial. The journal of ECT, 2012. 28(1): p. 10-13.
- 1304. Gangadhar, B., R. Kapur, and S. Kalyanasundaram, *Comparison of electroconvulsive therapy with imipramine in endogenous depression: a double blind study.* The British Journal of Psychiatry, 1982. **141**(4): p. 367-371.
- 1305. Valiengo, L., et al., *The sertraline versus electrical current therapy for treating depression clinical study (select-TDCS): results of the crossover and follow-up phases.* Depression and anxiety, 2013. **30**(7): p. 646-653.
- 1306. Chen, J.J., et al., *Comparative efficacy and acceptability of electroconvulsive therapy versus repetitive transcranial magnetic stimulation for major depression: A systematic review and multiple-treatments meta-analysis.* Behav Brain Res, 2017. **320**: p. 30-36.

- 1307. Dunne, R.A. and D.M. McLoughlin, Systematic review and meta-analysis of bifrontal electroconvulsive therapy versus bilateral and unilateral electroconvulsive therapy in depression. The World Journal of Biological Psychiatry, 2012. **13**(4): p. 248-258.
- 1308. Haq, A.U., et al., *Response of depression to electroconvulsive therapy: a meta-analysis of clinical predictors*. 2015.
- 1309. Janicak, P.G., et al., *Efficacy of ECT: a meta-analysis*. The American journal of psychiatry, 1985.
- 1310. Kellner, C.H., et al., *Depression severity in electroconvulsive therapy (ECT) versus pharmacotherapy trials.* The journal of ECT, 2015. **31**(1): p. 31-33.
- 1311. Kho, K.H., et al., *A meta-analysis of electroconvulsive therapy efficacy in depression.* The journal of ECT, 2003. **19**(3): p. 139-147.
- 1312. McClintock, S.M., et al., A systematic review of the combined use of electroconvulsive therapy and psychotherapy for depression. The journal of ECT, 2011. **27**(3): p. 236.
- 1313. Pagnin, D., et al., *Efficacy of ECT in depression: a meta-analytic review*. Focus, 2008. **6**(1): p. 155-162.
- 1314. Ren, J., et al., *Repetitive transcranial magnetic stimulation versus electroconvulsive therapy for major depression: a systematic review and meta-analysis.* Progress in Neuro-Psychopharmacology and Biological Psychiatry, 2014. **51**: p. 181-189.
- 1315. van Schaik, A.M., et al., *Efficacy and safety of continuation and maintenance electroconvulsive therapy in depressed elderly patients: a systematic review.* The American Journal of Geriatric Psychiatry, 2012. **20**(1): p. 5-17.
- 1316. Semkovska, M. and D.M. McLoughlin, *Objective cognitive performance associated with electroconvulsive therapy for depression: a systematic review and meta-analysis.* Biological psychiatry, 2010. **68**(6): p. 568-577.
- 1317. Stek, M., W. Hoogendijk, and A. Beekman, *Electroconvulsive therapy for the depressed elderly*. The Cochrane Library, 2003.
- 1318. Tor, P.-C., et al., A Systematic Review and Meta-Analysis of Brief Versus Ultrabrief Right Unilateral Electroconvulsive Therapy for Depression. 2015.
- 1319. Group, U.E.R., *Efficacy and safety of electroconvulsive therapy in depressive disorders: a systematic review and meta-analysis.* Lancet, 2003. **361**(9360): p. 799-808.
- 1320. Sobis, J., et al., *Therapeutic efficacy assessment of weak variable magnetic fields with low value of induction in patients with drug-resistant depression.* J Affect Disord, 2010. **123**(1-3): p. 321-6.
- 1321. Shafi, M., A.P. Stern, and A. Pascual-Leone, *Adding low-field magnetic stimulation to noninvasive electromagnetic neuromodulatory therapies.* Biol Psychiatry, 2014. **76**(3): p. 170-1.
- 1322. van Belkum, S.M., et al., *Treatment of depression with low-strength transcranial pulsed electromagnetic fields: A mechanistic point of view.* Prog Neuropsychopharmacol Biol Psychiatry, 2016. **71**: p. 137-43.
- 1323. Martiny, K., M. Lunde, and P. Bech, *Transcranial low voltage pulsed electromagnetic fields in patients with treatment-resistant depression*. Biol Psychiatry, 2010. **68**(2): p. 163-9.

- 1324. Couturier, J.L., *Efficacy of rapid-rate repetitive transcranial magnetic stimulation in the treatment of depression: a systematic review and meta-analysis.* J Psychiatry Neurosci, 2005. **30**(2): p. 83-90.
- 1325. Straaso, B., et al., *Dose-remission of pulsating electromagnetic fields as augmentation in therapy-resistant depression: a randomized, double-blind controlled study.* Acta Neuropsychiatr, 2014. **26**(5): p. 272-9.
- 1326. U.S. Food and Drug Administration. *MAUDE Adverse Event Report: Neuronetics Inc. Neurostar TMS System Transcranial Magnetic Stimulation System*. 2009; Available from: <u>https://www.accessdata.fda.gov/scripts/cdrh/cfdocs/cfmaude/detail.cfm?mdrfoi\_id=1566922</u>.
- 1327.
   U.S. Food and Drug Administration. MAUDE Adverse Event Report: Neuronetics, Inc. Neurostar TMS Therapy

   System
   Transcranial
   Magnetic
   Stimulator.
   2011;
   Available
   from:

   https://www.accessdata.fda.gov/scripts/cdrh/cfdocs/cfMAUDE/detail.cfm?mdrfoi
   id=2227082
- 1328. FDA. *Class 2 Device Recall NeuroStar TMS Therapy System/SenStar Treatment Link*. 2009; Available from: <u>https://www.accessdata.fda.gov/scripts/cdrh/cfdocs/cfres/res.cfm?id=81035</u>.
- 1329. Rohan, M.L., et al., *Rapid mood-elevating effects of low field magnetic stimulation in depression*. Biol Psychiatry, 2014. **76**(3): p. 186-93.
- 1330. Finzi, E. and N.E. Rosenthal, *Treatment of depression with onabotulinumtoxinA: a randomized, double-blind, placebo controlled trial.* Journal of psychiatric research, 2014. **52**: p. 1-6.
- 1331. Wollmer, M.A., et al., *Facing depression with botulinum toxin: a randomized controlled trial*. Journal of psychiatric research, 2012. **46**(5): p. 574-581.
- 1332. Wollmer, M.A., et al., Agitation predicts response of depression to botulinum toxin treatment in a randomized controlled trial. Frontiers in psychiatry, 2014. **5**: p. 36.
- 1333. Magid, M., et al., *Treatment of major depressive disorder using botulinum toxin A: a 24-week randomized, double-blind, placebo-controlled study.* The Journal of clinical psychiatry, 2014. **75**(8): p. 837-844.
- 1334. Magid, M., et al., *Treating depression with botulinum toxin: a pooled analysis of randomized controlled trials*. Pharmacopsychiatry, 2015. **25**(06): p. 205-210.
- 1335. Parsaik, A.K., et al., *Role of botulinum toxin in depression*. Journal of Psychiatric Practice<sup>®</sup>, 2016. **22**(2): p. 99-110.
- 1336. Mukaino, Y., et al., *The effectiveness of acupuncture for depression–a systematic review of randomised controlled trials.* Acupuncture in Medicine, 2005. **23**(2): p. 70-76.
- 1337. Leo, R.J. and J.S.A. Ligot, *A systematic review of randomized controlled trials of acupuncture in the treatment of depression.* Journal of affective disorders, 2007. **97**(1): p. 13-22.
- 1338. Hollifield, M., et al., *Acupuncture for posttraumatic stress disorder: a randomized controlled pilot trial.* The Journal of nervous and mental disease, 2007. **195**(6): p. 504-513.
- 1339. Ling, F., et al., *Curative effect of acupuncture on quality of life in patient with depression: a clinical randomized single-blind placebo-controlled study.* Journal of Traditional Chinese Medicine, 2016. **36**(2): p. 151-159.
- 1340. Allen, J.J., et al., *Acupuncture for depression: a randomized controlled trial*. Journal of Clinical Psychiatry, 2006. **67**(11): p. 1665-1673.

- 1341. Wang, H., et al., *Is acupuncture beneficial in depression: a meta-analysis of 8 randomized controlled trials?* Journal of affective disorders, 2008. **111**(2): p. 125-134.
- 1342. Qu, S.-S., et al., A 6-week randomized controlled trial with 4-week follow-up of acupuncture combined with paroxetine in patients with major depressive disorder. Journal of psychiatric research, 2013. **47**(6): p. 726-732.
- 1343. Ernst, E., M.S. Lee, and T.-Y. Choi, *Acupuncture for depression? A systematic review of systematic reviews.* Evaluation & the health professions, 2011. **34**(4): p. 403-412.
- 1344. Schroer, S. and J. Adamson, *Acupuncture for depression: a critique of the evidence base.* CNS neuroscience & therapeutics, 2011. **17**(5): p. 398-410.
- 1345. Smith, C.A., P.P. Hay, and H. MacPherson, *Acupuncture for depression*. The Cochrane Library, 2010.
- 1346. Coelho, H., K. Boddy, and E. Ernst, *Massage therapy for the treatment of depression: a systematic review.* International journal of clinical practice, 2008. **62**(2): p. 325-333.
- 1347. Hou, W.-H., et al., *Treatment effects of massage therapy in depressed people: a meta-analysis.* Journal of Clinical Psychiatry, 2010. **71**(7): p. 894.
- 1348. Field, T., et al., *Alleviating posttraumatic stress in children following Hurricane Andrew*. Journal of Applied Developmental Psychology, 1996. **17**(1): p. 37-50.
- 1349. Onozawa, K., et al., Infant massage improves mother–infant interaction for mothers with postnatal depression. Journal of affective disorders, 2001. **63**(1): p. 201-207.
- 1350. Field, T., M. Diego, and M. Hernandez-Reif, *Massage therapy research*. Developmental Review, 2007. **27**(1): p. 75-89.
- 1351. Simon, G.E., et al., *Mental health visits to complementary and alternative medicine providers*. General hospital psychiatry, 2004. **26**(3): p. 171-177.
- 1352. Yang, Y.P., C.J. Wang, and J.J. Wang, *Effect of aromatherapy massage on agitation and depressive mood in individuals with dementia.* Journal of gerontological nursing, 2016. **42**(9): p. 38-46.
- 1353. Lee, M.S., et al., Aromatherapy for health care: an overview of systematic reviews. Maturitas, 2012. **71**(3): p. 257-260.
- 1354. Han, S.-H., et al., *Effect of aromatherapy on symptoms of dysmenorrhea in college students: A randomized placebo-controlled clinical trial.* Journal of Alternative & Complementary Medicine, 2006. **12**(6): p. 535-541.
- 1355. van der Watt, G., J. Laugharne, and A. Janca, *Complementary and alternative medicine in the treatment of anxiety and depression*. Current opinion in psychiatry, 2008. **21**(1): p. 37-42.
- 1356. Vitinius, F., et al., *Feasibility of an interval, inspiration-triggered nocturnal odorant application by a novel device: a patient-blinded, randomised crossover, pilot trial on mood and sleep quality of depressed female inpatients.* European Archives of Oto-Rhino-Laryngology, 2014. **271**(9): p. 2443-2454.
- 1357. Lemon, K., *An assessment of treating depression and anxiety with aromatherapy*. International journal of aromatherapy, 2004. **14**(2): p. 63-69.

- 1358. Lee, T., et al., Spectral properties of phototherapy for seasonal affective disorder: a meta-analysis. Acta Psychiatrica Scandinavica, 1997. **96**(2): p. 117-121.
- 1359. Lee, T. and C. Chan, *Dose-response relationship of phototherapy for seasonal affective disorder: a metaanalysis.* Acta Psychiatrica Scandinavica, 1999. **99**(5): p. 315-323.
- 1360. Even, C., et al., *Efficacy of light therapy in nonseasonal depression: a systematic review*. Journal of affective disorders, 2008. **108**(1): p. 11-23.
- 1361. Golden, R.N., et al., *The efficacy of light therapy in the treatment of mood disorders: a review and metaanalysis of the evidence.* American Journal of Psychiatry, 2005. **162**(4): p. 656-662.
- 1362. Nussbaumer, B., et al., Light therapy for preventing seasonal affective disorder. The Cochrane Library, 2015.
- 1363. Mårtensson, B., et al., *Bright white light therapy in depression: a critical review of the evidence*. Journal of affective disorders, 2015. **182**: p. 1-7.
- 1364. Lam, R.W., et al., *The Can-SAD study: a randomized controlled trial of the effectiveness of light therapy and fluoxetine in patients with winter seasonal affective disorder*. American Journal of Psychiatry, 2006. **163**(5): p. 805-812.
- 1365. Michalak, E.E., et al., *Quality of life as an outcome indicator in patients with seasonal affective disorder: results from the Can-SAD study.* Psychological medicine, 2007. **37**(5): p. 727-736.
- 1366. Enns, M.W., et al., *Personality and seasonal affective disorder: Results from the CAN-SAD study.* Journal of affective disorders, 2006. **93**(1): p. 35-42.
- 1367. Lam, R.W., et al., *Efficacy of bright light treatment, fluoxetine, and the combination in patients with nonseasonal major depressive disorder: a randomized clinical trial.* JAMA psychiatry, 2016. **73**(1): p. 56-63.
- 1368. Martiny, K., *Adjunctive bright light in non-seasonal major depression*. Acta Psychiatrica Scandinavica, 2004. **110**(s425): p. 7-28.
- 1369. Martiny, K., et al., Adjunctive bright light in non-seasonal major depression: results from patient-reported symptom and well-being scales. Acta Psychiatrica Scandinavica, 2005. **111**(6): p. 453-459.
- 1370. Martiny, K., et al., Adjunctive bright light in non-seasonal major depression: results from clinician-rated depression scales. Acta Psychiatrica Scandinavica, 2005. **112**(2): p. 117-125.
- 1371. Ruhrmann, S., et al., *Effects of fluoxetine versus bright light in the treatment of seasonal affective disorder*. Psychological Medicine, 1998. **28**(4): p. 923-933.
- 1372. Lieverse, R., et al., Bright light treatment in elderly patients with nonseasonal major depressive disorder: a randomized placebo-controlled trial. Archives of General Psychiatry, 2011. **68**(1): p. 61-70.
- 1373. Chojnacka, M., et al., *A sham-controlled randomized trial of adjunctive light therapy for non-seasonal depression.* Journal of affective disorders, 2016. **203**: p. 1-8.
- 1374. Strong, R.E., et al., Narrow-band blue-light treatment of seasonal affective disorder in adults and the influence of additional nonseasonal symptoms. Depression and anxiety, 2009. **26**(3): p. 273-278.
- 1375. Martiny, K., et al., *The lack of sustained effect of bright light, after discontinuation, in non-seasonal major depression*. Psychol Med, 2006. **36**(9): p. 1247-52.

- 1376. Jurvelin, H., et al., *Transcranial bright light treatment via the ear canals in seasonal affective disorder: a randomized, double-blind dose-response study.* BMC psychiatry, 2014. **14**(1): p. 288.
- 1377. Joffe, R.T., et al., Light visor treament for seasonal affective disorder: A multicenter study. Psychiatry research, 1993. 46(1): p. 29-39.
- 1378. Levitt, A., R. Joffe, and E. King, *Dim versus bright red (light-emitting diode) light in the treatment of seasonal affective disorder*. Acta Psychiatrica Scandinavica, 1994. **89**(5): p. 341-345.
- 1379. Tsai, Y.F., et al., *The effects of light therapy on depressed elders*. International Journal of Geriatric Psychiatry, 2004. **19**(6): p. 545-548.
- 1380. Lam, R.W., et al., *The effects of ultraviolet-A wavelengths in light therapy for seasonal depression*. Journal of Affective Disorders, 1992. **24**(4): p. 237-243.
- 1381. Rosenthal, N.E., et al., A multicenter study of the light visor for seasonal affective disorder: no difference in efficacy found between two different intensities. Neuropsychopharmacology, 1993. **8**(2): p. 151.
- 1382. Teicher, M.H., et al., *The phototherapy light visor: more to it than meets the eye.* The American journal of psychiatry, 1995. **152**(8): p. 1197.
- 1383. Kohno, K., et al., *Postcomparison of [18F]-fluorodeoxyglucose uptake in the brain after short-term bright light exposure and no intervention*. Acta Psychiatrica Scandinavica, 2016. **134**(1): p. 65-72.
- 1384. Rastad, C., J. Ulfberg, and P. Lindberg, *Light room therapy effective in mild forms of seasonal affective disorder—a randomised controlled study.* Journal of Affective Disorders, 2008. **108**(3): p. 291-296.
- 1385. Eastman, C.I., et al., *Bright light treatment of winter depression: a placebo-controlled trial*. Archives of general psychiatry, 1998. **55**(10): p. 883-889.
- 1386. Terman, M., J.S. Terman, and D.C. Ross, *A controlled trial of timed bright light and negative air ionization for treatment of winter depression*. Archives of general psychiatry, 1998. **55**(10): p. 875-882.
- 1387. Kripke, D.F., et al., *Controlled trial of bright light for nonseasonal major depressive disorders*. Biological Psychiatry, 1992. **31**(2): p. 119-134.
- 1388. Kragh, M., et al., *Wake and light therapy for moderate-to-severe depression–a randomized controlled trial.* Acta Psychiatrica Scandinavica, 2017. **136**(6): p. 559-570.
- 1389. Özdemir, P.G., et al., *Comparison of venlafaxine alone versus venlafaxine plus bright light therapy combination for severe major depressive disorder.* The Journal of clinical psychiatry, 2015. **76**(5): p. e645-54.
- 1390. Avery, D., et al., Bright light therapy of subsyndromal seasonal affective disorder in the workplace: morning vs. afternoon exposure. Acta Psychiatrica Scandinavica, 2001. **103**(4): p. 267-274.
- 1391. Avery, D.H., et al., *Dawn simulation and bright light in the treatment of SAD: a controlled study*. Biological psychiatry, 2001. **50**(3): p. 205-216.
- 1392. Avery, D.H., et al., *Is dawn simulation effective in ameliorating the difficulty awakening in seasonal affective disorder associated with hypersomnia?* Journal of affective disorders, 2002. **69**(1): p. 231-236.

- 1393. Michalon, M., G.A. Eskes, and C.C. Mate-Kole, *Effects of light therapy on neuropsychological function and mood in seasonal affective disorder*. Journal of Psychiatry and Neuroscience, 1997. **22**(1): p. 19.
- 1394. Maratos, A., et al., *Music therapy for depression*. The Cochrane Library, 2008.
- 1395. Asher, G.N., et al., *Comparative Benefits and Harms of Complementary and Alternative Medicine Therapies* for Initial Treatment of Major Depressive Disorder: Systematic Review and Meta-Analysis. The Journal of Alternative and Complementary Medicine, 2017. **23**(12): p. 907-919.
- 1396. Gold, C., et al., *Music therapy or music medicine?* Psychotherapy and psychosomatics, 2011. **80**(5): p. 304-304.
- 1397. Huang, C.Y., Y.M. Hsieh, and H.L. Lai, *Effect of Stimulative and Sedative Music Videos on Depressive Symptoms and Physiological Relaxation in Older Adults: A Pilot Study.* Research in gerontological nursing, 2016. **9**(5): p. 233-242.
- 1398. Beccaloni, A.M., *The medicine of music: a systematic approach for adoption into perianesthesia practice.* Journal of PeriAnesthesia Nursing, 2011. **26**(5): p. 323-330.
- 1399. Chan, M.F., Z.Y. Wong, and N. Thayala, *The effectiveness of music listening in reducing depressive symptoms in adults: a systematic review.* Complementary therapies in medicine, 2011. **19**(6): p. 332-348.
- 1400. Steenhuis, L.A., et al., *Treating depressive symptoms in psychosis: A network meta-analysis on the effects of non-verbal therapies.* PloS one, 2015. **10**(10): p. e0140637.
- 1401. Pauwels, E.K., et al., Mozart, music and medicine. Medical Principles and Practice, 2014. 23(5): p. 403-412.
- 1402. Howland, R.H., *Hey Mister Tambourine Man, Play a Drug for Me: Music as Medication.* Journal of psychosocial nursing and mental health services, 2016. **54**(12): p. 23-27.
- 1403. Erkkilä, J., et al., *Individual music therapy for depression: randomised controlled trial.* The British journal of psychiatry, 2011. **199**(2): p. 132-139.
- 1404. Fachner, J., C. Gold, and J. Erkkilä, *Music therapy modulates fronto-temporal activity in rest-EEG in depressed clients.* Brain topography, 2013. **26**(2): p. 338-354.
- 1405. Chan, M.F., et al., *Effect of music on depression levels and physiological responses in community-based older adults*. International Journal of Mental Health Nursing, 2009. **18**(4): p. 285-294.
- 1406. Castillo-Perez, S., et al., *Effects of music therapy on depression compared with psychotherapy*. The Arts in Psychotherapy, 2010. **37**(5): p. 387-390.
- 1407. Lai, Y.-M., *Effects of music listening on depressed women in Taiwan*. Issues in Mental Health Nursing, 1999. **20**(3): p. 229-246.
- 1408. Asnis, G.M., et al., *Zolpidem for persistent insomnia in SSRI-treated depressed patients*. The Journal of clinical psychiatry, 1999. **60**(10): p. 668-676.
- 1409. Bélanger, L., et al., *Impact of comorbid anxiety and depressive disorders on treatment response to cognitive behavior therapy for insomnia.* Journal of consulting and clinical psychology, 2016. **84**(8): p. 659.

- 1410. Ashworth, D.K., et al., A randomized controlled trial of cognitive behavioral therapy for insomnia: an effective treatment for comorbid insomnia and depression. Journal of counseling psychology, 2015. **62**(2): p. 115.
- 1411. Blom, K., et al., Internet treatment addressing either insomnia or depression, for patients with both diagnoses: a randomized trial. Sleep, 2015. **38**(2): p. 267-277.
- 1412. Kerstin Blom, L., et al., *Three-Year Follow-Up Comparing Cognitive Behavioral Therapy for Depression to Cognitive Behavioral Therapy for Insomnia, for Patients With Both Diagnoses.* 2017.
- 1413. Carney, C.E., et al., *Cognitive behavioral insomnia therapy for those with insomnia and depression: a randomized controlled clinical trial.* Sleep, 2017. **40**(4): p. zsx019.
- 1414. Manber, R., et al., *Cognitive behavioral therapy for insomnia enhances depression outcome in patients with comorbid major depressive disorder and insomnia*. Sleep, 2008. **31**(4): p. 489-495.
- 1415. Manber, R., et al., *Efficacy of Cognitive-Behavioral Therapy for Insomnia Combined With Antidepressant Pharmacotherapy in Patients With Comorbid Depression and Insomnia: A Randomized Controlled Trial.* The Journal of clinical psychiatry, 2016. **77**(10): p. e1316-e1323.
- 1416. Pigeon, W.R., et al., *Brief cognitive behavioral therapy for insomnia delivered to depressed veterans receiving primary care services: a pilot study.* Journal of affective disorders, 2017. **217**: p. 105-111.
- 1417. Shimodera, S., et al., *Change in quality of life after brief behavioral therapy for insomnia in concurrent depression: analysis of the effects of a randomized controlled trial.* Journal of clinical sleep medicine: JCSM: official publication of the American Academy of Sleep Medicine, 2014. **10**(4): p. 433.
- 1418. Wagley, J., et al., *Effectiveness of abbreviated CBT for insomnia in psychiatric outpatients: sleep and depression outcomes.* Journal of clinical psychology, 2013. **69**(10): p. 1043-1055.
- 1419. Norell-Clarke, A., et al., *Group cognitive behavioural therapy for insomnia: effects on sleep and depressive symptomatology in a sample with comorbidity.* Behaviour research and therapy, 2015. **74**: p. 80-93.
- 1420. Thorndike, F.P., et al., A randomized controlled trial of an internet intervention for adults with insomnia: effects on comorbid psychological and fatigue symptoms. Journal of clinical psychology, 2013. **69**(10): p. 1078-1093.
- 1421. Watanabe, N., et al., Safety reporting and adverse-event profile of mirtazapine described in randomized controlled trials in comparison with other classes of antidepressants in the acute-phase treatment of adults with depression. CNS drugs, 2010. **24**(1): p. 35-53.
- 1422. Fava, M., et al., Acute efficacy of fluoxetine versus sertraline and paroxetine in major depressive disorder including effects of baseline insomnia. Journal of clinical psychopharmacology, 2002. **22**(2): p. 137-147.
- 1423. Fava, M., et al., Improved insomnia symptoms and sleep-related next-day functioning in patients with comorbid major depressive disorder and insomnia following concomitant zolpidem extended-release 12.5 mg and escitalopram treatment: a randomized controlled trial. The Journal of clinical psychiatry, 2011. 72(7): p. 914-928.
- 1424. Kaynak, H., et al., *The effects of trazodone on sleep in patients treated with stimulant antidepressants*. Sleep Medicine, 2004. **5**(1): p. 15-20.

- 1425. Krystal, A., et al., *Evaluation of eszopiclone discontinuation after cotherapy with fluoxetine for insomnia with coexisting depression.* Journal of Clinical Sleep Medicine, 2007. **3**(01): p. 48-55.
- 1426. McCall, W.V., et al., *Treatment of insomnia in depressed insomniacs: effects on health-related quality of life, objective and self-reported sleep, and depression.* Journal of clinical sleep medicine: JCSM: official publication of the American Academy of Sleep Medicine, 2010. **6**(4): p. 322.
- 1427. Rush, A.J., et al., *Comparative effects of nefazodone and fluoxetine on sleep in outpatients with major depressive disorder*. Biological psychiatry, 1998. **44**(1): p. 3-14.
- 1428. Thase, M.E., et al., Differential effects of nefazodone and cognitive behavioral analysis system of psychotherapy on insomnia associated with chronic forms of major depression. The Journal of clinical psychiatry, 2002.
- 1429. Winokur, A., et al., *Comparative effects of mirtazapine and fluoxetine on sleep physiology measures in patients with major depression and insomnia*. The Journal of clinical psychiatry, 2003. **64**(10): p. 1224-1229.
- 1430. Stein, D.J. and A.G. Lopez, *Effects of escitalopram on sleep problems in patients with major depression or generalized anxiety disorder*. Advances in therapy, 2011. **28**(11): p. 1021-1037.
- 1431. Lemoine, P., C. Guilleminault, and E. Alvarez, *Improvement in subjective sleep in major depressive disorder with a novel antidepressant, agomelatine: randomized, double-blind comparison with venlafaxine.* Journal of Clinical Psychiatry, 2007. **68**(11): p. 1723-1732.
- 1432. Benedetti, F., et al., *Lormetazepam in depressive insomnia: new evidence of phase-response effects of benzodiazepines.* International clinical psychopharmacology, 2004. **19**(5): p. 311-317.
- 1433. Cohn, J.B., *Triazolam treatment of insomnia in depressed patients taking tricyclics*. The Journal of clinical psychiatry, 1983.
- 1434. Dominguez, R.A., et al., *Comparison of triazolam and placebo in the treatment of insomnia in depressed patients.* Current therapeutic research, 1984.
- 1435. Chung, K., et al., Acupuncture for persistent insomnia associated with major depressive disorder: a randomised controlled trial. Hong Kong Medical Journal, 2016.
- 1436. Dong, B., et al., *The efficacy of acupuncture for treating depression-related insomnia compared with a control group: a systematic review and meta-analysis.* BioMed Research International, 2017. **2017**.
- 1437. Huo, Z.-j., J. Guo, and D. Li, *Effects of acupuncture with meridian acupoints and three Annian acupoints on insomnia and related depression and anxiety state.* Chinese journal of integrative medicine, 2013. **19**(3): p. 187-191.
- 1438. Yeung, W.-F., et al., *Electroacupuncture for residual insomnia associated with major depressive disorder: a randomized controlled trial.* Sleep, 2011. **34**(6): p. 807-815.
- 1439. Combs, K., et al., Impact of sleep complaints and depression outcomes among participants in the standard medical intervention and long-term exercise study of exercise and pharmacotherapy for depression. The Journal of nervous and mental disease, 2014. **202**(2): p. 167-171.
- 1440. Zhang, J.-x., et al., *Mindfulness-based stress reduction for chronic insomnia in adults older than 75 years: a randomized, controlled, single-blind clinical trial.* Explore: The Journal of Science and Healing, 2015. **11**(3): p. 180-185.

- 1441. Lancee, J., et al., *Internet-delivered or mailed self-help treatment for insomnia? A randomized waiting-list controlled trial.* Behaviour research and therapy, 2012. **50**(1): p. 22-29.
- 1442. Quera-Salva, M.-A., et al., *Comparison of agomelatine and escitalopram on nighttime sleep and daytime condition and efficacy in major depressive disorder patients*. International clinical psychopharmacology, 2011. **26**(5): p. 252-262.
- 1443. Fava, M., et al., *Eszopiclone co-administered with fluoxetine in patients with insomnia coexisting with major depressive disorder*. Biological Psychiatry, 2006. **59**(11): p. 1052-1060.
- 1444. Watanabe, N., et al., Brief behavioral therapy for refractory insomnia in residual depression: an assessorblind, randomized controlled trial. The Journal of clinical psychiatry, 2011.
- 1445. Fava, M., et al., A post hoc analysis of the effect of nightly administration of eszopiclone and a selective serotonin reuptake inhibitor in patients with insomnia and anxious depression. The Journal of clinical psychiatry, 2011. **72**(4): p. 473-479.
- 1446. Fruensgaard, K., et al., *Amoxapine versus amitriptyline in endogenous depression: A DOUBLE-BLIND STUDY.* Acta Psychiatrica Scandinavica, 1979. **59**(5): p. 502-508.
- 1447. Versiani, M., et al., *Fluoxetine versus amitriptyline in the treatment of major depression with associated anxiety (anxious depression): a double-blind comparison.* International clinical psychopharmacology, 1999. **14**(6): p. 321-327.
- 1448. Kuhs, H., et al., *Amitriptyline in combination with repeated late sleep deprivation versus amitriptyline alone in major depression. A randomised study.* Journal of affective disorders, 1996. **37**(1): p. 31-41.
- 1449. Casper, R.C., et al., *The pattern of physical symptom changes in major depressive disorder following treatment with amitriptyline or imipramine.* Journal of affective disorders, 1994. **31**(3): p. 151-164.
- 1450. Leinonen, E., et al., *Efficacy and tolerability of mirtazapine versus citalopram: a double-blind, randomized study in patients with major depressive disorder. Nordic Antidepressant Study Group.* International clinical psychopharmacology, 1999. **14**(6): p. 329-337.
- 1451. Kasper, S., et al., *A comparative, randomised, double-blind study of trazodone prolonged-release and paroxetine in the treatment of patients with major depressive disorder.* Curr Med Res Opin, 2005. **21**(8): p. 1139-46.
- 1452. Zhang, L., et al., *Efficacy and safety of prolonged-release trazodone in major depressive disorder: a multicenter, randomized, double-blind, flexible-dose trial.* Pharmacology, 2014. **94**(5-6): p. 199-206.
- 1453. Sheehan, D.V., et al., *The efficacy and tolerability of once-daily controlled-release trazodone for depressed mood, anxiety, insomnia, and suicidality in major depressive disorder.* Psychopharmacol Bull, 2009. **42**(4): p. 5-22.
- 1454. Cunningham, L.A., et al., *A comparison of venlafaxine, trazodone, and placebo in major depression*. J Clin Psychopharmacol, 1994. **14**(2): p. 99-106.
- 1455. Beasley, C.M., Jr., et al., *Fluoxetine versus trazodone: efficacy and activating-sedating effects.* J Clin Psychiatry, 1991. **52**(7): p. 294-9.
- 1456. Debus, J.R., et al., *Fluoxetine versus trazodone in the treatment of outpatients with major depression*. J Clin Psychiatry, 1988. **49**(11): p. 422-6.