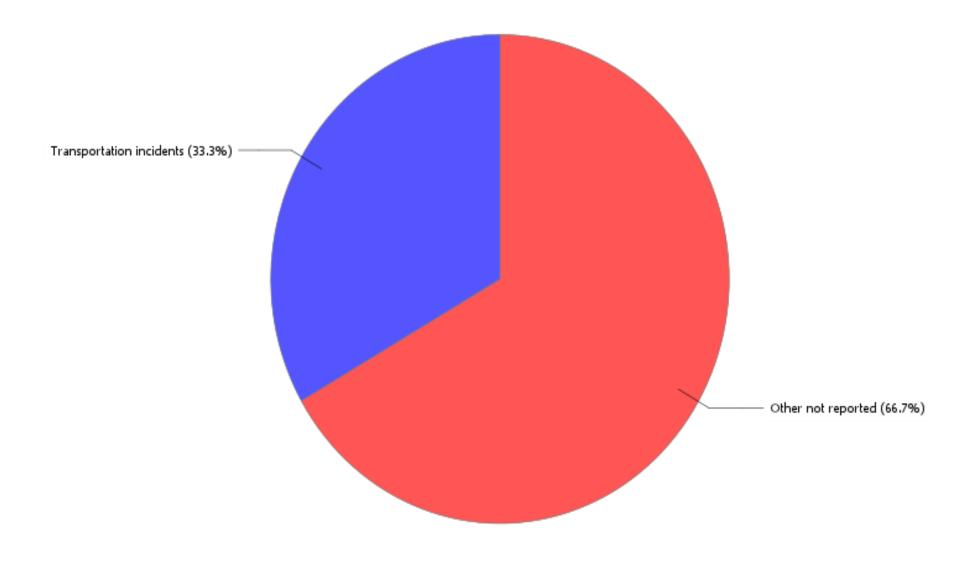
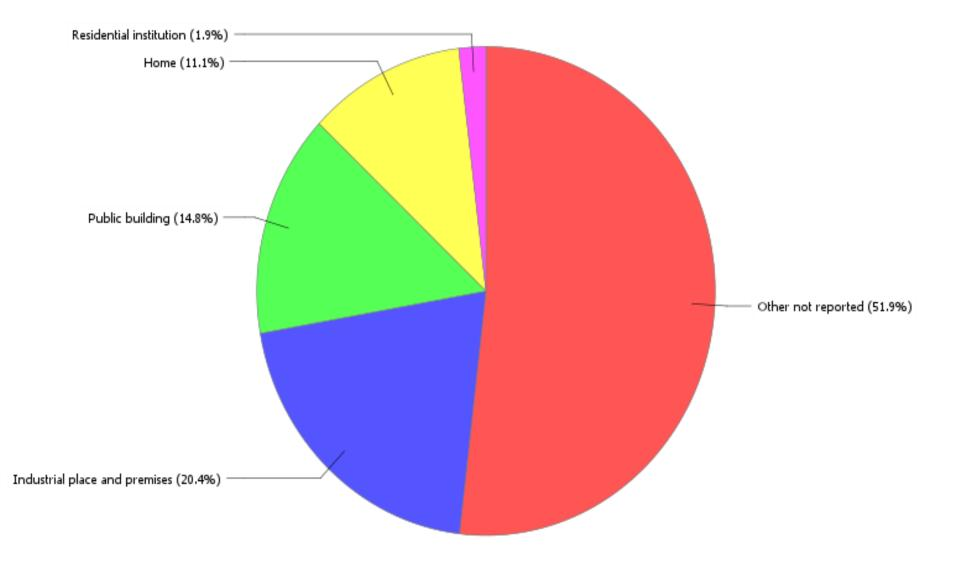
Characteristics	Value
Violence and other injuries by persons or animals	-
Fires and explosions	-
Falls, slips, trips	-
Exposure to harmful substances or environments	-
Contact with objects and equipment	-
Other not reported	36
Transportation incidents	18



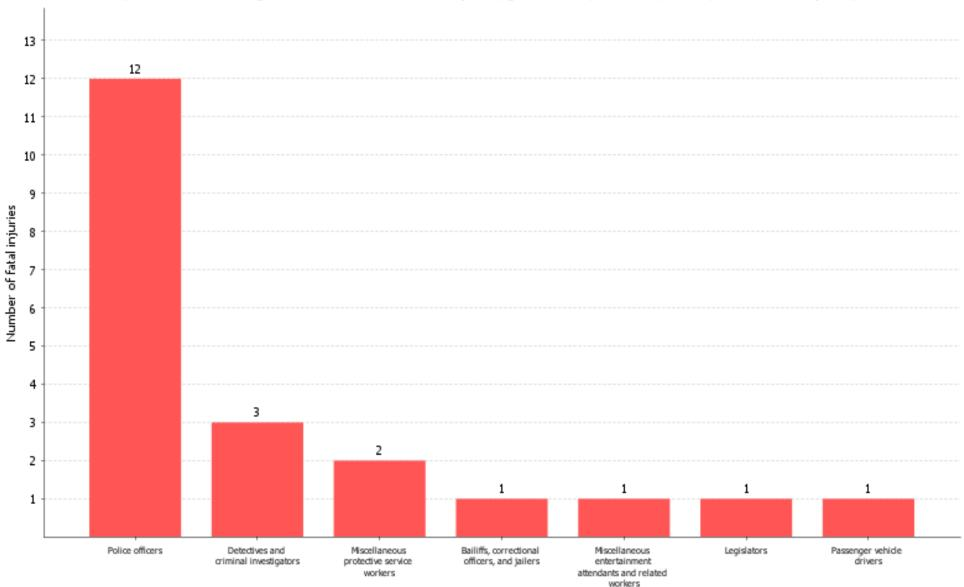
[SOURCE : U.S. Bureau of Labor Statistics, U.S. Department of Labor, 2022]

Characteristics	Value
Farm	-
Mine and quarry	-
Place for recreation and sport	-
Street and highway	-
Other not reported	28
Industrial place and premises	11
Public building	8
Home	6
Residential institution	1



[SOURCE : U.S. Bureau of Labor Statistics, U.S. Department of Labor, 2022]

Characteristics	Value
Police officers	12
Detectives and criminal investigators	3
Miscellaneous protective service workers	2
Bailiffs, correctional officers, and jailers	1
Miscellaneous entertainment attendants and related workers	1
Legislators	1
Passenger vehicle drivers	1

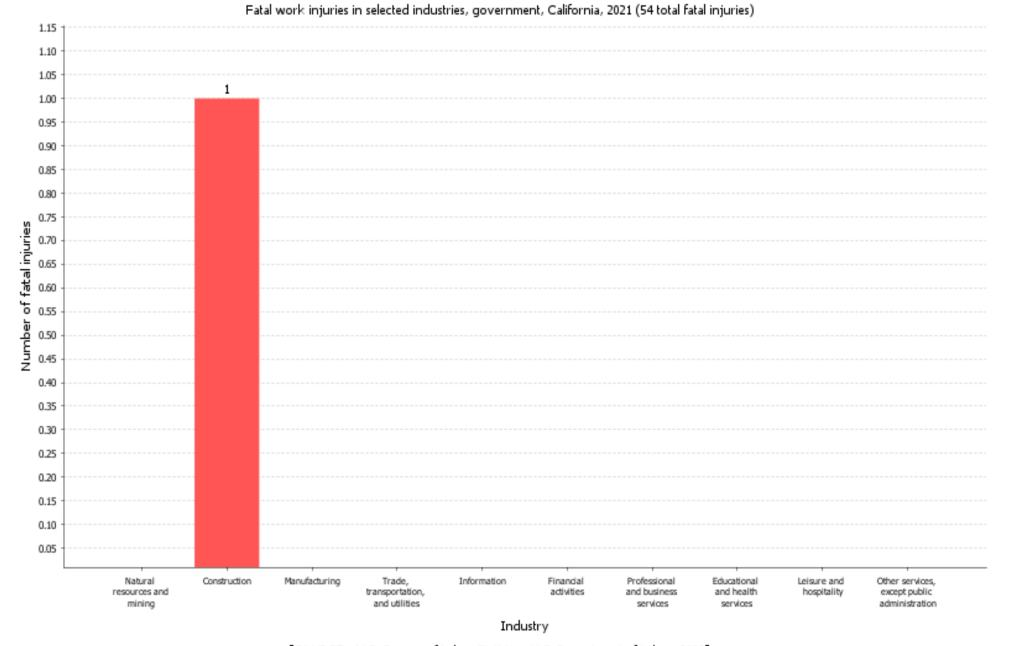


Occupations with the largest number of worker fatal injuries, government, California, 2021 (54 total fatal injuries)

Occupation

[SOURCE : U.S. Bureau of Labor Statistics, U.S. Department of Labor, 2022]

Characteristics	Value
Natural resources and mining	-
Construction	1
Manufacturing	-
Trade, transportation, and utilities	-
Information	-
Financial activities	-
Professional and business services	-
Educational and health services	-
Leisure and hospitality	-
Other services, except public administration	-



[SOURCE : U.S. Bureau of Labor Statistics, U.S. Department of Labor, 2022]