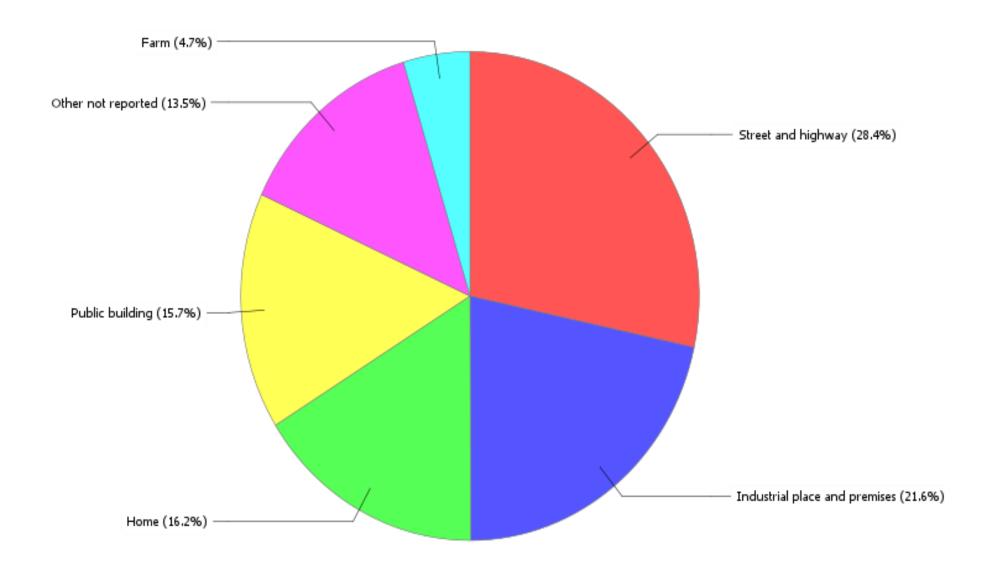


[SOURCE: U.S. Bureau of Labor Statistics, U.S. Department of Labor, 2022]

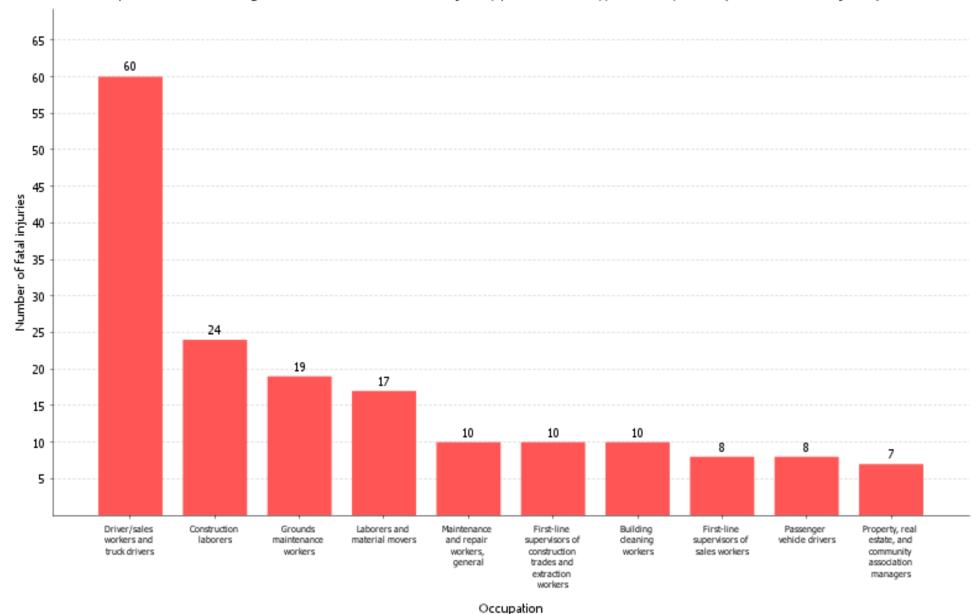
## Fatal work injuries by location, private industry, California, 2021 (408 total fatal injuries)

Characteristics	Value
Mine and quarry	-
Place for recreation and sport	-
Residential institution	-
Street and highway	116
Industrial place and premises	88
Home	66
Public building	64
Other not reported	55
Farm	19



[SOURCE: U.S. Bureau of Labor Statistics, U.S. Department of Labor, 2022]

Occupations with the largest number of worker fatal injuries, private industry, California, 2021 (408 total fatal injuries)

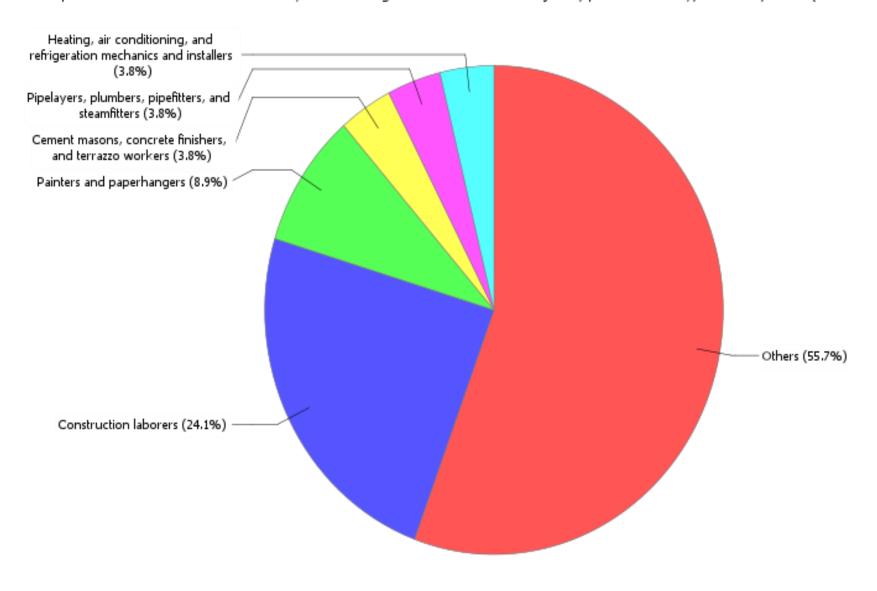


[SOURCE: U.S. Bureau of Labor Statistics, U.S. Department of Labor, 2022]

Occupations in the construction industry with the highest number of fatal injuries, private industry, California, 2021 (79 total fatal injuries)

Characteristics	Value
Others	44
Construction laborers	19
Painters and paperhangers	7
Cement masons, concrete finishers, and terrazzo workers	3
Pipelayers, plumbers, pipefitters, and steamfitters	3
Heating, air conditioning, and refrigeration mechanics and installers	3

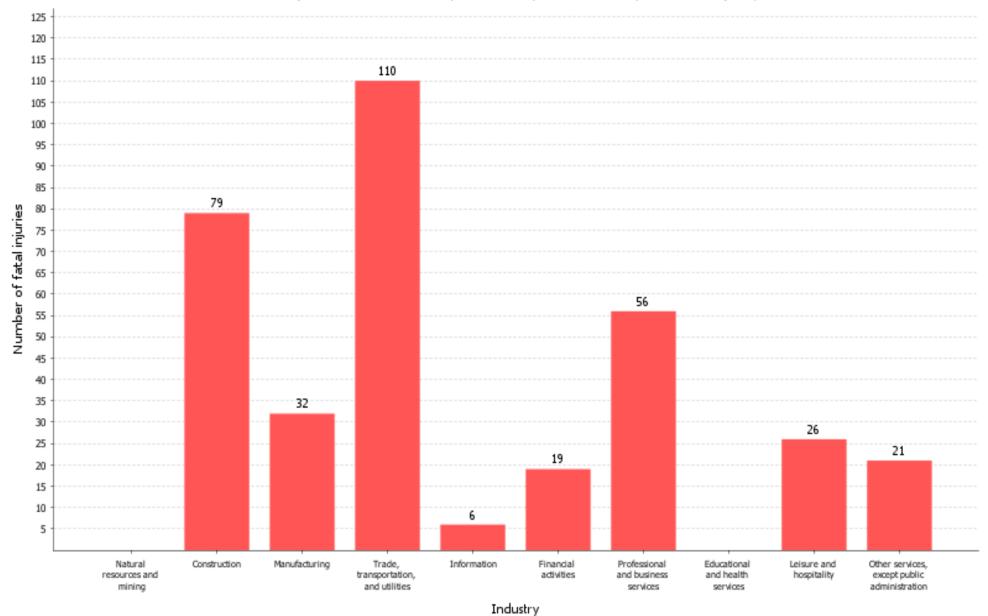
Occupations in the construction industry with the highest number of fatal injuries, private industry, California, 2021 (79 total fatal injuries)



[SOURCE: U.S. Bureau of Labor Statistics, U.S. Department of Labor, 2022]

## Fatal work injuries in selected industries, private industry, California, 2021 (408 total fatal injuries)

Characteristics	Value
Natural resources and mining	-
Construction	79
Manufacturing	32
Trade, transportation, and utilities	110
Information	6
Financial activities	19
Professional and business services	56
Educational and health services	-
Leisure and hospitality	26
Other services, except public administration	21



[SOURCE: U.S. Bureau of Labor Statistics, U.S. Department of Labor, 2022]