## Commission on Health and Safety and Workers' Compensation Public Meeting

Douglas L. Parker Chief of Cal/OSHA

## Cal/OSHA Updates - December 3, 2020

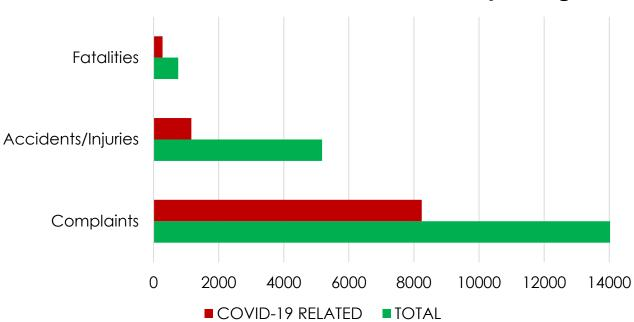




State of California Gavin Newsom Governor

# COVID-19 Complaints, Fatalities, and Illnesses February 1 – November 29, 2020

- 8,238 complaints received (of 13,783 total)
- 276 fatalities reported (of 704 total reported)\*
- 1,159 serious illnesses reported (of 4,678 serious injuries and illnesses reported)\*



**COVID-19 Related Reporting** 

\*Reported, not necessarily work-related



## Leading Industries to Date Complaints, Fatalities, and Illnesses February 1 – November 29, 2020

**Complaints** 

1,866

esses

Top three industries related to COVID-19:

Industry

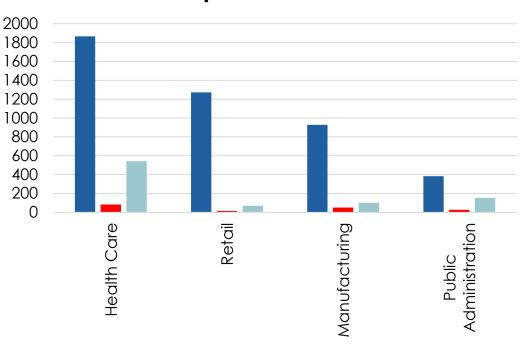
Health Care and Social Assistance

- Complaints
- Fatalities

Illnesses

1,272 Retail Trade 928 Manufacturing **Fatalities** Industry Health Care and Social Assistance 83 51 Manufacturina 27 Public Administration

Industry	Illness
Health Care and Social Assistance	543
Public Administration	152
Manufacturing	102







# COVID-19 Enforcement Activities February 1 – November 29, 2020

- 1,567 on-site inspections conducted (of 4,977)
  - 477 Complaint-based inspections (of 1,134)
  - 195 Fatality inspections (of 345)
  - 321 Illness inspections (of 1,579 accident and illness inspections)
  - 263 Referral-based inspections (of 726)
  - 311 Other inspections (of 1,214)
- 6,863 Complaints investigated by letter (of 10,533)



## Leading Industries To Date Inspections and Investigations February 1 – November 29, 2020

### Top three industries with COVID-19 related inspections and investigations:

- Complaints
- Fatalities
- Illnesses
- Letter Investigations

Industry	Complaint Inspections
Retail Trade	90
Health Care and Social Assistance	85
Manufacturing	55
Industry	Fatality Inspections

Industry	Fatality Inspections
Health Care and Social Assistance	74
Manufacturing	32
Public Administration	20

Industry	Illness Inspections
Health Care and Social Assistance	170
Manufacturing	35
Public Administration	34

Industry	Letter Investigations
Health Care and Social Assistance	1,623
Retail Trade	1,079
Manufacturing	746

### Public Administration Manufacturing Retail Health Care 500 1000 1500 2000

Fatality Inspection

Letter Investigation

Complaint Inspection

Illness Inspection

**Top Industries** 

California Department of Industrial Relation



Morbidity and Mortality Weekly Report September 27, 2019

Severe Silicosis in Engineered Stone Fabrication Workers — California, Colorado, Texas, and Washington, 2017–2019





Cases identified in CA, CO, WA, and TX through surveillance and case reports as published in Rose, Heinzerling, et al. *MMWR* 2019. <u>bit.ly/CDCVA31</u>

WWW.CDC.GOV

# Silica Inspections

# Massive sampling effort:

- 410 silica air samples
- 122 bulk samples
- 65 inspections in which sampling was conducted

Region	Type of	Inspections
	Inspection	Opened
	LIST	2
1	Health Referral	6
-	Complaint	2
	TOTAL	10
	LIST	12
	Health Referral	13
2	Complaint	1
	TOTAL	26
	LIST	14
	Health Referral	0
3	Complaint	4
	TOTAL	18
	LIST	33
4	Health Referral	1
4	Complaint	19
	TOTAL	53
All	TOTALS	107
Regions		



# The following bills affecting DOSH were chaptered this year's session:

- AB 685 (Reyes) COVID-19: imminent hazard to employees: exposure: notification: serious.
- AB 2043 (Rivas) Occupational safety and health: agricultural employers and employees: COVID-19 response.
- AB 2537 (Rodriguez) Personal protective equipment: health care employees.
- SB 275 (Pan) Health Care and Essential Workers: personal protective equipment.
- AB 2658 (Burke) Occupational safety and health: hazards.
- AB 2210 (Aguiar-Curry) Contractors: violations: disciplinary actions.



# **Cal/OSHA Communications and Outreach**

Cal/OSHA Communications has deployed the <u>Cal/OSHA Training Academy</u> to provide employers and workers with COVID-19 infection prevention courses and resources, as well as the deployment of a redesigned, more user friendly <u>Cal/OSHA COVID-19</u> <u>Guidance and Resources</u> website.

To date, there have been 1,316 registered workers, of which 1,120 have taken the COVID-19 Training for California Workers course, and 1,113 registered employers, of which 891 have taken the COVID-19 Training for California Employers course.

There are 36 different resources available to employers and workers through this site.

Spanish sites for the redesigned website and the Cal/OSHA Training Academy will be deployed once translation is complete.



#### Cal/OSHA COVID-19 Guidance and Resources

Workplace safety and health regulations in California require employers to take steps to protect workers exposed to infectious diseases like the Novel Coronavirus (COVID-19), which is widespread in the community. Cal/OSHA has posted the following resources to help employers comply with these requirements and to provide workers information on how to protect themselves and prevent the spread of the disease.

Cal/OSHA recommends the guidance, educational materials, model programs and plans, and other resources that are provided below, be reviewed with an employer's existing procedures to ensure that workers are protected.





Cal/OSHA Training Academy

COVID-19 infection prevention online training courses for employers and workers through the Cal/OSHA Training Academy

# Created industry specific LISTSERV email lists that targeted over 432,000 employers based on industry

and provided them guidance and helpful information.

Additionally, provided over 385,000 employers with the announcement of the Cal/OSHA Training Academy for employers and workers to utilize with COVID-19 infection prevention courses.

Recently developed and deployed the Cal/OSHA Model COVID-19 Prevention Program.



#### Industry Sector and number of businesses that were contacted:

- Agriculture 4,157
- Automobile Dealerships and Rentals 9,135
- Construction 14,098
- Delivery, Mail, Message Couriers 321
- Food Packing 2,143
- Grocery 71, 566
- Gyms and Fitness 865
- Hair Salons & Barbershops/Personal Care 1,664
- Health Care Facilities 339
- Hotels and Lodging 334
- Limited Services 21,997
- Logistics and Warehousing 2,391
- Manufacturing 2,985
- Places of Worship 1,309
- Public Transit and Intercity Passenger Rail 455
- Restaurants 48,483
- Retail 250,567
- Skilled Nursing Facilities 2,366

#### **Cal/OSHA Consultation Services Activities** From February 1 through November 30, 2020, Consultation Services Branch provided COVID-19 outreach and education to several thousand employers throughout the state.

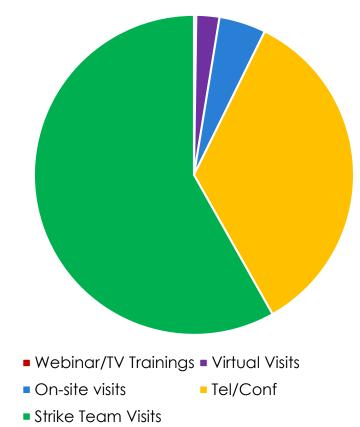
Consultation staff performed:

- 628 on-site COVID-19 visits (out of 963 total visits)
- 309 virtual visits
- 4,578 COVID-19 related phone calls
- 31 webinar and television trainings
  - 6,089 attendees
- 7,714 Daily COVID-19 outreach from July 3<sup>rd</sup> on

Partnership Programs:

- Golden Gates: 58
- VPP: 4 NEW & 11 RENEWALS
- VPP-C: 7 NEW & 0 RENEWALS

#### **Consultation Visits and Outreach**







Protecting and improving the health and safety of working men and women in California



Evaluating exposures to noise hazards



Inspecting unusual places



Advising employers on safety compliance

# Thank you!





Advising employers on health compliance



Evaluating exposures to toxic substances



Investigating accidents



Prohibiting unsafe equipment usage