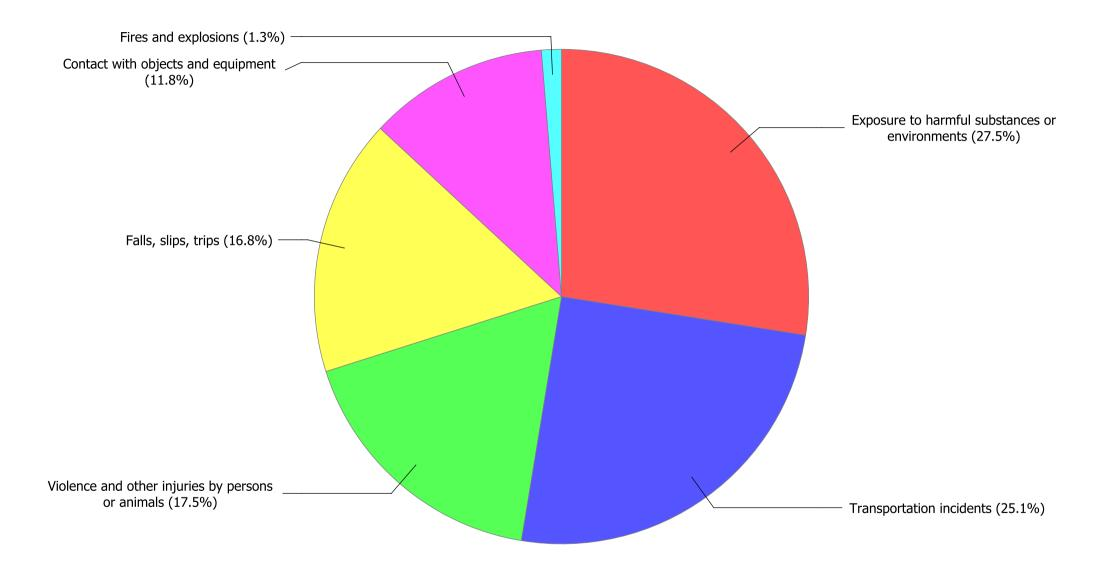
Workplace fatal injuries by event or exposure, private industry, California, 2022 (458 total fatal injuries)

	1
Characteristics	Value
Exposure to harmful substances or environments	126
Transportation incidents	115
Violence and other injuries by persons or animals	80
Falls, slips, trips	77
Contact with objects and equipment	54
Fires and explosions	6
Other not reported	0

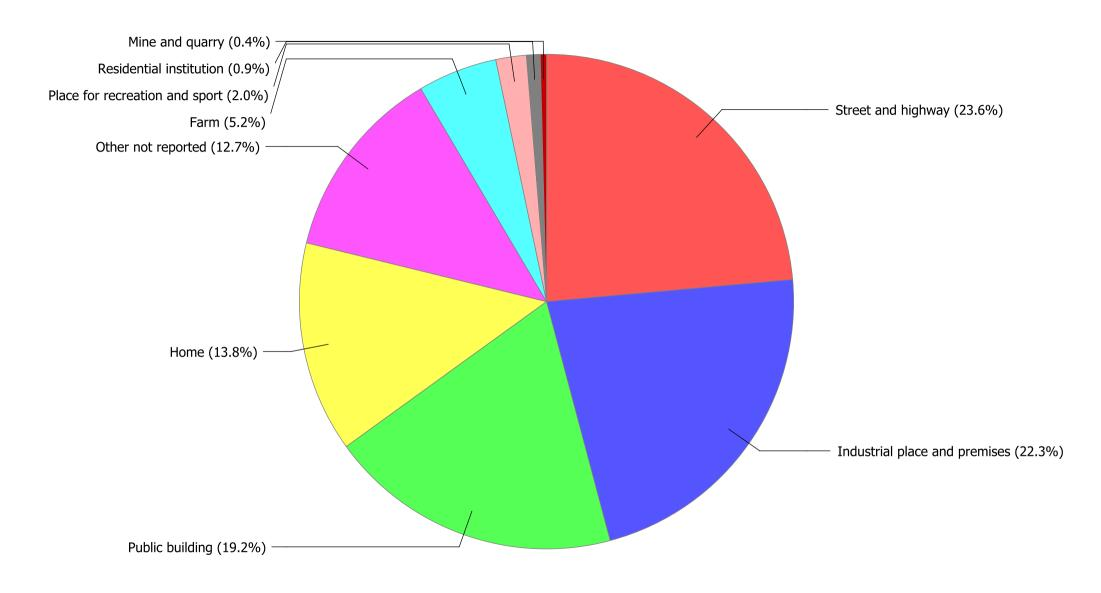


[SOURCE: U.S. Bureau of Labor Statistics, U.S. Department of Labor, 2023]

Fatal work injuries by location, private industry, California, 2022 (458 total fatal injuries)

Characteristics	Value
Street and highway	108
Industrial place and premises	102
Public building	88
Home	63
Other not reported	58
Farm	24
Place for recreation and sport	9
Residential institution	4
Mine and quarry	2

Fatal work injuries by location, private industry, California, 2022 (458 total fatal injuries)



[SOURCE: U.S. Bureau of Labor Statistics, U.S. Department of Labor, 2023]

Occupations with the largest number of worker fatal injuries, private industry, California, 2022 (458 total fatal injuries)

Characteristics	Value
Miscellaneous agricultural workers	33
Laborers and material movers	31
Construction laborers	25
Grounds maintenance workers	25
First-line supervisors of construction trades and extraction workers	15
Cashiers	11
Maintenance and repair workers, general	9
Automotive technicians and repairers	9
Carpenters	7
Roofers	7

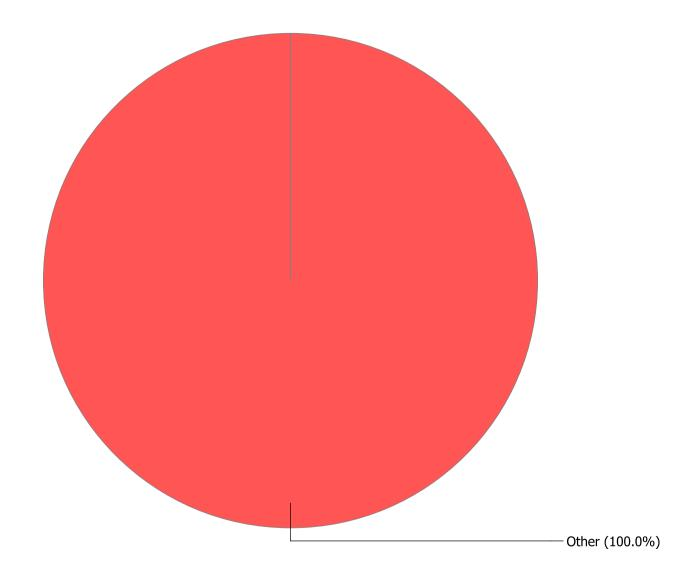
Occupations with the largest number of worker fatal injuries, private industry, California, 2022 (458 total fatal injuries) 37.5 35.0 33 32.5 31 30.0 27.5 25 25 25.0 Number of fatal injuries 22.5 20.0 17.5 15 15.0 12.5 11 10.0 7.5 5.0 2.5 Miscellaneous Laborers and Construction Grounds First-line Cashiers Maintenance Automotive Carpenters Roofers agricultural material movers laborers supervisors of and repair technicians and maintenance workers workers construction workers, general repairers trades and extraction workers

[SOURCE: U.S. Bureau of Labor Statistics, U.S. Department of Labor, 2023]

Occupation

Fatal occupational injuries in the mining industry, private industry, California, 2022 (3 total fatal injuries)

Characteristics	Value
Oil and gas extraction	-
Coal mining	-
Metal ore mining	-
Nonmetallic mineral mining and quarrying	-
Drilling oil and gas wells	-
Support activities for oil and gas operations	-
Other	3

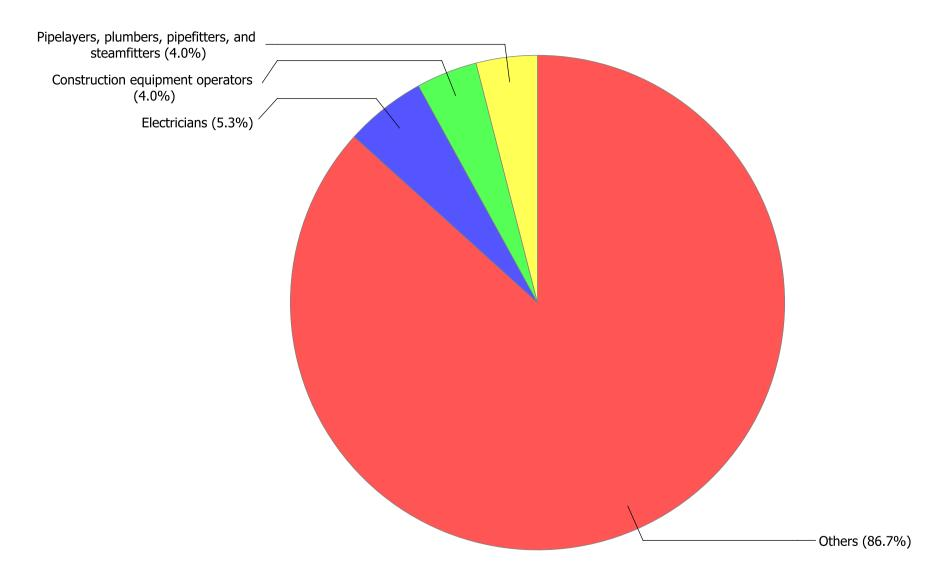


[SOURCE : U.S. Bureau of Labor Statistics, U.S. Department of Labor, 2023]

Occupations in the construction industry with the highest number of fatal injuries, private industry, California, 2022 (75 total fatal injuries)

Characteristics	Value
Others	65
Electricians	4
Construction equipment operators	3
Pipelayers, plumbers, pipefitters, and steamfitters	3

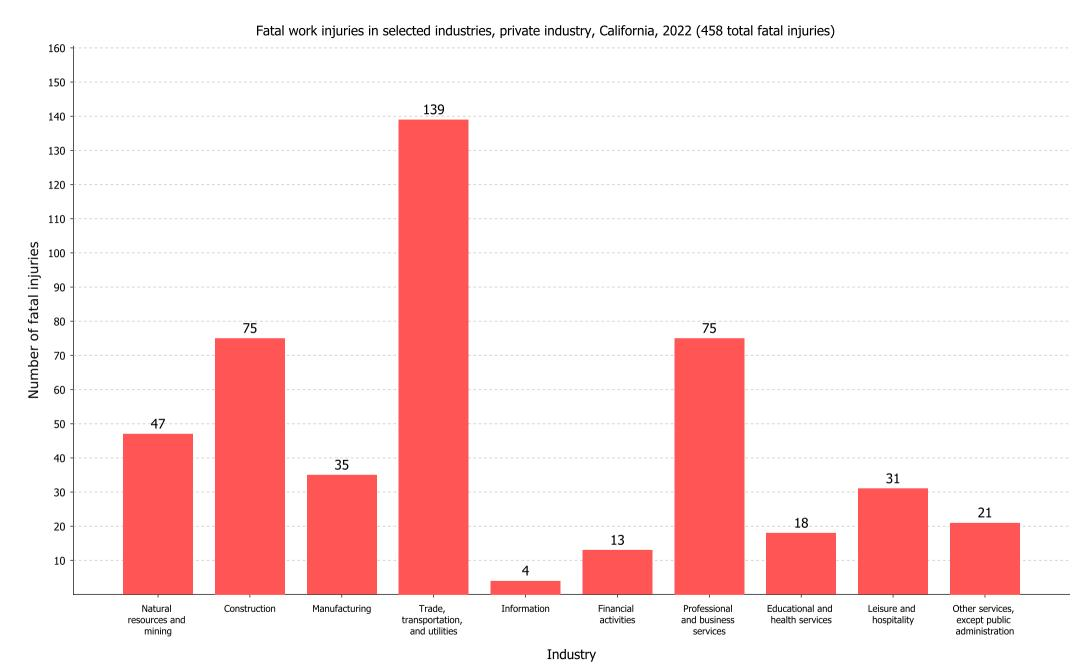
Occupations in the construction industry with the highest number of fatal injuries, private industry, California, 2022 (75 total fatal injuries)



[SOURCE: U.S. Bureau of Labor Statistics, U.S. Department of Labor, 2023]

Fatal work injuries in selected industries, private industry, California, 2022 (458 total fatal injuries)

Characteristics	Value
Natural resources and mining	47
Construction	75
Manufacturing	35
Trade, transportation, and utilities	139
Information	4
Financial activities	13
Professional and business services	75
Educational and health services	18
Leisure and hospitality	31
Other services, except public administration	21



[SOURCE: U.S. Bureau of Labor Statistics, U.S. Department of Labor, 2023]