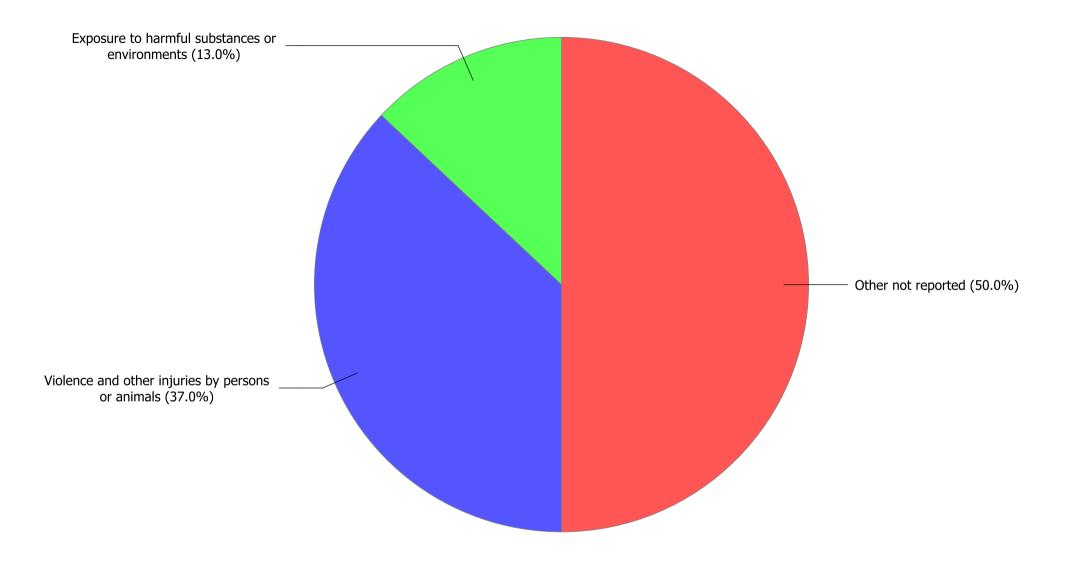
Workplace fatal injuries by event or exposure, government, California, 2022 (46 total fatal injuries)

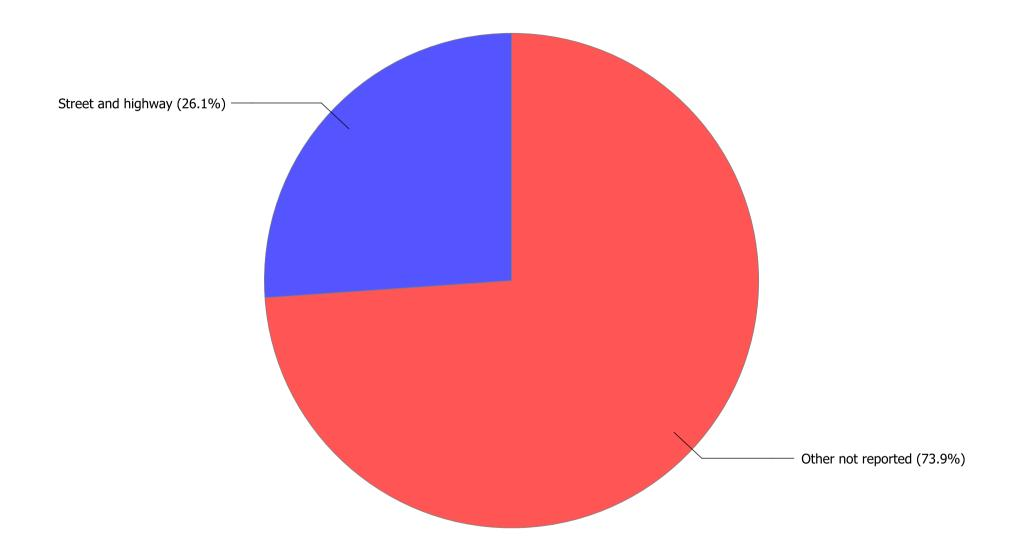
Characteristics	Value
Transportation incidents	-
Fires and explosions	-
Falls, slips, trips	-
Contact with objects and equipment	-
Other not reported	23
Violence and other injuries by persons or animals	17
Exposure to harmful substances or environments	6



[SOURCE: U.S. Bureau of Labor Statistics, U.S. Department of Labor, 2023]

Fatal work injuries by location, government, California, 2022 (46 total fatal injuries)

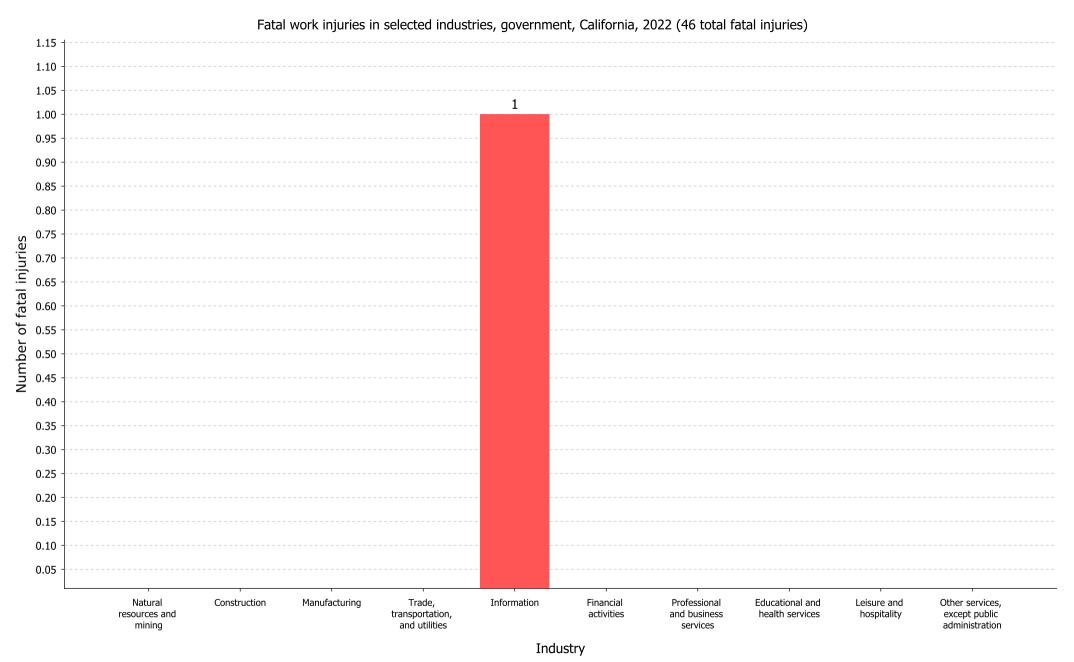
Characteristics	Value
Home	-
Farm	-
Mine and quarry	-
Industrial place and premises	-
Place for recreation and sport	-
Public building	-
Residential institution	-
Other not reported	34
Street and highway	12



[SOURCE : U.S. Bureau of Labor Statistics, U.S. Department of Labor, 2023]

Fatal work injuries in selected industries, government, California, 2022 (46 total fatal injuries)

Characteristics	Value
Natural resources and mining	-
Construction	-
Manufacturing	-
Trade, transportation, and utilities	-
Information	1
Financial activities	-
Professional and business services	-
Educational and health services	-
Leisure and hospitality	-
Other services, except public administration	-



[SOURCE: U.S. Bureau of Labor Statistics, U.S. Department of Labor, 2023]