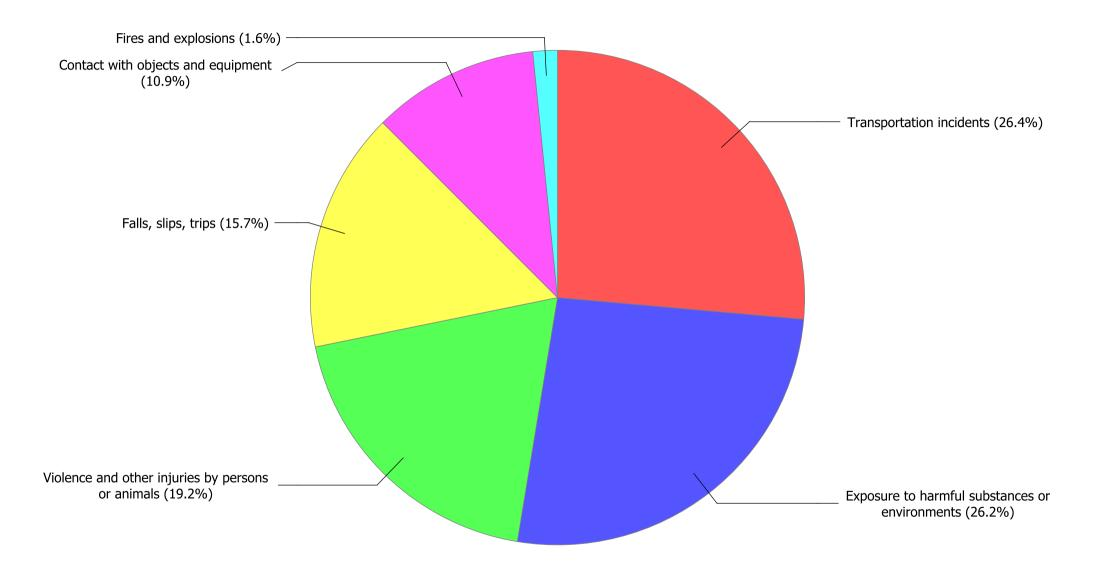
Workplace fatal injuries by event or exposure, all ownerships, California, 2022 (504 total fatal injuries)

Characteristics	Value
Transportation incidents	133
Exposure to harmful substances or environments	132
Violence and other injuries by persons or animals	97
Falls, slips, trips	79
Contact with objects and equipment	55
Fires and explosions	8
Other not reported	0

## Workplace fatal injuries by event or exposure, all ownerships, California, 2022 (504 total fatal injuries)

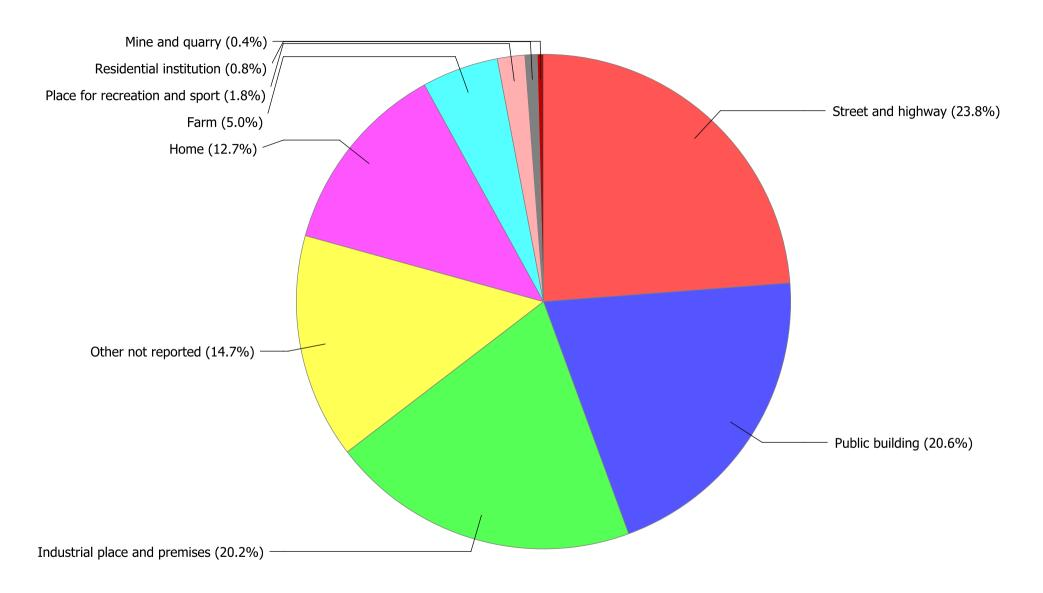


[SOURCE: U.S. Bureau of Labor Statistics, U.S. Department of Labor, 2023]

Fatal work injuries by location, all ownerships, California, 2022 (504 total fatal injuries)

Characteristics	Value
Street and highway	120
Public building	104
Industrial place and premises	102
Other not reported	74
Home	64
Farm	25
Place for recreation and sport	9
Residential institution	4
Mine and quarry	2

## Fatal work injuries by location, all ownerships, California, 2022 (504 total fatal injuries)

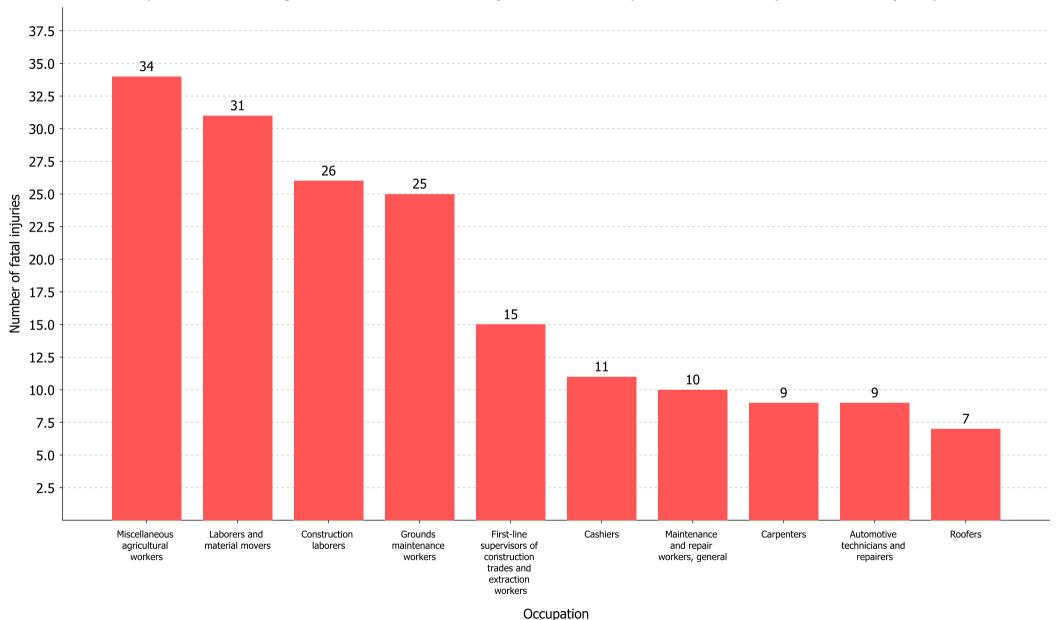


[SOURCE: U.S. Bureau of Labor Statistics, U.S. Department of Labor, 2023]

Occupations with the largest number of worker fatal injuries, all ownerships, California, 2022 (504 total fatal injuries)

Characteristics	Value
Miscellaneous agricultural workers	34
Laborers and material movers	31
Construction laborers	26
Grounds maintenance workers	25
First-line supervisors of construction trades and extraction workers	15
Cashiers	11
Maintenance and repair workers, general	10
Carpenters	9
Automotive technicians and repairers	9
Roofers	7

## Occupations with the largest number of worker fatal injuries, all ownerships, California, 2022 (504 total fatal injuries)

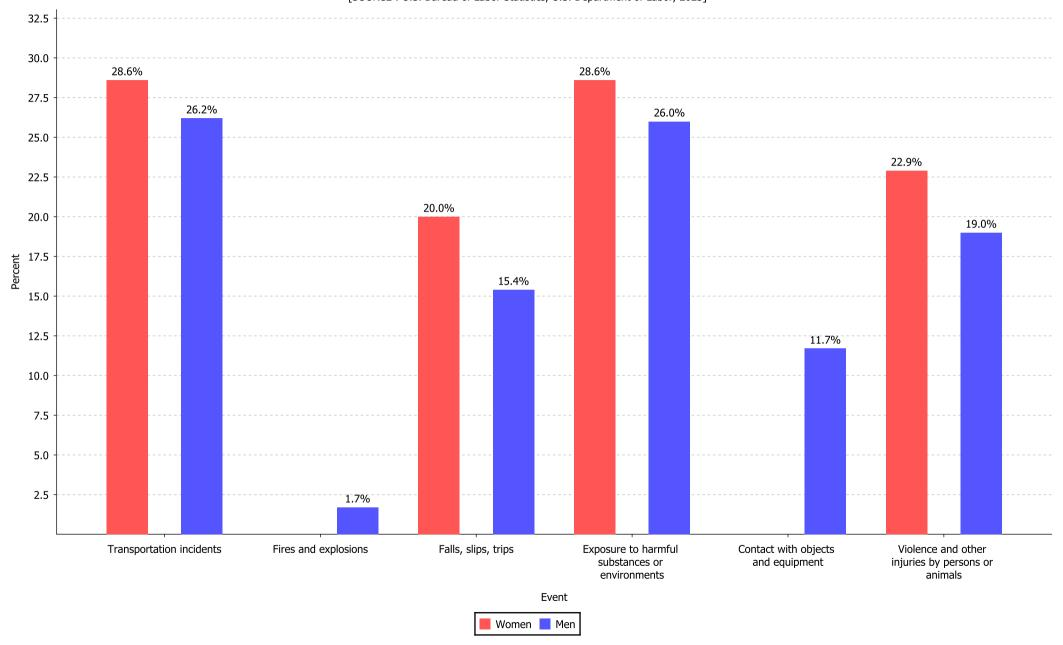


[SOURCE: U.S. Bureau of Labor Statistics, U.S. Department of Labor, 2023]

Fatal work injuries varied between men and women, all ownerships, California, 2022 (469 men, 35 women)

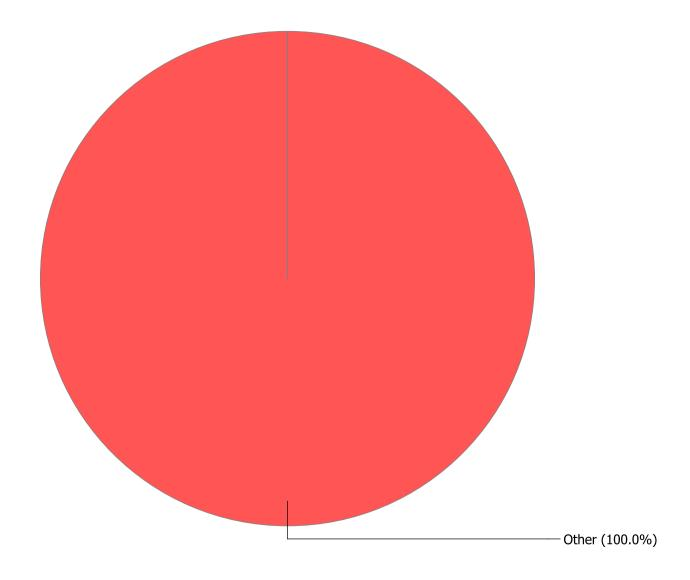
Characteristics	Men	Women
Transportation incidents	123	10
Fires and explosions	8	-
Falls, slips, trips	72	7
Exposure to harmful substances or environments	122	10
Contact with objects and equipment	55	-
Violence and other injuries by persons or animals	89	8

## Fatal work injuries varied between men and women, all ownerships, California, 2022 (469 men, 35 women) [SOURCE: U.S. Bureau of Labor Statistics, U.S. Department of Labor, 2023]



Fatal occupational injuries in the mining industry, all ownerships, California, 2022 (3 total fatal injuries)

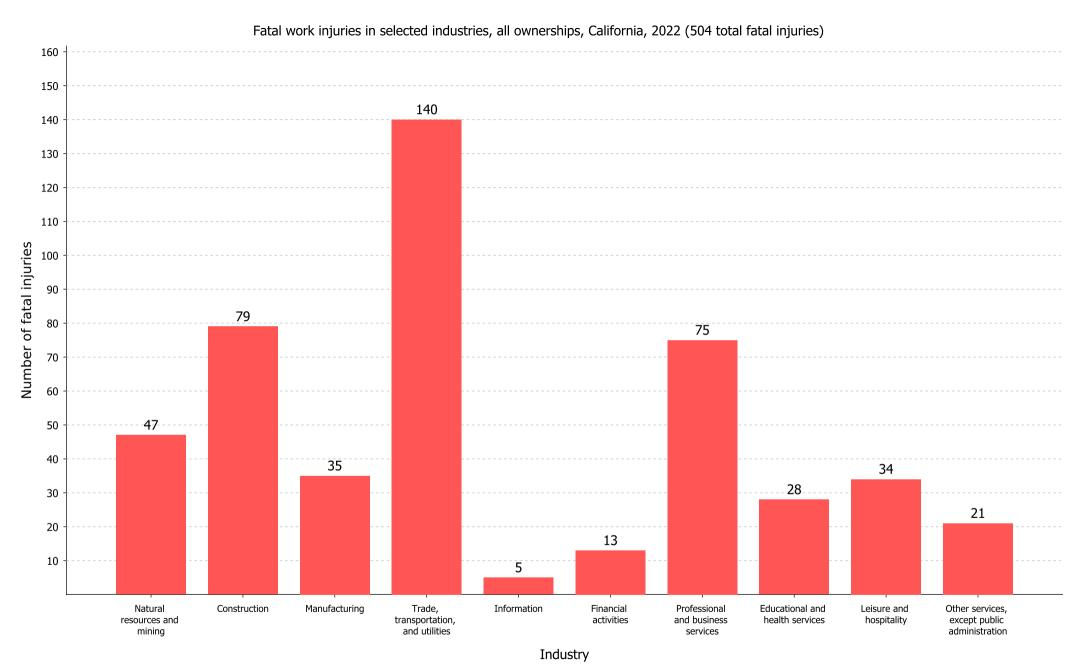
Characteristics	Value
Oil and gas extraction	-
Coal mining	-
Metal ore mining	-
Nonmetallic mineral mining and quarrying	-
Drilling oil and gas wells	-
Support activities for oil and gas operations	-
Other	3



[SOURCE : U.S. Bureau of Labor Statistics, U.S. Department of Labor, 2023]

Fatal work injuries in selected industries, all ownerships, California, 2022 (504 total fatal injuries)

Characteristics	Value
Natural resources and mining	47
Construction	79
Manufacturing	35
Trade, transportation, and utilities	140
Information	5
Financial activities	13
Professional and business services	75
Educational and health services	28
Leisure and hospitality	34
Other services, except public administration	21



[SOURCE: U.S. Bureau of Labor Statistics, U.S. Department of Labor, 2023]