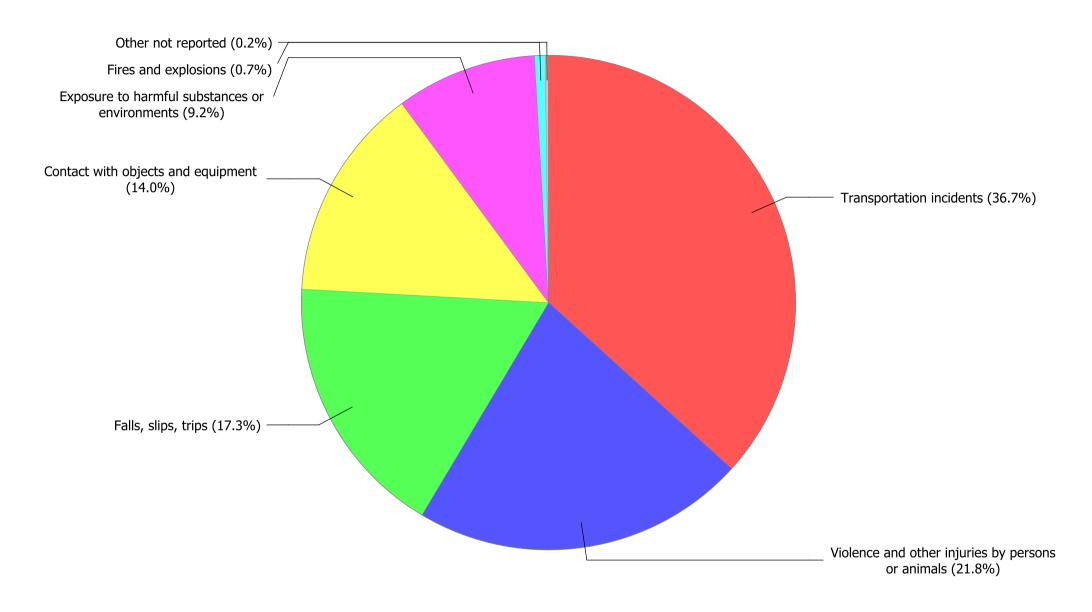
Workplace fatal injuries by event or exposure, all ownerships, California, 2018 (422 total fatal injuries)

Characteristics	Value
Transportation incidents	155
Violence and other injuries by persons or animals	92
Falls, slips, trips	73
Contact with objects and equipment	59
Exposure to harmful substances or environments	39
Fires and explosions	3
Other not reported	1

Workplace fatal injuries by event or exposure, all ownerships, California, 2018 (422 total fatal injuries)

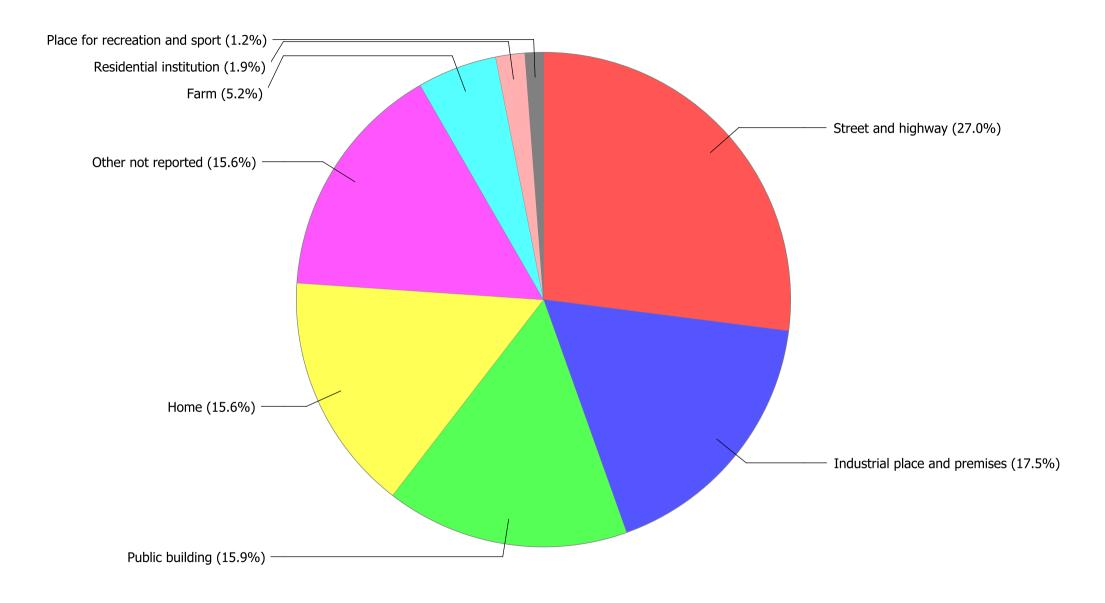


[SOURCE: U.S. Bureau of Labor Statistics, U.S. Department of Labor, 2019]

Fatal work injuries by location, all ownerships, California, 2018 (422 total fatal injuries)

Characteristics	Value
Mine and quarry	-
Street and highway	114
Industrial place and premises	74
Public building	67
Home	66
Other not reported	66
Farm	22
Residential institution	8
Place for recreation and sport	5

Fatal work injuries by location, all ownerships, California, 2018 (422 total fatal injuries)

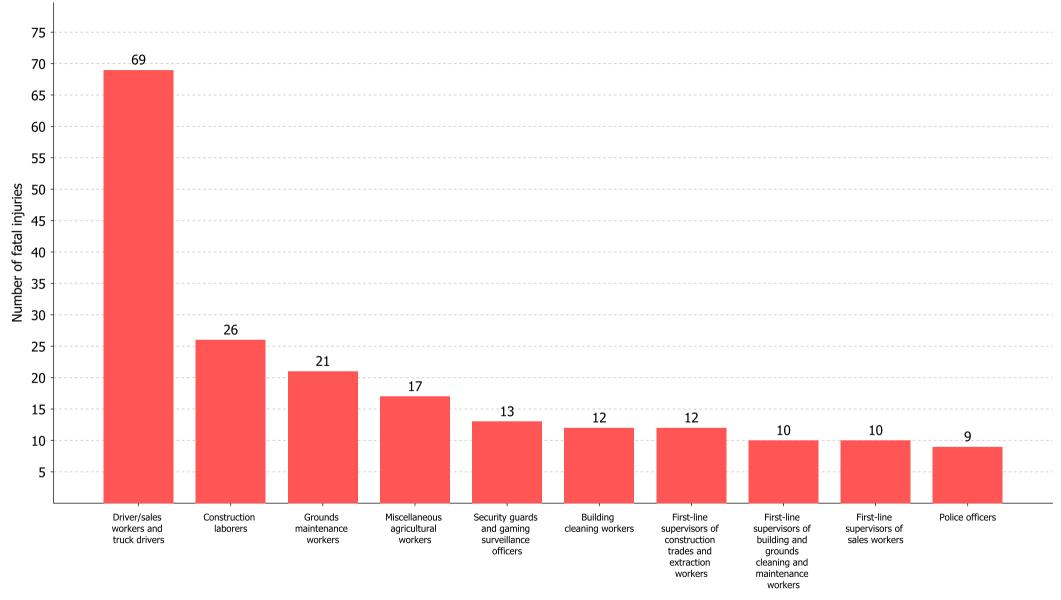


[SOURCE: U.S. Bureau of Labor Statistics, U.S. Department of Labor, 2019]

Occupations with the largest number of worker fatal injuries, all ownerships, California, 2018 (422 total fatal injuries)

Characteristics	Value
Driver/sales workers and truck drivers	69
Construction laborers	26
Grounds maintenance workers	21
Miscellaneous agricultural workers	17
Security guards and gaming surveillance officers	13
Building cleaning workers	12
First-line supervisors of construction trades and extraction workers	12
First-line supervisors of building and grounds cleaning and maintenance workers	10
First-line supervisors of sales workers	10
Police officers	9

Occupations with the largest number of worker fatal injuries, all ownerships, California, 2018 (422 total fatal injuries)



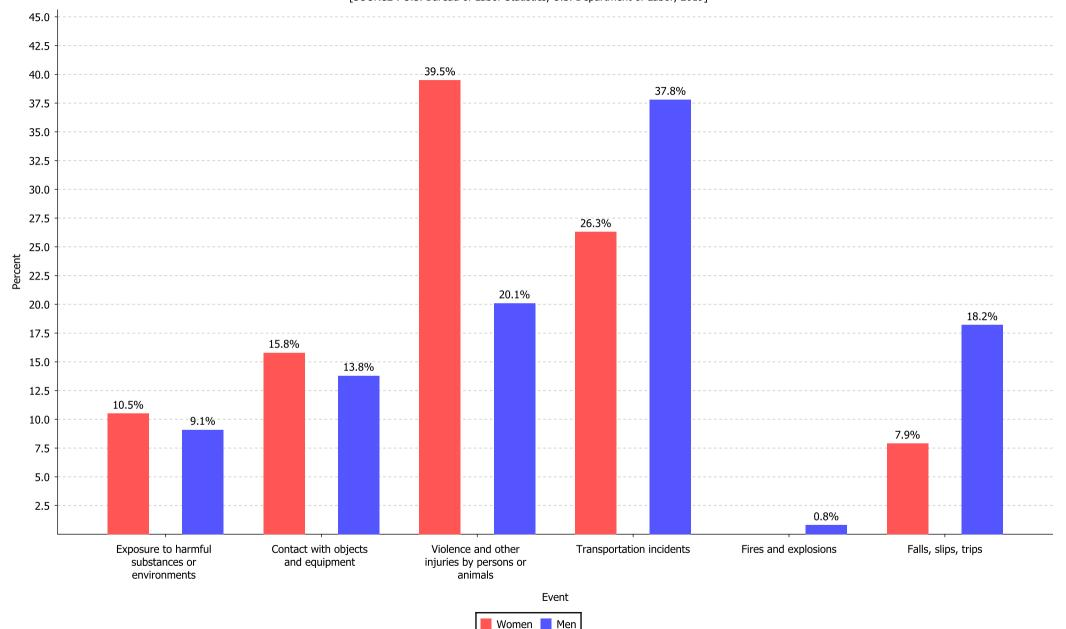
Occupation

[SOURCE: U.S. Bureau of Labor Statistics, U.S. Department of Labor, 2019]

Fatal work injuries varied between men and women, all ownerships, California, 2018 (384 men, 38 women)

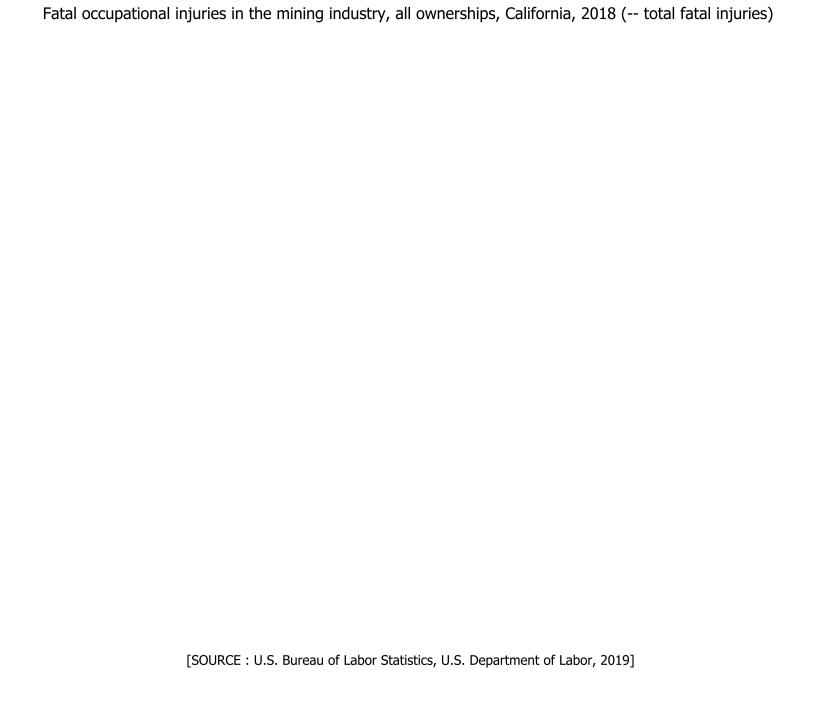
Characteristics	Men	Women
Exposure to harmful substances or environments	35	4
Contact with objects and equipment	53	6
Violence and other injuries by persons or animals	77	15
Transportation incidents	145	10
Fires and explosions	3	-
Falls, slips, trips	70	3

Fatal work injuries varied between men and women, all ownerships, California, 2018 (384 men, 38 women) [SOURCE: U.S. Bureau of Labor Statistics, U.S. Department of Labor, 2019]



Fatal occupational injuries in the mining industry, all ownerships, California, 2018 (-- total fatal injuries)

Characteristics	Value
Oil and gas extraction	-
Coal mining	-
Metal ore mining	-
Nonmetallic mineral mining and quarrying	-
Drilling oil and gas wells	-
Support activities for oil and gas operations	-
Other	-



Fatal work injuries in selected industries, all ownerships, California, 2018 (422 total fatal injuries)

Characteristics	Value
Natural resources and mining	36
Construction	74
Manufacturing	20
Trade, transportation, and utilities	107
Information	4
Financial activities	12
Professional and business services	72
Educational and health services	18
Leisure and hospitality	24
Other services, except public administration	14

[SOURCE: U.S. Bureau of Labor Statistics, U.S. Department of Labor, 2019]

Industry

and utilities

activities

and business

services

health services

hospitality

except public

administration

resources and

mining