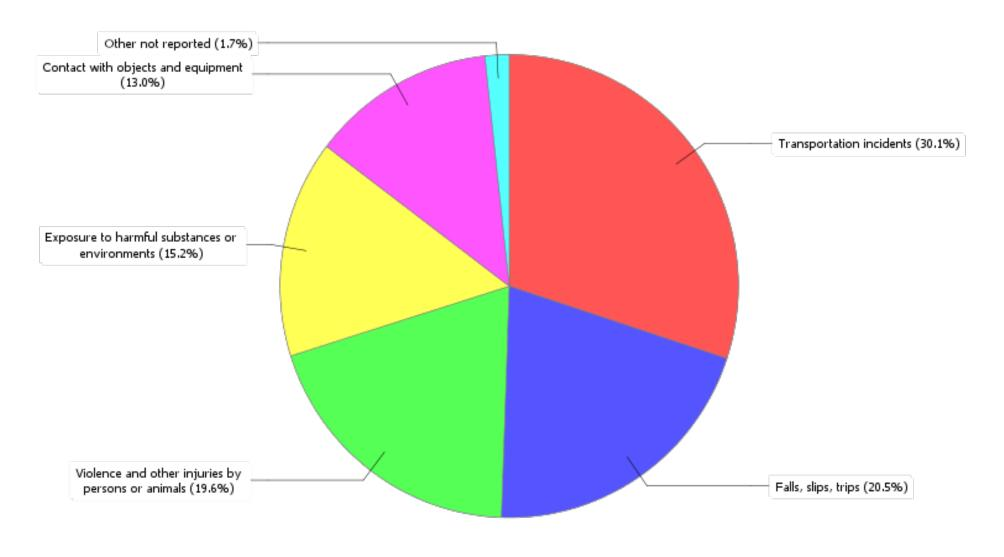
## Workplace fatal injuries by event or exposure, private industry, California, 2019 (409 total fatal injuries)

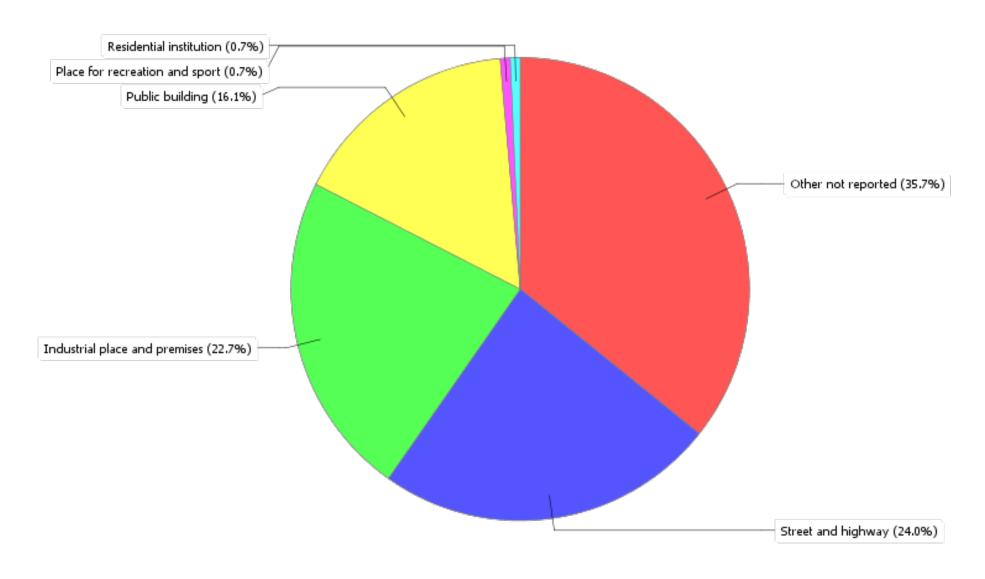
Characteristics	Value
Fires and explosions	-
Transportation incidents	123
Falls, slips, trips	84
Violence and other injuries by persons or animals	80
Exposure to harmful substances or environments	62
Contact with objects and equipment	53
Other not reported	7



[SOURCE: U.S. Bureau of Labor Statistics, U.S. Department of Labor, 2020]

## Fatal work injuries by location, private industry, California, 2019 (409 total fatal injuries)

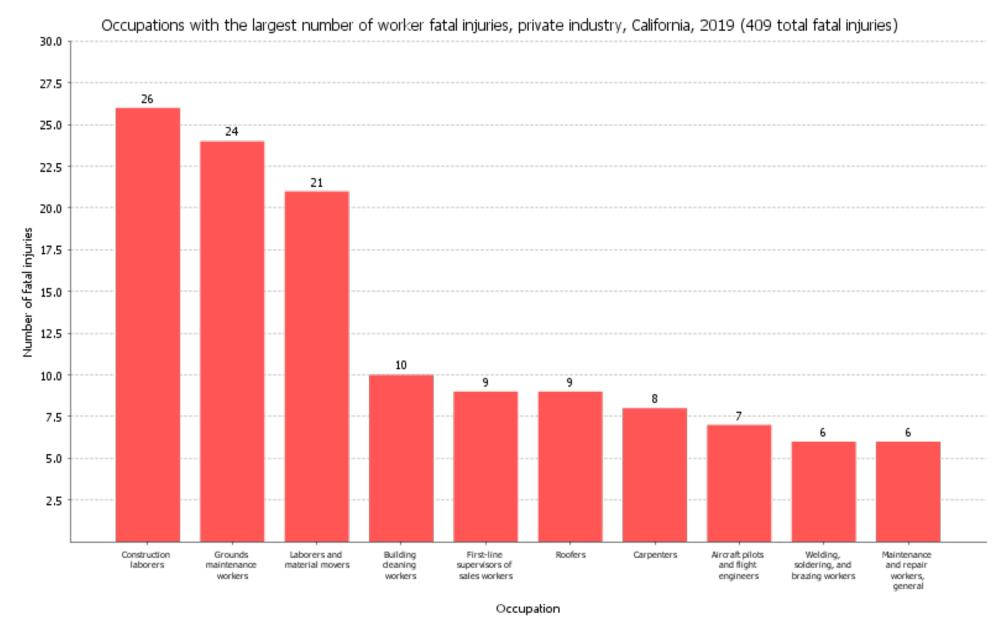
Characteristics	Value
Home	-
Farm	-
Mine and quarry	-
Other not reported	146
Street and highway	98
Industrial place and premises	93
Public building	66
Place for recreation and sport	3
Residential institution	3



[SOURCE: U.S. Bureau of Labor Statistics, U.S. Department of Labor, 2020]

## Occupations with the largest number of worker fatal injuries, private industry, California, 2019 (409 total fatal injuries)

Characteristics	Value
Construction laborers	26
Grounds maintenance workers	24
Laborers and material movers	21
Building cleaning workers	10
First-line supervisors of sales workers	9
Roofers	9
Carpenters	8
Aircraft pilots and flight engineers	7
Welding, soldering, and brazing workers	6
Maintenance and repair workers, general	6

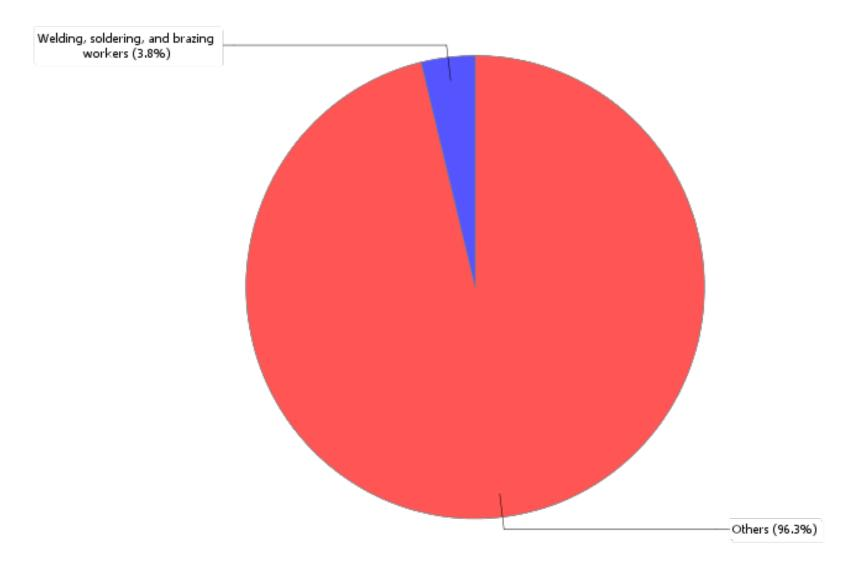


[SOURCE: U.S. Bureau of Labor Statistics, U.S. Department of Labor, 2020]

Occupations in the construction industry with the highest number of fatal injuries, private industry, California, 2019 (80 total fatal injuries)

Characteristics	Value
Others	77
Welding, soldering, and brazing workers	3

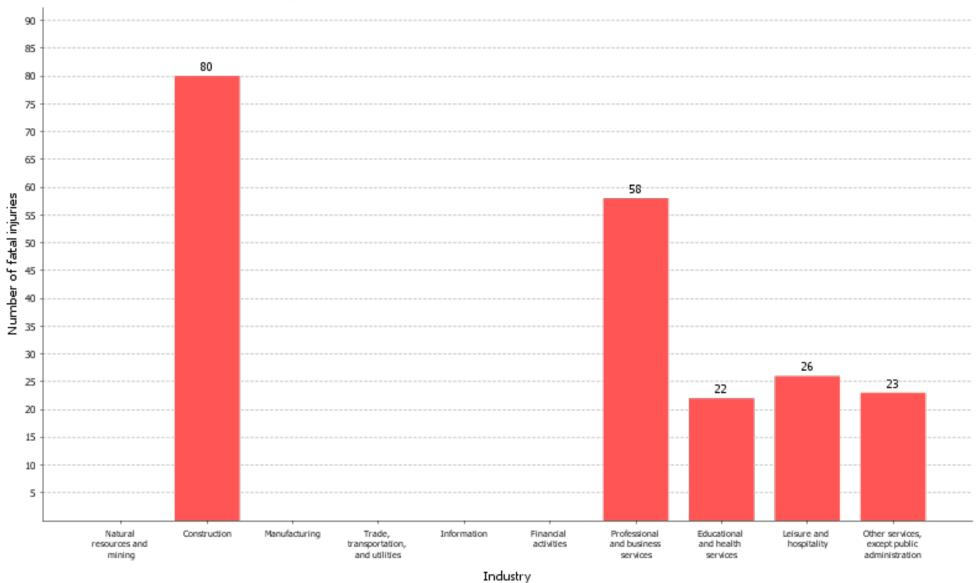
Occupations in the construction industry with the highest number of fatal injuries, private industry, California, 2019 (80 total fatal injuries)



[SOURCE: U.S. Bureau of Labor Statistics, U.S. Department of Labor, 2020]

## Fatal work injuries in selected industries, private industry, California, 2019 (409 total fatal injuries)

Characteristics	Value
Natural resources and mining	-
Construction	80
Manufacturing	-
Trade, transportation, and utilities	-
Information	-
Financial activities	-
Professional and business services	58
Educational and health services	22
Leisure and hospitality	26
Other services, except public administration	23



[SOURCE: U.S. Bureau of Labor Statistics, U.S. Department of Labor, 2020]